Silence to Solidarity: How Communication About a Minority Affects Discrimination

Duncan Webb*

November 4, 2024

Download latest version

Abstract

Individual-level discrimination is often considered difficult to change, resulting from deep-seated prejudice or rigid beliefs. But sometimes we see rapid shifts in discriminatory preferences at the group level, suggesting that social interactions and communication may underly these shifts. I examine how discrimination is affected by two types of communication about a minority: (i) horizontal communication between majority-group members, and (ii) top-down communication from agents of authority (e.g., the legal system). I run a field experiment in urban India (N=3,397) that measures discrimination against a marginalized community of transgender people. Non-transgender participants are highly discriminatory: in a control condition, they sacrifice 1.9x their daily food expenditure to avoid hiring a transgender worker to deliver groceries to their home. But horizontal communication between non-transgender participants sharply reduces discrimination: if involved in a group discussion with two of their neighbors, they no longer discriminate on average, even in private post-discussion choices. The effect is 1.7x larger than the effect of top-down communication that informs participants about the legal rights of transgender people. The discussion's effects are not driven by virtue signaling or correcting a misperceived norm. Instead, participants persuade each other to be more pro-trans, partly because pro-trans participants are the most vocal in discussions and make use of persuasive moral arguments.

JEL Codes: J15, D83, J71, C93, K38, Z13

Keywords: discrimination, communication, social interactions, transgender, legal rights, persuasion

*Princeton University, dmbwebb@gmail.com. I'd like to thank my supervisors Karen Macours and Suanna Oh for all their fantastic advice and support, and to Abhijit Banerjee, Esther Duflo, Supreet Kaur, and Frank Schilbach for their invaluable guidance throughout the project. I'd also like to thank Peter Andre, Sam Asher, David Atkin, Luc Behaghel, David Bernard, Francis Bloch, Leonardo Bursztyn, Denis Cogneau, Oliver Vanden Eynde, Evan Friedman, Amory Gethin, Julien Grenet, Deivy Houeix, Nicolas Jacquemet, Eliana La Ferrara, Sylvie Lambert, Elisa Macchi, David Margolis, Edward Miguel, Eduardo Montero, Oda Nedregård, Kate Orkin, Garima Sharma, Morten Nyborg Støstad, Nick Otis, Tom Raster, Kailash Rajah, Gautam Rao, Matthew Ridley, James Robinson, Chris Roth, Raul Sanchez de la Sierra, Advik Shreekumar, Tavneet Suri, Simon Quinn, Jean-Marc Tallon, Lore Vandewalle, Liam Wren-Lewis, and many seminar participants at PSE, MIT, Berkeley, NEUDC, AFEDEV, the CEPR forum, and AFE for helpful comments and feedback. Akhilan Rengaswamy, Arun Balaji, Bhala Dhapandani, and Manvi Govil were invaluable in coordinating the field work. This work has been generously supported by UK International Development, awarded through the J-PAL Crime and Violence Initiative, EUR-PgSE, CEPREMAP, the Development Research Group at PSE, the Weiss Fund, and the Institute for Humane Studies (grant # IHS017466). All errors are my own. This study was pre-registered in the AEA RCT Registry under the unique identifying number AEARCTR-0010953. The study was approved by the Institutional Review Board at both Paris School of Economics and the Institute for Financial Management, Chennai.

1 Introduction

Discriminatory behavior harms equity and efficiency in a wide range of economic domains, including in firms (Hjort, 2014; Glover et al., 2017; Hedegaard & Tyran, 2018), the labor market (Charles & Guryan, 2008; Hsieh et al., 2019; Folke & Rickne, 2022; Ashraf et al., 2022), housing (Christensen & Timmins, 2023), healthcare (Angerer et al., 2018), and informal social interactions (Lowe, 2020). Standard theories of discrimination attribute it to individual-level decisions, based on beliefs or deep-seated preferences that are difficult to change (Becker, 1957; Phelps, 1972; Arrow, 1973; Aigner & Cain, 1977). But at the societal level, we sometimes observe rapid changes in discriminatory preferences (Kuran, 1987; Fernández, 2013; Sunstein, 2019). For example, multiple countries have seen rapid increases in the proportion of people who accept interethnic marriage, homosexuality, and equal rights for women over the course of a single generation. Some of these changes may be driven by social contact *between* majority and minority groups (Allport, 1954; Paluck et al., 2019). But in a world of homophily, where people mostly interact with others within their identity group (Jackson, 2011), communication *within* the majority group may also be a powerful determinant of change.

In this paper, I therefore explore the idea that communication about a minority can generate rapid changes in discrimination. First, I test whether generating communication between majority-group members about a minority ("horizontal communication") can affect discrimination. While theories of groupthink suggest that communication typically amplifies any existing discrimination (Myers & Lamm, 1976), communication could also reduce discrimination through several channels. For example, even when discrimination is common, it can be socially unacceptable to discriminate. People may therefore tilt their communication in favor of a minority to avoid being perceived as discriminatory, and may consequently convince others to be less discriminatory. Another channel focuses on who communicates in a group: if those who are supportive of a minority are particularly vocal in a discussion, they may persuade others to discriminate less. Second, I test whether communication about a minority from agents of authority ("top-down communication") can affect discrimination. One of the most powerful forms of such communication comes from the legal system: when minorities are granted legal status and this is communicated to citizens, this could act as a strong signal that discrimination is no longer socially acceptable, thus reducing discrimination (Sunstein, 1996; McAdams & Rasmusen, 2004; Benabou & Tirole, 2011). Conversely, when discrimination is institutionalized and perpetuated by the legal system (e.g., in apartheid regimes), the same mechanism could work to amplify discrimination among the populace.

I run a field experiment in urban Chennai, India (N=3397) that tests these ideas in the context of discrimination against the most visible LGBTQ+ group in India: a community of transgender women known locally as *thirunangai*. This setting is an appropriate context in which to study the effect of communication on discrimination. The community is vulnerable

¹For example: (i) the proportion of people in the US saying that homosexuality is wrong dropped rapidly in a single year (1993) and continued to decline quickly in the 30 following years (Fernández et al., 2019); (ii) the proportion of people in the UK indicating discomfort with interethnic marriage dropped from 55% in 1983 to 25% in 2013 (Park et al., 2014); and (iii) the proportion of people in Uganda saying that women should have equal rights went from 63% in 2002 to 80% in 2012 (Chingwete et al., 2014).

to extensive economic discrimination and violence (U.S. State Dept., 2021), and their distinct visual identity and historic role in Indian society make them highly recognizable – allowing me to measure discrimination only by showing photos. At the same time, there appears to be nascent social change towards greater acceptance of transgender people. This may create conditions in which communication reduces discrimination: for example, despite strong *de facto* discrimination, discrimination also appears to be socially unacceptable.². This raises the possibility that people may try to *appear* to be more pro-trans in a group setting, or that pro-trans individuals may be more vocal in such settings, thus persuading others to discriminate less. In addition, recent legal advances have affirmed that transgender individuals have fundamental rights, but awareness of these advances is low, enabling me to test whether communicating about legal rights can reduce discrimination.

I first evaluate whether horizontal communication can affect discrimination by randomizing whether participants are involved in a group discussion with two of their neighbors. I measure the effect of this discussion on anti-transgender discrimination in a series of private, individual hiring choices after the discussion has ended. Participants are offered a free grocery delivery, and make a series of binary choices over the worker who will carry out the delivery (along with the items they will receive, which are randomly varied across choices). Participants who do not take part in a discussion are highly discriminatory: they are 19 percentage points (32%) less likely to hire transgender workers than non-transgender workers (p<0.001). Their choices imply that they are willing to sacrifice grocery items worth 1.9x the median daily food expenditure to avoid interacting with a transgender worker for 15 minutes.

Horizontal communication leads to large reductions in subsequent discrimination: in private choices after a discussion, there is no discrimination against transgender workers on average. In the discussion condition, participants discuss a series of hiring options as a group of three neighbors and are asked to make collective hiring choices.³ Since some of these options include transgender workers, participants naturally discuss whether to hire transgender workers. Crucially, the only communication about transgender people in this discussion comes from the participants themselves, rather than from the discussion facilitator. The effects of this discussion on discrimination are stark: in people's private, post-discussion hiring choices, participants are 17 p.p. (42%) more likely to select a transgender worker than the control group (p<0.001), implying that anti-transgender discrimination is reduced to 0 on average (p of difference between transgender and non-transgender: 0.30). The effects are also partially persistent: when I re-survey participants approximately 1 month later, discussion participants are 4 p.p. more likely to select transgender workers than the control group in a series of hypothetical hiring choices (p=0.03).

²Despite observing substantial hiring discrimination in my control group, 93% of that same control group say that discrimination is unacceptable in response to a vignette that showcases explicit discrimination. There appears, therefore, to be a wedge between the descriptive norm (how much people actually discriminate), and the prescriptive norm (to what extent people think it is right or wrong to discriminate).

³Groups were always same-gender to avoid overly hierarchical relationships between group members. To make the discussions more naturalistic, and to ensure social image concerns could affect behavior, we recruited neighbors who knew each other 98% of the time.

I then compare the effects of the discussion with top-down communication about the legal rights of transgender persons in India. Specifically, I cross-randomize whether participants are informed about a recent Indian Supreme Court ruling that affirmed that transgender people have all the same fundamental rights as other citizens, including freedom from discrimination. Learning about these legal rights also lowers discrimination: participants are 10.3 p.p. more likely to select a transgender worker than the control condition (p<0.001). They also discriminate less than others who are shown persuasive messaging that advocates for the rights of transgender people without mentioning the law (p of difference \in [0.01, 0.12], depending on the specification), suggesting that the legal authority of the Supreme Court may play some role. However, the effects of explaining the law are only 59% as large as the effects of involving participants in a group discussion (p of difference \in [0.002, 0.04]). The effects of information about legal rights do not persist when measured around 1 month later (p \in [0.12, 0.51]). In this context, therefore, allowing horizontal communication about transgender people is a more effective means of reducing discrimination than trying to actively reduce discrimination using top-down information about the law.

I then seek to understand the mechanisms behind the effects, focusing on explaining the large impacts of the horizontal communication. Why does generating communication between privately discriminatory individuals sharply reduce post-communication discrimination? I show evidence against two candidate channels: (i) *correcting a misperceived norm*, and (ii) *virtue signaling*. Instead, the results appear to be driven by (iii) *persuasion*. Participants persuade each other to discriminate less, at least partly because pro-trans participants are the most vocal in the discussion, and because these participants make use of persuasive moral arguments based on equality and the need to redress societal discrimination.

First, I show evidence against the effects being driven by the process of *correcting a misperceived norm* (Bursztyn, González, & Yanagizawa-Drott, 2020). If participants initially overestimated how discriminatory their peers were, and the discussion corrected this misperception, then participants might have felt more comfortable choosing a transgender worker after the discussion. However, this pattern is not sufficient to explain the large treatment effects. In incentivized predictions of their fellow group members' private choices, participants in the control group do overestimate the extent of discrimination by 5 p.p. (p<0.001, as measured by the predicted probability of selecting a transgender worker). But the reduction in predicted discrimination of 24 p.p. (p<0.001) generated by the discussion is far larger than the initial misperception. Even under generous assumptions, a precisely corrected misperception could therefore only account for up to 21% (95% CI: [8.9%, 32.5%]) of the discussion's treatment effect.

Second, I rule out that the discussion's effects are driven by a simple *virtue signaling* channel. If participants have social image concerns and do not want to *appear* discriminatory in a group setting, they may act more favorably towards transgender persons when making decisions that are visible to the rest of their group (Bénabou & Tirole, 2006; Bursztyn & Jensen, 2017). This could explain the discussion's effects if social image concerns encourage pro-trans behavior

⁴There are no interaction effects between the legal rights video and the group discussion ($p \in [0.83, 0.96]$). The effect of the discussion is also not driven by interaction effects; it is robust to only using the sample who were not informed about transgender rights.

during the discussion that in turn persuades others to be more pro-trans. I test this channel using a *No discussion (public)* treatment arm in which participants do not discuss with each other, but instead make individual hiring choices that they know will later be revealed to other members of their group. Empirically, however, this exogenous increase in social image concerns has no effect on average discrimination (p=0.83), suggesting that virtue signaling alone cannot explain the effect of the discussion.

Third, I show evidence in favor of a *persuasion* channel using a treatment arm in which one participant silently listens to two other people engaging in a discussion. The treatment effect on these "listeners" is large (13 p.p., p<0.001), and is not significantly different from participants who actively participate in a discussion. Since the listener was silent, they changed their behavior solely based on the choices and justifications they heard from others in the discussion. Moreover, the effects on listeners are highly persistent in the 2-9 week follow-up (β =11 p.p., p<0.001), and are also strong when examining a robustness outcome that is designed to be completely private (i.e., unobservable by neighbors). Together this is evidence that listeners are being persuaded to discriminate less by other participants.⁵

Why do discriminatory participants persuade each other to be more pro-trans? I document evidence that this is partly because the people who are most pro-trans are most vocal in the discussions. Each additional transgender worker chosen in the post-discussion choices (a proxy for pro-trans private attitudes)⁶ is associated with a 32% higher probability of speaking first in the discussion (p=0.03) and a 27% higher probability of dominating the discussion (p=0.02), but *only* when discussing a choice that includes a transgender worker. In line with this, the overall pattern of communication during the discussions is highly pro-trans (for example, statements about transgender workers were 5.7x more likely to say something positive than to say something negative). I develop a model to understand the conditions under which pro-trans participants would speak out more and reduce overall discrimination.⁷ I also point to the role of *moral* or *pro-social* arguments in explaining why participants are persuaded to discriminate less. In discussions about transgender workers, participants are particularly likely to use language about *giving opportunities*, *equality*, and *rights*. Listeners who hear this type of reasoning discriminate less (p<0.001), suggesting that such moral argumentation might be particularly persuasive.

Finally, I provide evidence against a number of alternative explanations of the results, including (i) other characteristics of the photos of workers, such as perceived caste; (ii) social image concerns that affect even private, post-discussion choices; (iii) increased contemplation about choices; (iv) experimenter demand effects or social desirability bias; (v) increased salience of

⁵The implied *persuasion rate* of 29% is high relative to values seen in the literature (DellaVigna & Gentzkow, 2010). ⁶I did not include baseline measures of discrimination in order to minimize any priming or experimenter demand effects before eliciting the main discrimination outcome, so only post-discussion choices are used in this analysis. ⁷The model combines the idea from social signaling theory that people want to fit in with their group (Bénabou & Tirole, 2006), but also allows participants to persuade each other (i.e., directly affect each others' preferences by sending persuasive messages). Under the right conditions, only pro-trans participants send persuasive pro-trans messages. This occurs in a "sweet spot" range when discrimination is on average not too strong (otherwise no-one is even privately pro-trans) and not too weak (otherwise pro-trans participants do not have an incentive to persuade others; they are already in the majority).

the notion of transgender; and (vi) cheap talk due to low stakes.

This study makes four contributions. The key contribution is to show that discrimination can be rapidly reduced by generating horizontal communication about a minority, even in the absence of any additional information being injected into the group. While many previous studies have shown that social contact between in-groups and out-groups can affect discrimination (Allport, 1954; Pettigrew, 1998; Boisjoly et al., 2006; Pettigrew & Tropp, 2006; Paluck et al., 2019; Rao, 2019; Lowe, 2020; Corno et al., 2022; Ghosh, 2022; Bursztyn et al., 2024), I show that even communication *within* the in-group can reduce discrimination. I find large effects on discrimination, contrasting with standard economic theories that attribute discrimination to deep-seated preference parameters that are hard to change (Becker, 1957; Bertrand & Duflo, 2017). My results also contrast with work in social psychology showing that horizontal communication tends to reinforce existing views and exacerbate prejudice (Moscovici & Zavalloni, 1969; Myers & Bishop, 1970; Myers & Lamm, 1976; Smith & Postmes, 2011; Heuser & Stötzer, 2022).8

Given the surprising shift away from discrimination driven by communication, I contribute by providing extensive evidence on potential *mechanisms* underlying endogenous social change. Existing literature has focused on "pluralistic ignorance", in which there are misperceptions about the prevalence of discriminatory attitudes, suggesting that horizontal communication could change behavior by correcting these misperceptions (Kuran, 1987, 1991, 1997; Bursztyn, González, & Yanagizawa-Drott, 2020; Bursztyn, Egorov, & Fiorin, 2020). I show that even without such large misperceptions, social change can instead occur when people mutually *persuade* each other to change their attitudes. This is consistent with a model in which "activists" or "positive deviants" (those with strong pro-social preferences) choose to be more vocal and persuade others. I thereby expand on a literature on how people adapt their communication in group settings, thus promoting the spread of certain narratives (Braghieri, 2021; Morris, 2001; Huang & Ho, 2023; Golman, 2022; Crandall et al., 2002; Bénabou et al., 2020; Bursztyn et al., 2023).

Third, I show that raising awareness of minority rights can reduce discrimination. I thus provide empirical evidence for the *expressive law hypothesis*, which postulates that changes in the law affect people's behavior by changing their perception of the prevailing social norm (McAdams, 2001, 2000; McAdams & Rasmusen, 2004; Benabou & Tirole, 2011; Sunstein, 1996). I build on a recent empirical literature that examines this hypothesis (Lane et al., 2019; Funk, 2007; Aksoy et al., 2020; Chen & Yeh, 2014; Tankard & Paluck, 2017; Galbiati et al., 2020; Ofosu et al., 2019; Wheaton, 2020), and contribute by assessing whether communicating about the law can still affect behavior in a lower-middle income setting, where state capacity and trust in the legal system are lower.

⁸I also speak to a broader literature on how communication affects economic behaviors, e.g., DellaVigna & Gentzkow, 2010; Kamenica & Gentzkow, 2011; Ashraf et al., 2014, 2020; Shiller, 2017; Baland & Ziparo, 2018; Levy & Razin, 2019; Bénabou et al., 2020; Bursztyn et al., 2023.

⁹Other literature also examines ways of exogenously changing social norms in order to reduce discrimination (Broockman & Kalla, 2016; Kalla & Broockman, 2020; Dhar et al., 2022; Jayachandran, 2021; Gómez et al., 2018; Beaman et al., 2009; La Ferrara et al., 2012; Banerjee et al., 2019; Andrew et al., 2022).

Finally, I examine potential policy levers for reducing discrimination against LGBTQ+ persons in a lower- or middle-income country (LMIC). Even though such discrimination may have significant costs (Badgett, 2014; Badgett et al., 2019), very little research in LMICs has examined its effects and causes (Badgett et al., 2021). I contribute by examining the relative merits of reducing discrimination using horizontal and top-down communication.

2 Context: Transgender community in India

This study examines discrimination against a historically marginalized community in South Asia largely composed of transgender women, who in the state of Tamil Nadu are called *thirunangai*.¹¹ This group has a longstanding cultural and religious role in Indian society (Reddy, 2005; Kalra, 2012). Their visually recognizable identity, however, leaves them particularly susceptible to discrimination (Sharma, 2014; Agoramoorthy & Hsu, 2015).

While estimates vary widely due to the difficulty of enumerating the population, there are likely at least 0.5–1.25 million transgender people in India (Jaffrey, 1996; Office of the Registrar General & Census Commissioner, India, 2011; Dixit et al., 2023). Anti-transgender discrimination is therefore likely to result in substantial welfare and efficiency costs (Badgett, 2014).

Economic discrimination against this group is multi-faceted. Transgender people are often excluded from traditional forms of paid employment, pushing many into poverty and sex work (Masih et al., 2012; Shivakumar & Yadiyurshetty, 2014; Badgett, 2014; Nuttbrock, 2018). In line with this, a survey in north India indicated that only 6% are involved in formal employment (Kerala Development Society, 2017). Discrimination can also take other forms, such as being cut off from family support, housing discrimination, harassment, violence, and difficulty in accessing medical treatment and education (IPSOS, 2018; U.S. State Dept., 2021; Mal, 2015; Ganju & Saggurti, 2017; Shaikh et al., 2016; Baba & Sogani, 2018; Chakrapani et al., 2004, 2011; Sangama, 2015).

Widespread prejudice and discrimination may be increasingly at odds with social norms that penalize discriminators or promote pro-trans activism. Discrimination, though common, can generate social disapproval: for example, in the study control group, discriminatory scenarios were rated as "wrong" 93% of the time by respondents. This aligns with other survey evidence that indicates widespread support for protecting transgender people from discrimination (IPSOS, 2018). The context is thus analogous to other settings where private

¹⁰There are notable exceptions. Lyon (2023) shows that explaining to Ugandan citizens that homosexuality is legal in other countries leads to a backlash effect, worsening participants' opinions of those countries. In Latin America, Gulesci et al. (2023) show that soap operas with LGBTQ+ characters also generate backlash, and Abbate et al. (2023) show evidence of housing discrimination for some LGBTQ+ persons. Research on anti-LGBTQ+ discrimination in Europe and the US has examined its magnitude and nature (Tilcsik, 2011; Carpenter et al., 2020; Flores, 2015; Drydakis, 2022; Klawitter, 2015; Burn, 2020; Granberg et al., 2020; Button et al., 2020; Granberg et al., 2020; Badgett et al., in press), along with strategies for reducing it (Sansone, 2018; Aksoy et al., 2020; Tankard & Paluck, 2017; Ofosu et al., 2019; Aksoy et al., 2021).

¹¹Throughout the paper, for simplicity, I refer to people from this community as "transgender people".

¹²These self-reported ratings may be vulnerable to social desirability bias. But such bias will lead people to report what they believe to be the socially appropriate answer, in line with the claim that social norms curtail the expression of prejudice.

prejudice is relatively common, but its expression may be inhibited by social sanctions for prejudiced behavior (Bursztyn, Egorov, & Fiorin, 2020; Bursztyn et al., 2023).

Legal changes may have contributed to the decreasing acceptability of discrimination. In 2014, the Supreme Court recognized all constitutional rights for transgender persons, along with their right to identify as a third gender, and encouraged government initiatives to combat anti-transgender stigma. At the same time, awareness of these recent changes remains low. In the study's control condition, 36% either believe that trans individuals do not have any legal status in India, or cannot identify a single legal right they hold, allowing me to change participants' beliefs about the law and examine the effects on discrimination.

The study took place in Chennai, the largest city in the state of Tamil Nadu. Tamil Nadu is an appropriate context for studying anti-transgender discrimination, because despite seeing policy changes that favor transgender people (e.g., the state government constituting a Transgender Welfare Board), qualitative studies indicate that discrimination is persistent and widespread (Chakrapani et al., 2011; Delhi, 2018; Kumar et al., 2022; Subramanian et al., 2009). The urban setting is also advantageous for two reasons. First, approximately 80% of thirunangai live in urban areas (Subramanian et al., 2015), so urban residents are more likely to have recently seen or interacted with a transgender person. Awareness and visual recognition of transgender people is therefore high. Second, urban residents are familiar with online delivery services, allowing me to use delivery service market research as a plausible framing for the study. ¹³

3 Experimental design

3.1 Design overview

3397 participants in Chennai, India took part in the field experiment. The experiment measures the effect of horizontal communication (group discussions) and top-down communication (information about transgender rights) on the subsequent level of hiring discrimination against transgender workers.

The main goals of the experimental design were: (i) measuring discrimination in a realistic setting, with choices that had real stakes for participants; (ii) generating natural horizontal communication between participants about transgender people, without it being obvious about the purpose of the study; (iii) delivering information about the legal rights of transgender people while minimizing experimenter demand effects; and (iv) understanding the mechanisms underlying treatment effects, such as the role of social norms and persuasion.

All treatments and the primary data collection took place over the course of a single session that lasted approximately 1 hour. To allow for a group discussion, enumerators always recruited and then interviewed 3 respondents at the same time. I call these 3 respondents a "group".

To measure hiring discrimination against transgender workers, I offered participants a free grocery delivery to their home, and asked them to make a series of choices over the worker

¹³80% of the sample say that they have previously ordered goods to be delivered to their home using an app, reflecting the popularity of meal delivery services such as Swiggy and Zomato. The market research framing is also not so unusual in this context: 29% of the sample have previously taken part in a market research survey or received a free item as a promotion.

who would carry out the delivery, and which items they would receive. Each participant made 10 binary choices, one of which was randomly selected to be implemented. Between 2 and 9 weeks after the main session, the selected delivery option was carried out by the chosen worker, and participants were asked follow-up survey questions.

To measure the effects of a group discussion, the first 4 choices (the *treatment round*) were used as a source of treatment variation. The remaining 6 choices (the *outcome round*) were always made individually and in private. It is these later private choices that I use as my main outcome, allowing me to examine the effect of the treatments on private individual choices.

The first set of treatments was designed to measure the effects of horizontal communication between participants and the mechanisms underlying such effects. Each treatment corresponds to a different process for the treatment round. The main effect was measured by comparing (i) 3-person discussion, in which all 3 participants had a discussion about their preferred hiring options and made collective choices; and (ii) No discussion (private), a control condition in which all participants made private individual hiring choices. Then, two further treatment arms were used to understand the mechanisms behind the effects of horizontal communication: (iii) 2-person discussion, in which 2 participants in the group had a discussion and made a collective choice, while the third participant listened; and (iv) No discussion (public), in which all participants made individual hiring choices that they knew would later be revealed to the others in their group.

The second source of treatment variation was designed to test the effects of top-down communication about legal rights. Specifically, I cross-randomized a video shown to participants before they made any hiring choices. Participants either saw (i) a *legal rights* video containing information about the legal rights of transgender people, (ii) a *rights messaging* video containing persuasive messaging in favor of transgender rights, or (iii) a *control* video that did not mention transgender rights.

Figure 1 shows a summary of the experimental design for the main session (Figure A1 gives further detail). I describe the design in more detail below.

3.2 Sample and recruitment

Participants were recruited from urban areas in Chennai between March and July 2023 (see Figure A2 for survey locations). They were recruited through direct household canvassing and introductions from community leaders. All participants were aged 20-65 and could read Tamil, and the median per capita food expenditure (Rs. 2000 per month; 87.40 USD PPP) was approximately the same as a representative sample of urban Tamil Nadu residents from 2012 (National Sample Survey Office, India, 2012).

To allow for the group discussion, enumerators always recruited and then interviewed 3 respondents at the same time. To avoid recruitment strategies that differed across treatments, enumerators were blind to treatment status before starting the survey. This means that even participants in the control group were recruited as a group of 3. All 3 members of a group

Baseline Measures Rights messaging Legal rights Control video video video Practice and explanation of hiring elicitation mechanism Treatment round a **(**0) 4 hiring choices 0000 No discussion No discussion 2-person 3-person discussion **Outcome round** 6 hiring choices Individual choices (private) 000000 Mechanism outcomes

Figure 1: Summary of experimental design

Notes: More detail is given in Appendix Figure A1.

were interviewed simultaneously.¹⁴

To make any group activities as naturalistic as possible, all members of a group were neighbors or acquaintances that lived on the same street or within the same locality. The group members knew each other 98% of the time, described each other as family or friends 41% of the time, and as neighbors 62% of the time. To avoid hierarchical relationships in which one group member dominated a discussion, we recruited either all-male or all-female groups, and we did not recruit multiple members of the same household in a group. The majority of the sample (85%) was female. The framing of the study as a market research survey about deliveries was more relevant for females, since they were more likely to be generally responsible for managing household food expenditures and receiving deliveries (88%) than men (59%).

3.3 Hiring choices

To obfuscate the purpose of the study and reduce experimenter demand effects, the survey was framed as a market research survey, and participants were truthfully told that we were trying to understand people's preferences for grocery delivery options. After the main hiring choices, only 8% of the sample had correctly guessed that the purpose of the experiment was related to transgender workers (and the treatment effects are not driven by these participants, see Section 7).

All participants made a series of 10 binary choices over which delivery option they preferred, one of which was randomly selected to be implemented. Figure 2 shows an example of one such binary choice. For each choice, participants saw two options. Each option always included

¹⁴Participants willing to be recruited as a group may be more sociable or socially sensitive than the average urban resident of Chennai. However, this does not appear to moderate the treatment effects of the discussion: there is no heterogeneity by intragroup relations or an index of individual sociability (Table A3).

Figure 2: Example of one of the binary choices participants face



a photo of the worker and the items on offer, in some cases inducing a trade-off between a preferred worker and preferred items.¹⁵

Some workers were transgender, and participants were able to visually recognize them as such. In a supplementary study (N=114) in late 2022, participants correctly identified transgender worker photos as being transgender 97% of the time (Appendix Table A4).

To ensure the participants anticipated some social contact with the worker, they were truthfully told that they would have a 15-minute conversation at their home with the selected worker when the delivery took place, during which they would be asked questions about their satisfaction with the service. When introducing the hiring process, participants were instructed to consider the worker and their characteristics, the items they offered, and this 15-minute conversation.

In each choice, there was a "benchmark" option who was cisgender male, and an "alternative" option who was either cisgender male, cisgender female, or transgender. Throughout the paper, I measure anti-transgender discrimination as the reduction in the probability that the alternative worker was chosen when the alternative was transgender. For simplicity, I call this person the "worker". The alternative worker was transgender for 4 choices, implying that 20% of the 20 photos they saw were transgender. This proportion was chosen to ensure sufficient power without making the purpose of the experiment too obvious to participants. The position of the alternative (left or right), the order of choice-pairs, and the selection of worker photo for a given gender were all randomized. Across the main hiring choices, the same worker was

¹⁵To minimize noise generated by differences in photos, all photos were headshots with a neutral grey background in which the worker had a neutral expression.

¹⁶This set-up reduces the number of gender combinations, thereby increasing power on the male-to-trans comparison, although it does not allow me to directly measure preferences between trans and female workers.

never seen twice by a respondent.¹⁷

To evaluate how participants traded off material benefits with their preferences for workers, the number of items offered by each worker was randomly varied so that sometimes one worker offered more items than the other. This randomization was balanced across worker genders. Each option either offered 1 item (masala spice mix), 2 items (masala and tea), or 3 items (masala, tea, and ghee). The clear ranking of the bundles made the tradeoff between item value and worker characteristics clear for participants. The value of the item bundles was substantial relative to participants' consumption, corresponding to 103%, 234%, and 365% of median daily per capita food expenditure.

In some choice-pairs, additional truthful signals of worker quality were shown. These were included to evaluate the extent to which discrimination against transgender workers was *statistical*, i.e., driven by beliefs about whether they would reliably complete a delivery. Some choice-pairs reported the true proportion of successful deliveries from a set of timed training exercises carried out by all workers (the "reliability score"). This reliability score incorporated exogenous variation in the perceived quality of each worker.¹⁹ In addition, for some choice-pairs, I truthfully reported (i) whether workers had 0-4 years or 5 years or more of work experience, and (ii) whether the worker spoke both Tamil and English or just Tamil. I sampled photos so that these characteristics were balanced across each worker gender.

Implementation of choices. To ensure incentive-compatibility, one of the participants' 10 choices was randomly selected to be implemented using scratch cards, and the participant received a delivery from the chosen worker 2–9 weeks after the main session. At the time of the delivery, the worker carried out a short follow-up survey. To minimize risk to transgender workers, the randomization was designed so that choice-pairs that included a transgender worker were selected by the scratch cards in fewer than 1% of cases.²⁰

To ensure the participants understood the randomization scheme, they first took part in a practice round, in which they made a series of 4 binary choices between items worth less than

¹⁷For the main hiring elicitation, photos were selected from a pool of 20 cisgender males, 21 cisgender females, and 13 transgender people. The cisgender photos were of survey enumerators recruited to do the main survey. Participants who were interviewed by a specific enumerator team were not shown pictures of that same team to avoid response bias. The transgender photos were of workers who consented to the use of their photo and who agreed to carry out deliveries if they were selected. For later mechanism outcomes (that did not require a worker to actually deliver goods), I used a set of stock headshot photos.

¹⁸The randomization was set so that within a pair, both options had an equal number of items 60% of the time, one option had one extra item 30% of the time, and one option had two extra items 10% of the time.

¹⁹Participants were told that this was the proportion of completed deliveries from a training exercise. Workers completed multiple training exercises with different time limits, and I randomly showed their score within one of three categories: their low score (5 or 6), their mid-value score (7 or 8), or their high score (9 or 10). (see Appendix B for discussion of the ethical considerations).

²⁰Transgender workers doing deliveries could have been vulnerable to stigma and abuse. The randomization was designed to avoid this as much as possible while also truthfully telling participants that they could receive a delivery from any of the workers they chose. For the few transgender workers who actually carried out a delivery, the worker was accompanied by a team of 2-3 enumerators and a supervisor, and interaction between the transgender worker and the participant was reduced to a minimum (see Appendix B for discussion of the ethical considerations).

Rs. 5. Mimicking the main hiring elicitation, the enumerators used a scratch card to select which of the 4 choices was actually implemented. We also asked a series of comprehension checks before the practice round and main hiring round, and re-explained to respondents if they answered incorrectly. Participants responded correctly to these questions the first time they were asked 92% of the time in the practice round, and 86% in the main hiring round, suggesting a high level of comprehension.

3.4 Treatments

3.4.1 Discussion arms

To measure the effects of horizontal communication (in the form of a group discussion), I varied the elicitation process for the first 4 hiring choices (the *treatment round*). In this round, 2 of the 4 pairs included a transgender worker. All three participants in a given group always saw the same delivery options, regardless of treatment status.

In the treatment round, groups were randomized into one of the four conditions described below. Randomization was stratified by participant gender and survey team.

- 1. **3-person discussion** (*N*=890). Respondents took part in a discussion among their group of 3 neighbors, in which they discussed which workers they preferred and why, and then made *joint* choices. I describe the design of this discussion in more detail below.
- 2. **2-person discussion** (*N*=549). 2 participants (the "speakers") were randomly selected to take part in a discussion. The 3rd, the "listener", was asked to stay silent and simply listen to the speakers' choices and justifications. The listener was a mechanism treatment designed to gauge the impact of listening to a discussion without participating in one.
- 3. **No discussion (public)** (*N*=599). Participants made silent individual choices, knowing that their choices would be later announced to others in their group. This arm was a mechanism treatment designed to evaluate how participants' choices were affected by social image concerns in the absence of a discussion. In addition, I varied the timing of the announcement. This allowed me to see if simply being told that another person had selected a transgender worker could reduce subsequent discrimination, and how this compared to hearing a discussion about a transgender worker. 2 randomly-selected participants out of 3 (the "observers") were told others' choices before making their private outcome-round choices, allowing me to measure the persuasive effect of observing others' choices. The 3rd participant (the "non-observer") was only told after making their private outcome-round choices. Participants were not told about the distinction between observers and non-observers until after the end of the treatment round, in order to avoid this affecting their treatment round choices.
- 4. **No discussion (private)** (N=1365). The treatment round was answered individually and in private. This was a control condition to act as a comparison to other treatments.

Enumerator observations suggest that participants correctly followed the protocols.²¹

3.4.2 Design of the discussion

For the 3-person discussion, 2-person discussion and No discussion (public) arms, participants completed the treatment round together in their group of 3. The group activity usually took around 10 minutes. The activity usually took place one of the participant's homes or in another nearby common area (e.g., the common courtyard in a tower block). For the No discussion (private) treatment, participants were interviewed separately, out of earshot from one another.

In the 2-person and 3-person discussion, discussion participants had to reach a *collective* decision for each pair. If the scratch cards selected one of the collectively-chosen pairs, each member of the group separately received the same bundle of items from the same worker. In contrast, those in the *No discussion* arms simply selected the option they preferred individually.

In each discussion, respondents discussed their opinion of each option, explained why they preferred one option or another, and tried to convince the group to choose their preferred option in cases of disagreement. To minimize demand effects, and ensure that the discussion was driven by horizontal communication that naturally arose *between participants*, the enumerator leading the discussion never mentioned the word *transgender* themselves. Instead, any discussion of transgender people was only initiated by the participant's response to a photo they saw (see Appendix C for the discussion script and further details).

3.4.3 Rights videos

To test the effect of top-down communication about minority rights, I cross-randomized a second set of treatments. Participants were shown one of three different videos about rights before making their hiring choices. All videos lasted between 80 and 90 seconds, and were narrated in Tamil by a local member of the research team (who was not shown). The majority of the content was the same across all three videos, and explained consumer and worker rights in the context of delivery services, in line with the framing of the study as a market research survey for a delivery service. As treatment variation, I varied one of the examples used when explaining what "rights" were:

- 1. **Legal rights video** (*N*=1135). Participants were told that transgender people have *legally instituted* rights in India. This video was designed to measure the effect of changing people's beliefs about the law on the level of discrimination. Specifically, they were told: "As another example, the Supreme Court of India, the most powerful legal institution in the country, gave transgender people all the same fundamental rights as others under the Constitution of India. The law therefore gives them the right to housing, employment, and education without discrimination. All these rights that you have, they also have according to the law."
- 2. **Rights messaging video** (*N*=1135). Participants were told that transgender people *should*

²¹ Listeners did not say anything about the options for any choice in 93% of groups, according to enumerator observations. To make social image concerns salient, *No discussion (public)* participants chose in group setting. To ensure participants did not influence each other *during* the elicitation process, they were told not to show others their choices and to remain silent. Participants saw others' responses only 1.6% of the time, and someone commented on a delivery option in only 6.0% of groups.

have rights, but they were not told that they legally *do* have those rights. This was designed to measure whether legal protection is important for reducing discrimination, or if simply communicating a narrative about the transgender rights without institutional support is sufficient. The wording was kept as similar as possible to the legal rights video: "As another example, transgender people should have the same fundamental rights as others in India. They should have the right to housing, employment, and education without discrimination. All these rights that you have, they should also have."

3. **Control video** (*N*=1135). Participants were not given information about the rights of transgender people. Instead, the video included placebo information about voting rights: "As another example, some people have the right to vote. If you have the right to vote, you can elect your representatives. That means you can choose who should be in power and who should make decisions on your behalf."

Appendix D contains the full video scripts. To ensure participants could hear and were concentrating fully, participants always watched the video alone using headphones, rather than in a group. All participants in a group-of-3 watched the same video, but were not told explicitly that others had seen the same video. After watching the video, they were asked comprehension questions about the content (and were corrected if they did not answer correctly), and then read the script of the video text again for 2 minutes.

3.5 Data collection phases and samples

Figure 3: *Sample sizes and timeline*



Data collection was divided into two phases (see Figure 3). Phase 1, completed between March and April 2023, included only the *No discussion (private)* and *3-person discussion* arms. In phase 2 (May–July 2023), the *No discussion (public)* and *2-person discussion* arms were added. These arms were added upon the receipt of additional funding, and were designed to understand the mechanisms behind the effects of the 3-person discussion arm. In order to be able to detect small effects on the mechanism treatments relative to the control group (*No discussion, private*), I added additional sample size to the control arm in phase 2.²²

When analyzing the data, I primarily make use of three different samples:

1. **3-person discussion sample** includes both phase 1 and 2 of the *No discussion (private)* (N=1365) and the *3-person discussion* (N=890) arms. It is used to measure the effect of the 3-person discussion.

²²This creates an imbalance: control-group observations are relatively more likely to come from phase 2 than *3-person discussion* observations. I control for phase fixed effects in all relevant specifications that include controls.

- 2. **Phase 2 sample** uses only phase 2, and includes all treatment arms. This is used to analyze the effect of the mechanism treatments relative to the *No discussion (private)* arm and the *3-person discussion* arm.
- 3. **Video sample**. Since the rights videos are cross-randomized across all discussion arms in both phases, I use all data from all phases and all discussion arms when analyzing the effects of the videos. I also control for the phase of data collection for this sample.

3.6 Pre-analysis plan

I preregistered the design of both phases, and document any deviations from the pre-analysis plan in Appendix E. I changed the main specification to exclude interaction terms between discussion treatments and video treatments to ease interpretation and increase power (although I also show interacted specifications in Table A11 and Figure 5). The other main deviations were primarily due to unexpectedly low survey productivity in phase 1, which led to tighter-than-expected budget constraints. These include: (i) dropping a plan to include a mixed-video arm in which participants in a group saw different rights videos; (ii) carrying out deliveries after 2–9 weeks instead of 1 week; and (iii) reducing the number of mechanism outcomes.

3.7 Balance checks

For all samples and relevant treatment comparisons, the treatment groups were well-balanced across key characteristics (Tables A5–A7). For each arm, a joint *F*-test that compares it to the control condition indicated no systematic differences in observable characteristics. As expected, given the large number of comparisons, individual variables show some statistically significant differences across treatment groups. *3-person discussion* participants were more likely to have employed someone in the last 2 years (Table A5), and *rights messaging video* participants came from slightly larger households, with a slightly lower per capita food expenditure (Table A6). I use LASSO to select all controls that predict both treatment status and outcomes (as per Belloni et al. (2014), see Appendix G.9), so these imbalances are unlikely to affect my results.

3.8 Outcome and specification

The pre-specified primary outcome is participants' choices in the outcome round of hiring, which took place *individually* for all treatment groups. The design thereby aims to estimate the causal effect of discussion and the rights video on participants' *subsequent* private choices.

The outcome round choices were designed to be private, so participants who had previously been in a group setting moved to be out of earshot of one another. Accordingly, 94% of respondents reported that others in their group could *not* hear their responses in the outcome round.

However, the choices were arguably not *completely* private, because (i) participants knew each other and might ask each other what they chose, (ii) they might anticipate that neighbors would observe the delivery worker when the delivery took place, and (iii) enumerators observed the answers given by respondents. These imply that social image concerns may still play a role in the outcome round choices. While I cannot rule out channel (i), for robustness I design an "extra private" outcome that addresses channels (ii) and (iii) (see Section 7).

The outcome round included 6 binary choices in the same format as the treatment round, two of which included a transgender worker. The main specification for participant i in group j, when making a choice for the pair of workers k, is:

ChooseAlternative_{ijk} =
$$\sum_{\tau \in \mathcal{T}} \beta_{\tau} \left(\text{Treat}_{\tau ij} \times \text{Trans}_{ijk} \right) + \gamma \text{Trans}_{ijk} + \sum_{\tau \in \mathcal{T}} \delta_{\tau} \text{Treat}_{\tau ij}$$
$$+ \mathbf{X}'_{ijk} \Gamma_{0} + \left(\mathbf{X}'_{ijk} \Gamma_{1} \times \text{Trans}_{ijk} \right) + \varepsilon_{ijk}$$
(1)

ChooseAlternative_{ijk} = 1 if i selects the alternative worker in pair k (who could be transgender or non-transgender), and is 0 when i selects the male benchmark worker. Trans_{ijk} = 1 if the alternative worker in pair k shown to i is a transgender individual, and is 0 if the alternative worker is non-transgender (cisgender male or female). The alternative worker is always compared to a male benchmark worker. Treat_{\tau ij} is a dummy for whether i in group j is in treatment arm τ , with \mathcal{T} being the set of treatments analyzed. These are either (i) a dummy for the 3-person discussion, (ii) dummies for each discussion-arm treatment, or (iii) dummies for each rights video.

 X_{ijk} is a vector of controls that are included in some specifications. Controls are interacted with $Trans_{ijk}$ to control for differences in discrimination driven by observables. The controls include stratum fixed effects, differences in items offered, differences in the reliability score, the benchmark worker's reliability score, an indicator for whether the reliability score was shown, question order fixed effects, a dummy for whether the alternative worker was shown on the right, and data collection phase fixed effects. When analyzing the discussion-arm treatments, I control for the rights videos, and vice versa. I use double LASSO (Belloni et al., 2014) to select an additional set of controls that predict both the treatment and outcome variables (see Appendix G.9).

Throughout the paper, I define discrimination as the reduction in the probability that a worker is chosen because they are transgender (relative to being non-transgender), conditional on other characteristics of the delivery options, such as the items on offer.

The main treatment effects are therefore measured by the coefficients β_{τ} , which describe the reduction in discrimination caused by the treatments. When interacted controls are not included, γ describes the baseline level of discrimination against transgender workers in the hiring choices in the relevant control group. Standard errors on regressions are clustered at the group-of-3 level. For tables in the main text, I use randomization inference to calculate p-values (Young, 2019). Since I have only one primary outcome, I do not correct it for multiple hypothesis testing.

3.9 Mechanism outcomes

In addition to the main outcome variable, I elicited other measures designed to understand the mechanisms behind the results (see Appendix G and the relevant results section for more detail on each). Some measures were included only for a single phase of data collection, as I specify below.

Baseline measures included (i) demographics; (ii) susceptibility to social desirability bias based on Crowne & Marlowe (1960) (phase 1 only); (iii) questions about the proximity of

relationships between group members (phase 2 only); and (iv) a persuasiveness index designed to measure how persuasive an individual was likely to be in a discussion (phase 2 only). These questions were intermingled with questions about deliveries in order to reinforce the framing of the study as a market research survey.²³

Treatment round choices. I use the hiring choices during the *treatment round* as a pre-specified secondary outcome. This allows me to examine what choices were made *during* (rather than *after*) the discussion, and compare this to the control group's individual, private choices.

Group observations. During the group activities, one enumerator facilitated the discussion, instructing the participants on what to do and prompting them to speak. Another enumerator marked a series of observation questions about the group activity, which were pre-specified as secondary outcomes. For example, they marked who spoke first, who dominated the discussion, the main reasons participants cited in the discussion for making their choices, who spoke in favor of a transgender option, whether anyone said something positive or negative about transgender workers, and how much discussion occurred for each pair. We also recorded the audio of the discussion, and research assistants transcribed the audio and translated it into English.²⁴

Post-hiring mechanisms. Immediately after the hiring choices were completed, we elicited further mechanism outcomes. Pre-specified secondary outcomes were: (i) predictions about the private hiring choices of other unknown people in the study; (ii) predictions about the private hiring choices of other participants in the same group; (iii) self-reported disapproval of discrimination when presented with discriminatory scenarios; (iv) a double list experiment (Droitcour et al., 2004; Glynn, 2013) measuring the proportion of people agreeing with a discriminatory statement; and (v) questions about the legal status of transgender people. Then, as exploratory mechanism checks: (vi) beliefs about reliability, i.e., the probability that the worker will complete a delivery; (vii) hiring choices for a private grocery pick-up unobservable to neighbors (phase 2 only); (viii) a measure of salience of the word "transgender" using a surprise recall task; (ix) two measures of participants' beliefs about the purpose of the study; and (x) self-reported reasons for their hiring choices (e.g., the most important factors when making their decision).

Follow-up survey. When the delivery was carried out, an average of 35 days after the initial

²³I did not include baseline measures of attitudes towards transgender people or pre-treatment hiring choices. While this would have increased power and yielded insights into the relationship between baseline attitudes and group discussions, it also risked undermining the credibility of the main results for two reasons. First, evidence from behavioral economics suggests that people may have a desire to be or appear consistent with previous actions (Falk & Zimmermann, 2017), or may persuade themselves to make their preferences align with their previous actions (Schwardmann et al., 2022). If true, eliciting baseline attitudes or discrimination would anchor people's behavior to a pre-treatment state, and lead treatment effects to be underestimated. Second, asking additional questions about transgender people risked making the true purpose of the study more salient, exacerbating concerns of experimenter demand effects. This concern was especially severe for attitude questions that explicitly talk about discrimination against transgender people, contrasting with the hiring questions that are subtler and less obviously focused on discrimination.

²⁴Consent for audio recordings was refused in 16% of discussions. The treatment effects of the 3-person discussion are not significantly different for groups that refused to the audio recording (p of difference = 0.84).

survey (SD: 14 days), we conducted a short (15-minute) survey to measure the persistence of treatment effects. As a pre-specified secondary outcome, we asked 6 more hypothetical hiring choices with a new set of worker photos and a different set of grocery items. We made it clear to respondents that these choices would not result in actual deliveries.

As pre-specified, I correct for multiple hypothesis testing within sets of secondary outcomes, namely for attitudes (the list experiment and discrimination disapproval measure), and for norms (the predicted choices for community and own group).

Results 4

4.1 Effect of 3-person discussion

The 3-person discussion leads to large reductions in discrimination in the private choices made after the discussion in the later outcome round (Table 1 and Figure 4). In the control group, No discussion (private), there is substantial discrimination: participants are 19 p.p. less likely to select a transgender worker than a non-transgender worker (p<0.001, Table 1, Column 1). But if participants were earlier involved in a group discussion and collective hiring decision, the probability that they chose a transgender candidate in their individual choices increases by 17 p.p. (p<0.001). Participants in the discussion arm thus do not discriminate against transgender workers on average (p=0.30).

No discussion (private) 3-person discussion (N=1359) (N=890)Effect on probability of selecting worker 0.00 -0.05 in outcome round -0.10

-0.15

-0.20

Worker

is non-trans

Figure 4: Effect of 3-person discussion on private choices in outcome round

After

Notes: This graphically shows the main results from Table 1. The y-axis shows the effect on the probability of choosing the alternative worker relative to the case where Worker is non-trans in the No discussion (private) arm. Confidence intervals are based on column (1) of Table 1, based on standard errors clustered at the group-of-3 level.

Worker

is non-trans

Worker

is trans

(Obs=3560) (Obs=1780)

Worker

is trans

(Obs=5436) (Obs=2718)

The treatment effect of the 3-person discussion is robust to the inclusion of controls (Column 2), to including only choices that include a transgender worker (Column 3), to using a logit rather than a linear probability model (Table A8), and to dropping the 6% of cases where the

Table 1: Effect of 3-person discussion on private choices in outcome round (3-person discussion sample, *Phases 1 and 2)*

| | Chose worker in private outcome round (=1) | | Chose trans in private outcome round (=1) (pairs with trans only) |
|--|---|---|---|
| | (1) | (2) | (3) |
| Worker is trans × 3-person discussion | 0.175*** | 0.168*** | |
| Worker is trans | (0.022) [<0.001] -0.193*** (0.013) [<0.001] | (0.022) [<0.001] | |
| 3-person discussion | -0.004 | 0.001 | 0.167*** |
| Relative # items offered Relative reliability score | (0.011) [0.729] | (0.010) [0.899] 0.128*** (0.005) [<0.001] 0.017*** | (0.020) [<0.001] 0.097*** (0.008) [<0.001] 0.013** |
| Reliability score is shown (=1) | | (0.003) [<0.001] 0.022*** (0.008) [0.005] | (0.005) [0.016] 0.040*** (0.012) [<0.001] |
| Num. observations | 13 494 | 13 494 | 4498 |
| Num. participants | 2249 | 2249 | 2249 |
| Num. groups | 751 | 751 | 751 |
| Outcome mean [†] : no discuss (priv.), worker non-trans | 0.61 | 0.61 | |
| Outcome mean [†] : no discuss (priv.), worker trans | 0.42 | 0.42 | 0.42 |
| Controls | | X | X |
| Controls interacted with worker is trans | | X | |

Notes: * p < 0.1, ** p < 0.05, *** p < 0.01. Standard errors are clustered at the group-of-3 level and are in parentheses. Randomization inference p-values are in brackets. Unit of observation is the participant \times choice level. Sample includes the 3-person discussion arm and the No discussion (private) arm, in both phase 1 and 2. Column (3) only includes choices that involved a transgender worker. In columns (1) and (2), the outcome is whether the alternative worker (rather than the male benchmark worker) in the private choices in the outcome round. In column (3), it is whether the transgender worker was selected. Worker is trans = 1 when the alternative worker is transgender, and is 0 when the alternative worker is male or female. The specification used is seen in equation 1. Controls include stratum fixed effects; dummies for the rights videos; whether the individual was randomized into being offered 3 deliveries or 1 delivery, or was not part of this randomization; whether the alternative worker was shown on the right; phase fixed-effects; and the controls selected by double LASSO (see Section G.9). In column (2), controls are interacted with Worker is trans, so the coefficient on Worker is trans is not shown. Relative # items offered is the number of items offered by the alternative worker minus the number of items offered by the male benchmark worker. Relative reliability score is the reliability score (out of 10) of the alternative worker minus the benchmark worker. Relative reliability score is shown is 1 when the reliability score is shown. Relative reliability score is coded as 0 when it is not shown.

† The dependent variable mean when the worker is trans in the *No discussion (private)* arm indicates that the transgender worker was selected (rather than the male benchmark worker) 42% of the time. The mean when the worker is male or female in the *No discussion (private)* arm is above 50% because participants on average prefer female alternative workers to the male benchmark workers.

outcome round was overheard by neighbors (Table A9). The treatment effect of the discussion is also robust and still significant at the 0.1% level when restricting the sample to participants who did not see a video discussing transgender rights (Table A10). The main effects thus hold even for participants who do not receive any information about transgender rights, suggesting the effects are not driven by interactions between the rights videos and the group discussions.

Relatedly, there is no direct evidence of interactions between the *legal rights* video and discussions (Figure 5 and Table A11), but weak evidence of a negative interaction effect between the *rights messaging* video and the discussions, suggesting that these two interventions are substitutes. Throughout the paper, I present results that control for uninteracted treatments. The coefficients on the discussion should therefore be interpreted as conditional on the distribution of the other video treatment.²⁵

To benchmark the size of the reduction in discrimination, I use the random variation in the items offered across the options in a pair to infer the average willingness to pay to avoid choosing a transgender worker (Figure A12). In the *No discussion (private)* arm, participants are on average willing to sacrifice items worth Rs. 127 to avoid selecting a transgender worker, corresponding to 1.9x the median daily per capita food expenditure in the sample. By contrast, in the 3-person discussion arm, the willingness to pay to avoid is Rs. 13 (p of difference < 0.001), and is no longer significantly different from 0 (p=0.265). The results therefore suggest that the discussion generates a large reduction in discrimination.

The effect size is similar when examining only *costly* discrimination, i.e., when participants avoid a transgender worker who offers more items, has a higher reliability score, or both (Table A13, column 1). In the *No discussion (private)* arm, even when shown a transgender worker that dominates on items or reliability score, or both, participants still select the nontransgender worker 47% of the time. By contrast, in the *3-person discussion* arm, this figure has reduced to 30% (difference: 17.5 p.p., p<0.001). The discussion also increases the probability of selecting a transgender worker when they offer fewer items or have a worse reliability score (12.7 p.p., p<0.001), implying that it also increases *positive* discrimination in favor of transgender workers.

The pattern of choices indicates that participants traded off a preference for avoiding transgender workers with the value of the items on offer. Participants were sensitive to the items offered across each option in the pair: each additional item offered by one option in a pair made a participant 13 p.p. more likely to select that option (Table 1, column 2). And people were less sensitive to items when shown a transgender person (Table A14, column 1).²⁶

Belief-based (statistical) discrimination appears to underlie some of participants' unwillingness to select transgender people, driven by negative stereotypes that portray transgender workers

²⁵Recent work in econometrics suggests that when using cross-randomized designs, regressions that do not account for interaction terms can yield incorrect inference (Muralidharan et al., 2023). However, given that the results hold for participants who only saw the control video, interaction effects cannot be driving the main effects of the discussion.

²⁶The sensitivity to items did not vary across treatment conditions (Table A14, columns 2–4), which alleviates concerns that the collective nature of the choice made in the group discussion led to changes in preferences for bundles of goods that could confound the treatment effect on discrimination.

as unreliable. Despite transgender workers having the same average reliability score as other genders, participants rate transgender workers as less likely to complete a delivery (Table A15, panel A, column 3; discussed below). To test whether this leads to discrimination, half of the choice-pairs included information about the reliability of both workers. Revealing the reliability score makes participants 2.9 p.p. more likely to select a transgender worker, and this effect is unique to transgender workers (Table A16, column 1). Anti-transgender discrimination in the control group therefore appears to be partially driven by a form of inaccurate statistical discrimination (Bohren et al., 2023).

However, the effect of the discussion does not appear to be driven by changes in such statistical discrimination. The discussion does not significantly affect beliefs about the reliability of transgender workers (Table A15, panel A, column 3). And I find no evidence that the 3-person discussion reduces the belief-based component of discrimination, although I am not well-powered for this test (Table A16, column 2).²⁷

A heterogeneity analysis (Table A17) shows that while anti-transgender discrimination is stronger for male participants than female participants (difference: 6.8 p.p., p=0.07), the *treatment effects* of the discussion are similar for both males and females (p=0.95).²⁸ This is evidence against any explanations for the discussion's effects that are specific to a participant's gender. Relatedly, there is no significant treatment effect on preferences for cis-gender female delivery workers (estimate: 3.4 p.p., p=0.12).

4.2 Effect of transgender rights videos

The results on the videos about transgender rights show that they also reduce discrimination in the outcome round, although significantly less than the discussion (Table 2 and Figure 5). Both the *Rights messaging* video and the *Legal rights* video led to significant increases in the probability of selecting a transgender worker in the outcome round, with coefficients of 5.8 p.p. and 10.3 p.p. respectively. There is some evidence that the legal rights video has a stronger effect than the rights messaging video ($p \in [0.01, 0.12]$, depending on the specification). Endorsing transgender rights thus appears to reduce discrimination more effectively when it is backed by the legal authority of the Supreme Court.²⁹ This implies that the law can be an important tool for reducing societal discrimination, and that raising awareness of the legal rights of minorities may be an underrated policy lever for addressing discrimination. However,

²⁷While the point estimate of the interaction of (*Worker is trans* \times *Reliability score is shown* \times *3-person discussion*) is negative and large enough to negate the effect of (*Worker is trans* \times *Reliability score*), I cannot reject that it is different from 0 (p=0.24).

²⁸There is heterogeneity in levels when separating the analysis of non-transgender workers into males and females (Figure A18). Female workers were the most preferred gender in both treatment conditions and were selected 72% of the time over the *benchmark choice* (who was always male). Male workers, always being compared to other males, were mechanically selected around 50% of the time. Transgender workers, however, were selected 42% of the time in the *No discussion* (*private*) arm, but 59% in the 3-person discussion arm. This implies that males were preferred to transgender people in the control condition (p<0.001), but transgender people were preferred to males in the treatment condition (p<0.001).

²⁹As a manipulation check, I show that participants' beliefs about the legal rights of transgender people (as measured by a summary index) are significantly affected by the legal rights video, but not by the rights messaging video (Appendix Table A19).

the effect of top-down communication about the law is only 59% as large as the effect of the group discussion (p of difference $\in [0.002, 0.04]$).

Table 2: Effect of rights videos on private choices in outcome round

| | Chose worker in private outcome round (=1) | | Chose trans in private outcome round (=1) (pairs with trans only) |
|--|--|------------------|---|
| | (1) | (2) | (3) |
| Worker is trans | -0.175*** | | |
| | (0.016) [<0.001] | | |
| Rights messaging video | -0.013 | -0.016 | 0.053*** |
| | (0.011) [0.224] | (0.010) [0.105] | (0.019) [0.008] |
| Legal rights video | -0.019* | -0.022** | 0.081*** |
| | (0.011) [0.078] | (0.010) [0.029] | (0.019) [<0.001] |
| Worker is trans × Rights messaging video | 0.058*** | 0.070*** | |
| | (0.023) [0.001] | (0.022) [<0.001] | |
| Worker is trans × Legal rights video | 0.103*** | 0.104*** | |
| | (0.022) [<0.001] | (0.020) [<0.001] | |
| Num. observations | 20 382 | 20 382 | 6794 |
| Num. participants | 3397 | 3397 | 3397 |
| Num. groups | 1134 | 1134 | 1134 |
| Mean: control video, worker is non-trans | 0.62 | 0.62 | |
| Mean: control video, worker is trans | 0.45 | 0.45 | 0.45 |
| Controls | | X | X |
| Controls interacted with worker is trans | | X | |
| p(Rights messaging video=Legal rights video) | 0.012 | 0.045 | 0.122 |
| p(Legal rights video=3-person discussion) | 0.024 | 0.040 | 0.002 |

Notes: * p < 0.1, ** p < 0.05, *** p < 0.01. Standard errors are clustered at the group-of-3 level and are in parentheses. Randomization inference p-values are in brackets. Unit of observation is the participant \times choice level. Sample includes all participants in both phases, in all discussion-arm treatments. Controls include dummies for the discussion-arm treatments. The specifications are otherwise the same as Table 1.

I do not find interaction effects between the *legal rights* video and group discussions (Table A11 and Figure 5); the reductions in discrimination caused by both combine approximately linearly ($p \in [0.83, 0.96]$). By contrast, there is weak evidence of a negative interaction effect between the *rights messaging* video and group discussions, so that the rights messaging video has no detectable effect on discrimination in the group-discussion arms ($p \in [0.66, 0.97]$). This may be because the content of the *rights messaging* video is very similar to the persuasive discourse in the discussion, therefore acting as a close substitute, whereas the *legal rights* video provides additional informational content.

The effect of informing participants about the legal rights of transgender people appears to be mediated by changes in perceived norms and perceived reliability. In line with the *expressive law hypothesis* (Benabou & Tirole, 2011; Sunstein, 1996), the videos have a significant effect on perceived descriptive norms of discrimination (Table A20). Participants predict that others will select transgender workers more, both in the wider community (2–3 p.p.), and in their group of 3 (4–6 p.p.). The videos also lead to small increases in whether a transgender worker is

deemed likely to complete the delivery (6 p.p., 8%, Table A21, column 3). By contrast, neither video has a detectable effect on attitudes, as measured by the list experiment or the questions on disapproval of discrimination (Table A21, columns 1-2).

4.3 Persistence after 2-9 weeks

To examine whether the effects of the discussion and the rights videos persist over the medium-run, I ran a follow-up survey when the delivery was carried out. This survey took place an average of 35 days after the initial survey (SD: 14 days). 95.7% of the sample were found,³⁰ and there was no evidence of differential attrition (Table A22). For the follow-up, discrimination was measured using 6 hypothetical hiring choices designed to be as similar as possible to the main hiring choices. All of these questions were asked individually and in private. The questions used a new set of worker photos and new types of grocery items.

The 3-person discussion led to reductions in discrimination on these hypothetical choices that were still present after 2-9 weeks (Table 3, panel A). Participants were approximately 4 p.p. more likely to select transgender workers in the hypothetical follow-up choices (p=0.03). Approximately 25% of the short-run effect thus remained after around 1 month. This is comparable to persuasion decay rates seen in the political science literature, such as Hill et al. (2013), who estimate that 10-15% of the persuasive effects of US TV political advertisements on voting remain after 30 days. By contrast, the videos about transgender rights did not lead to a detectable persistent effect on discrimination ($p \in [0.12, 0.51]$, Table 3, panel B).

Since the follow-up choices are hypothetical, the results are more vulnerable to concerns about experimenter demand effects and social desirability bias. In line with this concern, the control group discriminated less in the hypothetical follow-up survey than in the main survey (12.7 p.p., difference: 7.1 p.p., p<0.001).³¹ However, the probability that participants select transgender workers in the hypothetical follow-up does positively correlate with the probability in the incentivized outcome round of the main survey (ρ =0.21, p<0.001 in the *No discussion (private)* arm).³² The results therefore suggest that the large short-term effects of the discussion on discrimination may translate into medium-run effects, while the information about transgender rights was not sufficiently impactful to have a medium-run effect. This raises the possibility that even short interventions involving horizontal within-group communication could have persistent effects on behavior.

5 Mechanisms: Behavior during the discussion

To understand how the discussion encouraged people to discriminate less *after* the discussion, I first document evidence that participants exhibit very pro-trans behavior *during* the discussion.

Choices during the discussion (treatment round). The reduction in discrimination in the private choices *after* the discussion is mirrored by large reductions in discrimination *during*

 $^{^{30}}$ As prespecified, for analysis, I drop the 0.4% of the sample who were randomly selected to actually receive a delivery from a transgender worker.

³¹There is also a risk that participants from different treatment groups communicated with each other after the main survey. However, I find no evidence of geographical spillovers (Table A23).

³²This is about half as large as the correlation between treatment round and outcome round choices during the main survey (ρ =0.40, p<0.001).

Table 3: *Medium-run effects of discussions and videos on hypothetical hiring choices* (2-9 *weeks*)

Panel A: Effect of 3-person discussion (3-person discussion sample, phases 1 + 2)

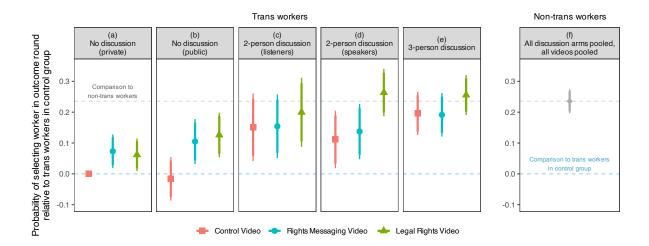
| | Chose worker in follow-up round (=1) | | Chose trans in follow-up round (=1) (pairs with trans only) |
|--|--------------------------------------|-----------------|---|
| | (1) | (2) | (3) |
| Worker is trans | -0.127*** | | |
| | (0.013)[<0.001] | | |
| 3-person discussion | -0.004 | -0.005 | 0.043** |
| | (0.011) [0.776] | (0.011) [0.631] | (0.019) [0.026] |
| Worker is trans \times 3-person discussion | 0.054*** | 0.048*** | |
| | (0.021) [<0.001] | (0.021) [0.001] | |
| Num. observations | 12780 | 12780 | 4254 |
| Num. participants | 2130 | 2130 | 2127 |
| Num. groups | 745 | 745 | 745 |
| Mean: no discussion (private), worker is non-trans | 0.62 | 0.62 | |
| Mean: no discussion (private), worker is trans | 0.49 | 0.49 | 0.49 |
| Controls | | X | X |
| Controls interacted with worker is trans | | X | |

Panel B: Effect of transgender rights videos (all participants)

| | Chose worker in follow-up round (=1) | | Chose trans in follow-up round (=1) (pairs with trans only) |
|---|--------------------------------------|-------------------|---|
| | (1) | (2) | (3) |
| Worker is trans | -0.121*** | | |
| | (0.015) [<0.001] | | |
| Rights messaging video | 0.003 | 0.003 | 0.015 |
| | (0.011) [0.781] | (0.011) [0.792] | (0.020) [0.447] |
| Legal rights video | -0.002 | -0.001 | 0.028 |
| | (0.011) [0.863] | (0.010) [0.951] | (0.019) [0.159] |
| Worker is trans \times Rights messaging video | 0.012 | 0.012 | |
| | (0.021) [0.506] | (0.021) $[0.524]$ | |
| Worker is trans \times Legal rights video | 0.029 | 0.028 | |
| | (0.021) [0.117] | (0.021) [0.106] | |
| Num. observations | 19 266 | 19 266 | 6416 |
| Num. participants | 3230 | 3230 | 3224 |
| Num. groups | 1134 | 1134 | 1133 |
| Mean: control video, worker is non-trans | 0.62 | 0.62 | |
| Mean: control video, worker is trans | 0.49 | 0.49 | 0.49 |
| Controls | | X | X |
| Controls interacted with worker is trans | | X | |

Notes: * p < 0.1, *** p < 0.05, *** p < 0.01. Standard errors are clustered at the group-of-3 level and are in parentheses. Randomization inference p-values are in brackets. Sample in panel A includes the 3-person discussion arm and the No discussion (private) arm, in both phases 1 and 2. Sample in panel B includes all participants. Controls in panel A include dummies for the rights videos, and controls in panel B include dummies for the discussion-arm treatments, as well as the other controls specified in Tables 1 and 2. In the follow-up survey, workers in a pair always had the same reliability score and offered the same number of items. Specification is otherwise the same as Tables 1 and 2.

Figure 5: Summary of results: effect of all interacted treatment arms on probability of selecting worker in the outcome round



Notes: Shows the probability of selecting a worker in the outcome round, relative to the probability of selecting a transgender worker in the *No discussion (private)*, *Control video* arm. Panels (a) to (e) show the probability of selecting a transgender worker in each treatment arm. Panel (f) shows the probability of selecting a non-transgender *alternative* worker, pooling all treatment arms. 95% confidence intervals are based on standard errors clustered at the group-of-3 level. Controls include stratum fixed effects; whether individual was randomized into being offered 3 deliveries or 1 delivery, or was not part of this randomization; whether the alternative worker was shown on the right; phase fixed-effects; relative number of items offered; relative reliability score; whether the relative reliability score was shown; and the controls selected by double LASSO (see Section G.9). Unit of observation is the participant × choice level.

the discussion. Participants were 20 p.p. more likely to select a transgender worker in the collective choices during the discussion than the private choices made by those in the *No discussion (private)* condition (Table A24, p<0.001). In these discussion choices, there was even *positive* discrimination in favor of transgender workers relative to non-transgender workers of around 11 p.p.³³ This suggests that participants persuade each other to discriminate less during the discussion, and that this spills over to later private choices.

Pro- and anti-trans statements in discussion. Participants communicated about transgender workers in a positive way. Enumerators observed the discussion and noted down (for each choice that involves a transgender worker) how many participants said something positive about the transgender worker, and how many said something negative about the transgender worker. Statements about transgender workers in the discussion were typically positive: participants were 5.7x more likely to say something positive about a transgender worker than to say something negative about them in the discussion (**Figure A25**).

³³Anti-trans discrimination is lower on average in the control conditions in the earlier treatment round compared to the later outcome round, with transgender workers being around 9 p.p. less likely to be chosen. This could be rationalized by a self-signaling model, in which some participants try to prove to themselves that they are a "good person" by selecting a transgender worker when they first see one, but do not feel the need to do so in later rounds.

6 Mechanisms: What is behind the effect of the discussion?

Having documented the main results and pro-trans behavior during the discussion, I now seek to understand *why* horizontal communication between privately discriminatory individuals led to strong reductions in discrimination. I examine three candidate mechanisms that could explain this dynamic:

- (1) *Correcting a misperceived norm*. Participants may initially overestimate how discriminatory their peers are. When they communicate, they realize that their peers are not as discriminatory as they thought, and so subsequently feel more comfortable selecting a transgender worker.
- (2) *Virtue signaling*. Participants want to *appear* to be a "good person", i.e., not to be discriminatory, in a group setting. They therefore act positively towards transgender workers in the discussion and in doing so encourage others to discriminate less afterwards.
- (3) *Persuasion and decision to speak up*. Participants change each others' preferences for selecting a transgender worker by sharing persuasive narratives. People who are more pro-trans are more vocal in discussions, leading groups to become overall less discriminatory.

Below, I document the evidence that channels (1) and (2) are not sufficient to explain the large effects of the discussion, whereas channel (3) is supported by the data and could explain large effects.

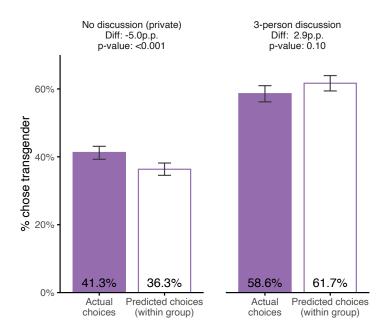
6.1 Correcting a misperceived norm

If participants initially overestimate how discriminatory their peers are, and if horizontal communication corrects that misperception, participants might feel more comfortable selecting a transgender worker after the discussion has finished.³⁴ Figure 6 examines this hypothesis by displaying participants' *within-group* predictions about others' private choices, and comparing them to the true probability of selecting a transgender worker. Participants made incentivized predictions of the private hiring choices of the other two people *in their group*. For each of the other two group members, they were asked to predict which option the other person chose for two pairs of delivery options (see Appendix G for more detail).

In line with the proposed channel, control participants underestimate the probability that their group members select a transgender worker by 5.0 p.p. (p<0.001), suggesting an initial overestimation of discrimination. However, a corrected misperception is not sufficient to explain the discussion's effects. While the discussion does stop participants overestimating discrimination, it also generates a large level-shift of roughly 20 p.p. in *both* the predictions and actual choices: people discriminate significantly less than would be the case if the control

³⁴This idea is motivated by evidence in other contexts showing that correcting misperceptions about discriminatory norms can reduce anti-minority behavior (Bursztyn, González, & Yanagizawa-Drott, 2020). Alternatively, if participants initially *underestimated* how discriminatory their peers were, and this misperception was not corrected in the discussion, they may have faced social pressure to discriminate less in the group discussion. Figure 6 shows that this does not fit the data.

Figure 6: Evidence of misperceptions: predictions within a group of 3 (pairs involving transgender workers only)



Notes: Sample includes all participants in the *3-person discussion* arm and the *No discussion (private)* arm, in both phases. Unit of observation is participant × prediction. Only choices that include a transgender photo are included. Hollow bars represent the probability that a participant predicts that their group-member selects a transgender delivery worker. The prediction was incentivized. Each participant made 2 predictions (one involving a transgender worker) for each of their 2 group members. The two predictions involving a transgender worker are included for analysis. Filled bars represent the actual probability that participants select a transgender worker in the outcome round (restricting to only choices for which another group member made a prediction).

group's misperceptions were simply corrected.³⁵ The control-group misperception was 5.0 p.p., and the total change in beliefs was 23.9 p.p. (Table A15, panel B, column 2). Thus, even under the very generous assumption that the post-discussion effect on discrimination was *solely* driven by changes in second-order beliefs, correcting the misperception would only account for 21% (bootstrap 95% CI: [8.9%, 32.5%]) of the discussion's treatment effect.³⁶ Thus, although correcting a misperceived norm might contribute to the discussion's impact, it is unlikely to account for the whole effect.³⁷

³⁵A second piece of evidence against the misperception channel is based on *No discussion (public)* participants, who were told the *public* choices of others in their group before making predictions about *private* choices. They also had their misperceptions corrected (Figure A26, estimate of misperception: −1.8 p.p., *p*=0.17), but the effect on discrimination in this arm was much smaller than the effect of the discussion (Table 4).

³⁶This back-of-the-envelope calculation also assumes that second-order beliefs translate *linearly* to post-discussion discrimination, and that beliefs correct precisely and do not overshoot.

³⁷Participants also made incentivized predictions about the choices of others in the study whom they did not know. The predicted probability of selecting a transgender worker increased by a modest 4.3 p.p. (8.2%) in the discussion arm (Table A15, panel B, column 1). However, these do not appear to mediate the effects on discrimination: controlling for within-group norms significantly attenuates the effect on discrimination, while controlling for community-wide norms does not (Table A27).

6.2 Virtue signaling

The virtue signaling channel proposes that participants have social image concerns, and so in group settings take pro-trans actions in order to not appear discriminatory (Bénabou & Tirole, 2006; DellaVigna et al., 2012; Bursztyn & Jensen, 2017). These pro-trans behaviors may persuade others to be less discriminatory after the discussion has ended.

Using the *No discussion (public)* arm, I test for virtue signaling by examining whether social image concerns alone can promote pro-trans choices in a group. Participants in this arm knew others would see their choices in the treatment round, but did not discuss those choices. If virtue signaling was driving behavior, we would therefore expect more pro-trans choices in this public setting.

Empirically, virtue signaling alone does not appear to be sufficient to explain the effects of the discussion. The *No discussion (public)* treatment did *not* make participants choose transgender workers more often in the treatment round on average (Table 4 column 1, p=0.83), implying that exogenously increasing social image concerns does not discourage participants from discriminating.³⁸ There were also only small or null effects on the *outcome* round (Table 4, column 2).

6.3 Persuasion

A third channel that could explain the effects of the discussion is that (i) people persuade each other to change their behavior with the narratives and justifications they share during the discussion, and that (ii) persuasive communication is predominantly in favor of transgender workers.

6.3.1 Effect of listening to discussion

To test whether participants were persuaded by what they heard in the discussion, I examine the effects on the *listener* in the 2-person discussion arm, who silently listened to two other participants taking part in a discussion. Listening led to large and significant reductions in subsequent private discrimination (13.3 p.p., p<0.001, Table 4). This effect is not significantly different from the effect of speaking in either the 2-person discussion (p=0.86) or the 3-person discussion (p=0.21). Since the listener was silent, they changed their private behavior solely based on being persuaded by the choices and justifications they heard from others in the discussion. The effect of the discussion therefore does not operate through self-persuasion or self-consistency channels, where active participation in the discussion is crucial for generating reductions in discrimination (Falk & Zimmermann, 2017; Schwardmann et al., 2022).

³⁸This was not because the treatment had no effect on behavior: participants within a group converged in their likelihood of selecting a transgender compared to the control group (p=0.06), suggesting that when choices were visible, participants tended to match the behavior of their group members (Table A28). Alternatively, one might think that pro-trans *communication* is a stronger virtue signal than pro-trans choices (for example, because there is more plausible deniability when making choices without having to verbally explain them). However, this hypothesis seems to be ruled out by the data. The *No discussion* (public) arm has no effect even when there is little plausible deniability for participants, namely, when transgender workers offer more items (β =0.01, p=0.82). I also cannot rule out that virtue signaling *in combination* with other mechanisms contributes to the discussion's effects, e.g., if pro-trans participants are initially more vocal for other reasons and subsequently induce other participants to virtue signal.

The implied *persuasion rate* is large: 29% of listeners who would not otherwise have chosen transgender workers change their behavior. This is at the high end of the values seen in the literature on persuasion (DellaVigna & Gentzkow, 2010). Moreover, the effects on listeners are persistent and apply when they are behaving in total privacy, providing further evidence in favor of persuasion. In the individual follow-up (when group members are very unlikely to be present) they are still 11 p.p. more likely to select a transgender worker (p<0.001, Table A29). The discussion also reduces listeners' discrimination even on a short-run outcome that is completely private (i.e., unobservable by neighbors) (see Section 7 and Table A30).

Table 4: *Effect of mechanism treatments*

| | Dep var: Chose trans (=1) (pairs with trans only) | | |
|--|---|------------------|--|
| | Treatment round | Outcome round | |
| | (1) | (2) | |
| No discussion (public), pooled | -0.004 | | |
| | (0.021) [0.882] | | |
| Observer (No discussion, public) | | 0.043* | |
| | | (0.026) [0.090] | |
| Non-observer (No discussion, public) | | 0.022 | |
| | | (0.031)[0.397] | |
| Speaker (2-person discussion) | 0.170*** | 0.131*** | |
| | (0.028) [<0.001] | (0.028) [<0.001] | |
| Listener (2-person discussion) | | 0.125*** | |
| | | (0.033) [<0.001] | |
| 3-person discussion | 0.210*** | 0.176*** | |
| | (0.033) [<0.001] | (0.031) [<0.001] | |
| Num. observations | 4432 | 4436 | |
| Num. participants | 2216 | 2218 | |
| Num. groups | 740 | 741 | |
| Outcome mean: no discuss (priv.), worker trans | 0.49 | 0.41 | |
| p(Public=Speaker) | 0.000 | | |
| p(Public=3-person discussion) | 0.000 | | |
| p(Speaker=3-person discussion) | 0.179 | 0.221 | |
| p(Observer=Non-observer) | | 0.493 | |
| p(Observer=Speaker) | | 0.005 | |
| p(Observer=Listener) | | 0.022 | |
| p(Observer=3-person discussion) | | 0.000 | |
| p(Speaker=Listener) | | 0.885 | |
| p(Listener=3-person discussion) | | 0.249 | |

Notes: * p < 0.1, *** p < 0.05, *** p < 0.01. Standard errors are clustered at the group-of-3 level and are in parentheses. Randomization inference p-values are in brackets. Sample includes all treatment arms in phase 2 of data collection. In column (1), the *Listeners* are excluded (since they only make choices after they have observed the discussion). The specification used is otherwise the same as Tables 1 and 2, columns (3). *No discussion (public), pooled* includes both *Observers* and *Non-observers*, since both these types are treated the same until after the treatment round.

6.3.2 Pro-trans participants are more vocal

Why did discriminatory participants persuade each other to be more *pro*-trans rather than more *anti*-trans? I here document suggestive evidence that a key driver was that pro-trans individuals in the discussion were more vocal, and therefore persuaded other group members to be more pro-trans. I use the private choices *after* the discussion as a proxy for pro-trans behavior and show that this is correlated with dominating the discussion of transgender workers (Table A31).³⁹ Each additional transgender worker selected in the private outcome round is associated with being 11 p.p. (32%, p=0.03) more likely to speak first when faced with a choice involving a transgender worker, and 15 p.p. (27%, p=0.02) more likely to be rated by enumerators as dominating the discussion when faced with a transgender worker. This association is *specific* to choices that involve a transgender worker; these same participants are not more likely to dominate when faced with non-transgender choices.

This implies that certain pro-trans participants, despite not being generally more talkative, act as pro-minority activists by *deciding* to speak up strongly in favor of transgender workers. Anti-trans participants, on the other hand, tend to stay silent, resulting in the highly pro-trans pattern of communication documented in Section 5 (e.g., statements about transgender workers were 5.7x more likely to be pro-trans than anti-trans). This is likely to be a key driver of the large persuasive effects in favor of transgender workers.

Model. Why do pro-trans participants speak up even when on average their peers are predominantly discriminatory? To make progress on this question, I develop a model to explain this behaviour and the conditions under which it could occur (see Appendix F). The model starts with the insight from social signaling theory that participants strive to fit in with their group when making observable choices in social settings (Asch, 1956; Bénabou & Tirole, 2006). This fits the observation that participants more closely match their group member's behavior in the *No discussion (public)* condition (Table A28). When no persuasion is possible, as in the standard model, the only way for a pro-trans individual to fit in with an anti-trans group is to discriminate. But when I extend the model to allow participants to *persuade* each other in a discussion, pro-trans people can also fit in with their group by persuading others to have pro-trans preferences. And because pro-trans people start off further from the existing discriminatory norm, they have a greater incentive to persuade others in their group. Under the right conditions, this incentive can outweigh the incentive to simply stay silent and conform to the existing anti-trans norm.

Furthermore, the model shows that there can be a "sweet spot" range where *only* the pro-trans participants argue in favour of selecting a transgender worker, and anti-trans participants stay silent. This sweet spot occurs when average levels of discrimination are not too strong (otherwise no-one is even privately pro-trans) and not too weak (otherwise pro-trans participants do

³⁹Since I did not collect baseline measures of discrimination (in order to reduce priming and experimenter demand effects), the evidence here should be taken as suggestive. However, under a reasonable monotonicity assumption, the post-discussion discrimination will correlate positively with baseline discrimination: as long as persuasion is not *too* strong, initially anti-trans participants are unlikely to become more pro-trans than those who started off as pro-trans from the beginning.

not have an incentive to persuade others; they are already in the majority).⁴⁰

The experiment was not designed to provide a conclusive test of this model. Nevertheless, the data are consistent with the model's prediction of a sweet spot where pro-trans participants speak up and anti-trans participants largely stay silent. For example, the 49% of discussions that involve pro-trans statements matches the 54% of groups in the control arm that have at least one strongly pro-trans individual (as measured by someone who selects a transgender worker twice in the outcome round).

6.3.3 Other suggestive evidence for persuasion mechanism

Amount of conversation. If participants were persuaded to choose transgender workers, we would expect *more conversation* to lead to less discrimination. The correlational evidence supports this: a 1 standard deviation increase in how much conversation there was about transgender workers (as rated by the enumerator) was correlated with listeners being 12 p.p. more likely to select a transgender worker (p=0.002).⁴¹

Pro-social reasoning. Participants were much more likely to use *pro-social reasoning* when discussing pairs that involve a transgender worker. This could underlie a form of *rhetorical asymmetry* (Schkade et al., 2002) in which it is easier to argue in favor of selecting transgender workers because one can leverage moral arguments, whereas arguing against selecting transgender workers is less persuasive.

When faced with a choice involving a transgender worker, participants were significantly more likely to cite pro-social rationales for their choices during the discussion (as per enumerator observations, see Figure A32, difference compared to non-transgender choices: 32.5 p.p., p<0.001). At the same time, they tended to downplay other factors such as items or other worker characteristics like age. Indeed, the transcript quotes that were *most* uniquely representative of transgender discussions according to semantic embeddings were "*They are transgender, therefore, they deserve an opportunity*" and "*We should give them equal rights too*". ⁴² Similarly, participants were especially likely to use words like "opportunity", "chance", and "rights" (see word cloud in Figure A33).

There is some correlational evidence that the shift towards pro-social reasoning may *persuade* others to discriminate less in the outcome round. First, the "listeners" in the 2-person discussion arm were 16 p.p. (p<0.001) more likely to choose transgender workers in the outcome round if they heard pro-social reasons in the discussion. Second, the increase in pro-social reasoning translates to participants' reported reasoning in the private outcome round. When participants

⁴⁰The model also allows for the opposite equilibrium to occur: when attitudes are in general more pro-trans, only the anti-trans participants speak up. This mimicks the idea of "backlash" that can occur when people fight back once attitudes become somewhat more progressive.

⁴¹This is not due to a correlation between overall conversation levels and selection of transgender workers: having more conversation about *non*-transgender workers was correlated *negatively* with selecting transgender workers.

⁴²The most representative quotes were calculated by: (i) extracting the embeddings of each quote from the transcript data using OpenAI's *embedding-3-small* model; (ii) separately calculating the mean embedding of discussions that do and don't involve transgender workers; (iii) taking the quote that maximizes the difference between cosine similarity with the average transgender discussion and the cosine similarity with the average non-transgender discussion. The second quote is the maximum that excludes an explicit mention of the word "transgender".

were asked why they made their outcome-round choices, those who had been involved in a discussion were 11 p.p. (24%) more likely than the control group to cite pro-social reasons for their choices (p=0.01).

Disagreement. In line with the claim that the arguments made about transgender workers are more persuasive than those made about non-transgender workers, I find that groups are less likely to *disagree* when discussing transgender workers. Research assistants coded whether, during a discussion, some participants disagreed by arguing for opposing options. For choices involving a transgender worker, only 16% disagreed (compared to 21% for non-transgender pairs, *p* of difference=0.04), possibly indicating more persuasive arguments.

Attitudes. The results on measures of attitudes helps inform the nature of the persuasion that occurs in the discussion. I find that self-reported disapproval of discrimination is high, even in the control group. Participants were presented with two scenarios depicting instances of discrimination against transgender individuals and were asked whether the discriminator's actions were acceptable or wrong. The probability of saying that discrimination was wrong was already high in the control group (92.8%), and increased slightly in the discussion arm (94.4%, *p* of difference: 0.04, effect size: 0.07 SD).⁴³ Given this small difference, it seems more likely that participants are predominantly being persuaded by pro-trans participants to *act in accordance with their moral beliefs* by not discriminating, rather than being persuaded to change their broader attitudes towards transgender workers. For example, they might be persuaded that not selecting a transgender worker is a form of discrimination that violates their belief in equality. This mechanism is in line with evidence from psychology that suggests that persuasion is particularly effective when it increases the coherence of our beliefs (see e.g., Mercier, 2020, Ch. 4).

7 Alternative mechanisms

In this section, I document evidence against a number of other mechanisms that might underlie the treatment effect of the discussion and the rights videos.

Other photo characteristics. If the transgender worker photos were observably different from non-transgender photos, this could have driven some of the treatment effects. For example, if transgender workers looked *poorer*, the discussion's effect might be driven by changing preferences for hiring low-income workers. To evaluate this concern, I used a separate sample of 500 online respondents from Tamil Nadu to rate the characteristics of a set of 30 photos used in the study. Participants rated photos in terms of perceived income, religion, age, caste, education level, and how neatly workers were dressed. They also rated how comfortable they would be talking to the worker, how unsafe they would feel having the worker in their home, how worried they would be if the worker spoke to their family, and how unhappy their spouse would be if the participant spoke to the worker. There were substantial differences in

⁴³I also examine a double list experiment (Droitcour et al., 2004; Glynn, 2013) that preserves anonymity of responses. It measured the proportion of people who agreed with the statement "In general, if I see a transgender person, I walk away." (see Appendix G.5). 20% of the control group agreed with the anti-trans statement, and the discussion did not have a significant effect on the proportion of people who agreed with the sensitive anti-transgender statement in the list experiment (Table A15, panel A, column 1).

the perceived characteristics of transgender workers compared to non-transgender workers — e.g., 28% of transgender photos were rated as being very likely to come from a Scheduled Caste, compared to only 19-20% for male and female photos. However, after controlling for the perceived characteristics of the worker photo, the results do not change qualitatively: the discussion still reduces discrimination by an estimated 20 p.p. (Table A34). This suggests that the treatment effects are driven by changes in preferences for selecting transgender workers *per se*, rather than by changes in preferences for any correlated characteristics such as caste or age.

Social image concerns that continue in the outcome round. Even when participants made hiring choices in private in the outcome round (without their neighbors listening), their choices may have been affected by social image concerns. Knowing that their neighbors might see who delivered groceries to their home, they might choose a transgender worker to signal that they were non-discriminatory to their neighbors. To assess whether the treatment effects remained when shutting down this channel, I use a series of supplementary hiring choices. These *private grocery pick-up* choices (detailed in Appendix G.7) were designed to be more robustly private than the main outcome in two ways. First, participants had to pick up grocery items from the team office instead of receiving the delivery at home, so that neighbors would not know which worker was chosen. Second, I adjusted the elicitation process so that the participants' responses were hidden from the surveyor giving the interview.

The 3-person discussion still reduced discrimination for the private grocery pick-up choices (Table A30).⁴⁴ The discussion treatment effect on this outcome is large, although slightly smaller in magnitude than the main hiring outcome (11.7 p.p., p0.00). The *legal rights* video also reduces discrimination significantly, with a similar magnitude to the main outcome (9 p.p., p<0.001). Taken together, the results suggest that social image concerns *after* the discussion has ended are not sufficient to explain the measured treatment effects, although I cannot rule out that such concerns play some role.

Contemplation. Discussions may change people's hiring choices by making them think more carefully about their choices, or by allowing them to override an automatic discriminatory response (Devine, 1989; Devine & Monteith, 1993; Plant & Devine, 2009; Devine et al., 2012). There is some evidence for such increased contemplation. Discussion participants take on average 2.2 seconds (27%) longer in the individual outcome-round choices, and are *less* likely to select a dominated option in the outcome round if they have been in a group discussion (p=0.02, Table A13, column 1), suggesting they are being more attentive. However, it is unlikely that this drives the treatment effects on discrimination, since longer response times are not correlated with being more likely to select a transgender worker (p=0.43).

Experimenter demand effects. If participants wanted to please the surveyors or researchers, then those who correctly guessed the purpose of the study may have discriminated less against transgender workers (de Quidt et al., 2018). To measure this, we asked respondents to report

 $[\]overline{^{44}}$ Discrimination in the *No discussion (private)* arm was stronger for these private outcomes than for the main hiring elicitation (29.1 p.p., p<0.001). The more extreme discrimination may come from a perception of increased intensity of social contact between the participant and the chosen worker: the participant was told they would have to speak on the phone to the worker and then organize a time to come to the office *alone* and speak to them for 15 minutes.

their beliefs about the purpose of the study twice during the main survey (immediately after the hiring choices, and again at the very end of the session). I classify people as having correctly guessed the study's purpose if they mentioned transgender people. I find no evidence that experimenter demand effects confound the main treatment effects. 8% of participants correctly guess the purpose of the study after the main hiring round, and 12% correctly guess it by the end of the survey. However, discussion participants are no more likely to guess the purpose of the study at either stage than the control participants (Table A35, columns 2 and 3), and there is no detectable difference in the treatment effects for people that do and do not correctly guess the study purpose (Table A36, columns 1 and 2). While the rights videos did increase the likelihood of a participant correctly guessing the purpose of the experiment from 5% to 10% (p<0.001), those who correctly guessed did not drive the reductions in discrimination seen in the discussion groups (Table A37, columns 1 and 2). These tests do not fully rule out *subconscious* demand effects, but the *Legal rights video* likely represents the upper bound on such demand effects, and has a substantially smaller treatment effect than the 3-person discussion, suggesting that the discussion's effects are not driven by experimenter demand.

Social desirability bias. To measure a participant's propensity to give socially desirable answers, at baseline I elicited a shortened version of the Crowne & Marlowe (1960) module, which has been used elsewhere in India for a similar purpose (Dhar et al., 2022). The questions ask whether the respondent has a number of "too good to be true" traits (see Appendix G.3). I find no evidence that the results are driven by a participant's desire to give socially desirable answers to the enumerator. The treatment effects of the discussion and the rights videos are not significantly larger for individuals with an above-median social desirability score (Table A36, column 3; Table A37, column 3).

Salience. Simply increasing the salience of the idea of being transgender does not appear to be the key driver of the treatment effects. To measure this, I included a recall task in which participants have to restate as many items as possible from two lists of items, one of which includes the word "transgender". The probability of recalling the word transgender, conditional on the number of other items recalled, is used to measure the salience of the idea of being transgender. Salience actually decreases in the 3-person discussion arm (Table A35, column 1), and the effect on discrimination is not significantly stronger for participants who remembered the word transgender (Table A36, column 4).

Cheap talk. To examine the robustness of the results to variation in the stakes, for a subsample of 582 individuals in phase 1 of data collection, I cross-randomized whether the participants were (truthfully) told that they would receive 1 delivery (N=288) or 3 deliveries (N=294) from the *same* worker. If the results were driven by experimenter demand effects, or by social image benefits that outweigh the cost of a *single* interaction with a trans worker, then receiving 3 deliveries would reduce the treatment effect of the discussion. While the people who are offered 3 deliveries discriminate more on average, the reduction in discrimination due to the discussion is still large and robust in the 3-delivery case (Table A38, 14 p.p., p=0.013), and the interaction between the treatment effect and the number of deliveries is close to 0 and insignificant (p=0.79). The main effects of the discussion are therefore unlikely to be driven by

the relatively low stakes of a single interaction.

Other mechanisms underlying the discussion. Several other features of the process differ between participants involved in a discussion and those that select individually.⁴⁵ However, these features cannot explain the entire effects of the discussions, because they are also shared by the *non-observers* in the *No discussion (public)* arm, who are not significantly more likely to select a transgender worker in the outcome round.

8 Conclusion

Involving majority-group members in a group discussion and hiring decision can sharply reduce discrimination against transgender people in a real-stakes hiring decision. Even though the discussion I evaluate lasts only 10 minutes, it also has impacts on medium-run choices. My results act as a proof-of-concept that the horizontal communication that naturally arises when discussing a minority can lead to large reductions in discrimination. I also show that top-down communication about the legal rights of a minority can significantly reduce discrimination in the short-run, although the effects are substantially smaller. These insights should be added to our understanding of how social change can occur, going beyond the current focus on social contact between in-groups and out-groups.

I find that discriminators persuade each other to discriminate less, which contrasts to previous literature documenting that discussions tend to reinforce preexisting prejudice (e.g., Myers & Bishop, 1970). Understanding why there is such a large pro-minority shift in this context is therefore crucial. I document the important role of persuasion, driven in particular by pro-trans "activists" who speak up against discrimination using moral arguments. But given the specificity of my study on the transgender community in India, evaluating whether such mechanisms apply in other contexts would be valuable. For example, research on some other stigmatized groups — such as those experiencing homelessness, poverty, or disability — has shown that sympathy, pity, and guilt can motivate supportive actions, even while coexisting with stigmatizing attitudes (e.g., O'Driscoll & Feather, 1985; Iyer et al., 2003; Mallett et al., 2008; Harth et al., 2008; Thomas et al., 2009; Tsai et al., 2017; Lantos et al., 2020; Dull et al., 2021). Horizontal communication could be particularly effective in these areas. Conversely, horizontal communication is likely to be less effective when anti-minority attitudes are very deep-set, or when people are being asked to engage in pro-minority actions that are significantly more costly. Further research could also examine the effects of horizontal communication outside the realm of discrimination, for example on political views or attitudes towards climate change.

It will also be important to build policies based on the insight that in-group communication can reduce discrimination under the right circumstances. First, future research could design and evaluate policies that create discussions at scale to change attitudes towards minorities. This builds on previous work showing that one can change discriminatory attitudes by running

⁴⁵These differences include: (i) the group setting, which may affect participants' mood or pro-sociality, or give them a sense of "safety in numbers"; (ii) the icebreaker discussion, which may relax them or make them less suspicious; (iii) being shown the worker profiles on paper sheets instead of on the enumerator's tablet; and (iv) the longer delay between the treatment round and the outcome round, resulting from the transition from a common group space to a private space.

discussion-based interventions in schools (Dhar et al., 2022), or by door-to-door canvassing (Kalla & Broockman, 2020; Broockman & Kalla, 2016). An important caveat to my results is that the short 10-minute discussion in my study generates relatively small medium-run impacts on discrimination. Policies likely require more intensive and repeated interventions to have larger and longer-run effects.

Second, the importance of persuasive "activists" or "positive deviants" suggests a more directed policy approach. Instead of letting communication occur organically (which risks generating a negative effect if anti-minority participants happen to be more vocal), it may be possible to amplify the voice of pro-social actors within a network by identifying them and training them to change others' behavior. This approach has shown promise in addressing a different harmful norm—the taboo surrounding menstruation (Macours et al., 2024).

Finally, my results suggest that under the right conditions, groups discriminate much less than individuals. This implies that in high-stakes decisions where discrimination might take place (in hiring, housing, college admissions, etc.), it may be especially important to design a decision environment that promotes fair decision-making. Future work could investigate how encouraging *collective* hiring choices can reduce discrimination, and further explore the role of vocal advocates for equality, building on existing work that has examined the effect of different compositions of selection committees (e.g., M. F. Bagues & Esteve-Volart, 2010; M. Bagues et al., 2017).

References

- Abbate, N., Berniell, I., Coleff, J., Laguinge, L., Machelett, M., Marchionni, M., ... Pinto, M. F. (2023). Discrimination Against Gay and Transgender People in Latin America: A Correspondence Study in the Rental Housing Market.
- Agoramoorthy, G., & Hsu, M. J. (2015, August). Living on the Societal Edge: India's Transgender Realities. *Journal of Religion and Health*, 54(4), 1451–1459. doi: 10.1007/s10943-014-9987-z
- Aigner, D. J., & Cain, G. G. (1977, January). Statistical Theories of Discrimination in Labor Markets. *ILR Review*, 30(2), 175–187. doi: 10.1177/001979397703000204
- Aksoy, C. G., Carpenter, C. S., De Haas, R., Dolls, M., & Windsteiger, L. (2021). Reducing Sexual-Orientation Discrimination: Experimental Evidence from Basic Information Treatments. *SSRN Electronic Journal*. doi: 10.2139/ssrn.3995522
- Aksoy, C. G., Carpenter, C. S., De Haas, R., & Tran, K. D. (2020, May). Do laws shape attitudes? Evidence from same-sex relationship recognition policies in Europe. *European Economic Review*, 124, 103399. doi: 10.1016/j.euroecorev.2020.103399
- Allport, G. W. (1954). The nature of prejudice. Oxford, England: Addison-Wesley.
- Anderson, M. L. (2008, December). Multiple Inference and Gender Differences in the Effects of Early Intervention: A Reevaluation of the Abecedarian, Perry Preschool, and Early Training Projects. *Journal of the American Statistical Association*, 103(484), 1481–1495. doi: 10.1198/016214508000000841
- Andrew, A., Krutikova, S., Smarrelli, G., & Verma, H. (2022, September). *Gender norms, violence and adolescent girls' trajectories: Evidence from a field experiment in India* (Tech. Rep.). The IFS. doi: 10.1920/wp.ifs.2022.4122
- Angerer, S., Waibel, C., & Stummer, H. (2018, January). Discrimination in Health Care: A Field Experiment on the Impact of Patients' Socio-Economic Status on Access to Care (SSRN Scholarly Paper No. 3036000). Rochester, NY. doi: 10.2139/ssrn.3036000
- Arrow, K. J. (1973, July). Higher education as a filter. *Journal of Public Economics*, 2(3), 193–216. doi: 10.1016/0047-2727(73)90013-3
- Asch, S. E. (1956). Studies of independence and conformity: I. A minority of one against a unanimous majority. *Psychological Monographs: General and Applied*, 70(9), 1–70. doi: 10.1037/h0093718
- Ashraf, N., Bandiera, O., Minni, V., & Quintas-Martínez, V. (2022). Gender Roles and the Misallocation of Labour Across Countries.
- Ashraf, N., Bau, N., Low, C., & McGinn, K. (2020). Negotiating a Better Future: How Interpersonal Skills Facilitate Intergenerational Investment*. *The Quarterly Journal of Economics*. doi: 10.1093/qje/qjz039
- Ashraf, N., Field, E., & Lee, J. (2014, July). Household Bargaining and Excess Fertility: An Experimental Study in Zambia. *American Economic Review*, 104(7), 2210–2237. doi: 10.1257/aer.104.7.2210
- Baba, R., & Sogani, R. (2018, June). Transgender Health and Healthcare in India: A Review..
- Badgett, M. V. L. (2014). The economic cost of stigma and the exclusion of LGBT people: A case study of India.
- Badgett, M. V. L., Carpenter, C. S., Lee, M. J., & Sansone, D. (in press). A Review of the Economics of Sexual Orientation and Gender Identity. *Journal of Economic Literature*. doi: 10.1257/jel.20231668
- Badgett, M. V. L., Carpenter, C. S., & Sansone, D. (2021, May). LGBTQ Economics. *Journal of Economic Perspectives*, 35(2), 141–170. doi: 10.1257/jep.35.2.141
- Badgett, M. V. L., Waaldijk, K., & Rodgers, Y. v. d. M. (2019, August). The relationship between LGBT inclusion and economic development: Macro-level evidence. *World Development*, 120, 1–14. doi: 10.1016/j.worlddev.2019.03.011
- Bagues, M., Sylos-Labini, M., & Zinovyeva, N. (2017, April). Does the Gender Composition of Scientific Committees Matter? *American Economic Review*, 107(4), 1207–1238. doi: 10.1257/aer.20151211
- Bagues, M. F., & Esteve-Volart, B. (2010, October). Can Gender Parity Break the Glass Ceiling? Evidence from a Repeated Randomized Experiment. *Review of Economic Studies*, 77(4), 1301–1328. doi: 10.1111/j.1467-937X.2009 .00601.x
- Baland, J.-m., & Ziparo, R. (2018). *Intra-Household Bargaining in Poor Countries* (Vol. 1). Oxford University Press. doi: 10.1093/oso/9780198829591.003.0004
- Banerjee, A., La Ferrara, E., & Orozco-Olvera, V. H. (2019). The Entertaining Way to Behavioral Change: Fighting HIV with MTV. *NBER Working Paper*(26096).
- Beaman, L., Chattopadhyay, R., Duflo, E., Pande, R., & Topalova, P. (2009, November). Powerful Women: Does Exposure Reduce Bias?*. *The Quarterly Journal of Economics*, 124(4), 1497–1540. doi: 10.1162/qjec.2009.124.4.1497
- Becker, G. S. (1957). The Economics of Discrimination (d. edition, Ed.). Chicago, IL: University of Chicago Press.

- Belloni, A., Chernozhukov, V., & Hansen, C. (2014, April). Inference on Treatment Effects after Selection among High-Dimensional Controls. *The Review of Economic Studies*, 81(2), 608–650. doi: 10.1093/restud/rdt044
- Bénabou, R., Falk, A., & Tirole, J. (2020). Narratives, Imperatives, and Moral Persuasion., 56.
- Bénabou, R., & Tirole, J. (2006). Incentives and Prosocial Behavior. The American Economic Review, 96(5), 35.
- Benabou, R., & Tirole, J. (2011, November). *Laws and Norms* (Tech. Rep. No. w17579). Cambridge, MA: National Bureau of Economic Research. doi: 10.3386/w17579
- Bertrand, M., & Duflo, E. (2017). Field Experiments on Discrimination. In *Handbook of Economic Field Experiments* (Vol. 1, pp. 309–393). Elsevier. doi: 10.1016/bs.hefe.2016.08.004
- Bohren, J. A., Haggag, K., Imas, A., & Pope, D. G. (2023, September). Inaccurate Statistical Discrimination: An Identification Problem. *The Review of Economics and Statistics*, 1–45. doi: 10.1162/rest_a_01367
- Boisjoly, J., Duncan, G. J., Kremer, M., Levy, D. M., & Eccles, J. (2006, December). Empathy or Antipathy? The Impact of Diversity. *American Economic Review*, 96(5), 1890–1905. doi: 10.1257/aer.96.5.1890
- Braghieri, L. (2021). Political Correctness, Social Image, and Information Transmission. doi: 10.1257/rct.5063-1.1
- Broockman, D., & Kalla, J. (2016, April). Durably reducing transphobia: A field experiment on door-to-door canvassing. *Science*, 352(6282), 220–224. doi: 10.1126/science.aad9713
- Burn, I. (2020, May). The Relationship between Prejudice and Wage Penalties for Gay Men in the United States. *ILR Review*, 73(3), 650–675. doi: 10.1177/0019793919864891
- Bursztyn, L., Chaney, T., Hassan, T. A., & Rao, A. (2024, February). The Immigrant Next Door. *American Economic Review*, 114(2), 348–384. doi: 10.1257/aer.20220376
- Bursztyn, L., Egorov, G., & Fiorin, S. (2020, November). From Extreme to Mainstream: The Erosion of Social Norms. *American Economic Review*, 110(11), 3522–3548. doi: 10.1257/aer.20171175
- Bursztyn, L., Egorov, G., Haaland, I., Rao, A., & Roth, C. (2023, January). Justifying Dissent. *The Quarterly Journal of Economics*, qjad007. doi: 10.1093/qje/qjad007
- Bursztyn, L., González, A. L., & Yanagizawa-Drott, D. (2020, October). Misperceived Social Norms: Women Working Outside the Home in Saudi Arabia. *American Economic Review*, 110(10), 2997–3029. doi: 10.1257/aer.20180975
- Bursztyn, L., & Jensen, R. (2017). Social Image and Economic Behavior in the Field: Identifying, Understanding, and Shaping Social Pressure. *Annual Review of Economics*, 9(1), 131–153. doi: 10.1146/annurev-economics-063016 -103625
- Button, P., Dils, E., Harrell, B., Fumarco, L., & Schwegman, D. (2020, December). *Gender Identity, Race, and Ethnicity Discrimination in Access to Mental Health Care: Preliminary Evidence from a Multi-Wave Audit Field Experiment* (Tech. Rep. No. w28164). Cambridge, MA: National Bureau of Economic Research. doi: 10.3386/w28164
- Carpenter, C. S., Eppink, S. T., & Gonzales, G. (2020, May). Transgender Status, Gender Identity, and Socioeconomic Outcomes in the United States. *ILR Review*, 73(3), 573–599. doi: 10.1177/0019793920902776
- Chakrapani, V., Babu, P., & Ebenezer, T. (2004, June). Hijras in sex work face discrimination in the Indian health-care system..
- Chakrapani, V., Newman, P. A., Shunmugam, M., & Dubrow, R. (2011, December). Barriers to free antiretroviral treatment access among kothi-identified men who have sex with men and aravanis (transgender women) in Chennai, India. *AIDS Care*, 23(12), 1687–1694. doi: 10.1080/09540121.2011.582076
- Charles, K. K., & Guryan, J. (2008, October). Prejudice and Wages: An Empirical Assessment of Becker's The Economics of Discrimination. *Journal of Political Economy*, 116(5), 773–809. doi: 10.1086/593073
- Chen, D. L., & Yeh, S. (2014, August). The construction of morals. *Journal of Economic Behavior & Organization*, 104, 84–105. doi: 10.1016/j.jebo.2013.10.013
- Chingwete, A., Richmond, S., & Alpin, C. (2014). Support for African women's equality rises. *Afrobarometer Policy Paper* #8.
- Christensen, P., & Timmins, C. (2023, November). The Damages and Distortions from Discrimination in the Rental Housing Market*. *The Quarterly Journal of Economics*, 138(4), 2505–2557. doi: 10.1093/qje/qjad029
- Chuang, E., Dupas, P., Huillery, E., & Seban, J. (2021, January). Sex, lies, and measurement: Consistency tests for indirect response survey methods. *Journal of Development Economics*, 148, 102582. doi: 10.1016/j.jdeveco.2020.102582
- Corno, L., La Ferrara, E., & Burns, J. (2022, December). Interaction, Stereotypes, and Performance: Evidence from South Africa. *American Economic Review*, 112(12), 3848–3875. doi: 10.1257/aer.20181805

- Crandall, C. S., Eshleman, A., & O'Brien, L. (2002, March). Social norms and the expression and suppression of prejudice: The struggle for internalization. *Journal of Personality and Social Psychology*, 82(3), 359–378.
- Crowne, D. P., & Marlowe, D. (1960). Marlowe-Crowne social desirability scale. Journal of Consulting Psychology.
- de Quidt, J., Haushofer, J., & Roth, C. (2018, November). Measuring and Bounding Experimenter Demand. American Economic Review, 108(11), 3266–3302. doi: 10.1257/aer.20171330
- Delhi, U. N. (2018). Experiences of bullying in schools: A survey among sexual/gender minority youth in Tamil Nadu (Tech. Rep.).
- Della Vigna, S., & Gentzkow, M. (2010). Persuasion: Empirical Evidence. *Annual Review of Economics*, 2(1), 643–669. doi: 10.1146/annurev.economics.102308.124309
- DellaVigna, S., List, J. A., & Malmendier, U. (2012, February). Testing for Altruism and Social Pressure in Charitable Giving. *The Quarterly Journal of Economics*, 127(1), 1–56. doi: 10.1093/qje/qjr050
- Devine, P. (1989, January). Stereotypes and prejudice: Their automatic and controlled components. *Journal of Personality and Social Psychology*, 56(1), 5–18. doi: 10.1037/0022-3514.56.1.5
- Devine, P., Forscher, P. S., Austin, A. J., & Cox, W. T. (2012, November). Long-term reduction in implicit race bias: A prejudice habit-breaking intervention. *Journal of Experimental Social Psychology*, 48(6), 1267–1278. doi: 10.1016/j.jesp.2012.06.003
- Devine, P., & Monteith, M. (1993, December). The Role of Discrepancy-Associated Affect in Prejudice Reduction. doi: 10.1016/B978-0-08-088579-7.50018-1
- Dhar, D., Jain, T., & Jayachandran, S. (2022, March). Reshaping Adolescents' Gender Attitudes: Evidence from a School-Based Experiment in India. *American Economic Review*, 112(3), 899–927. doi: 10.1257/aer.20201112
- Dixit, V., Garg, B., Mehta, N., Kaur, H., & Malhotra, R. (2023, April). The Third Gender in a Third World Country: Major Concerns and the "AIIMS Initiative". *Journal of Human Rights and Social Work*, 1–6. doi: 10.1007/s41134-023-00238-3
- Droitcour, J., Caspar, R. A., Hubbard, M. L., Parsley, T. L., Visscher, W., & Ezzati, T. M. (2004). The item count technique as a method of indirect questioning: A review of its development and a case study application. *Measurement errors in surveys*, 185–210.
- Drydakis, N. (2022, April). Sexual orientation and earnings: A meta-analysis 2012–2020. *Journal of Population Economics*, 35(2), 409–440. doi: 10.1007/s00148-021-00862-1
- Dull, B. D., Hoyt, L. T., Grzanka, P. R., & Zeiders, K. H. (2021, June). Can White Guilt Motivate Action? The Role of Civic Beliefs. *Journal of Youth and Adolescence*, 50(6), 1081–1097. doi: 10.1007/s10964-021-01401-7
- Falk, A., & Zimmermann, F. (2017, July). Consistency as a Signal of Skills. *Management Science*, 63(7), 2197–2210. doi: 10.1287/mnsc.2016.2459
- Fernández, R. (2013, February). Cultural Change as Learning: The Evolution of Female Labor Force Participation over a Century. *American Economic Review*, 103(1), 472–500. doi: 10.1257/aer.103.1.472
- Fernández, R., Parsa, S., & Viarengo, M. (2019). Coming out in America: AIDS, Politics, and Cultural Change., 65.
- Flores, A. R. (2015, July). Attitudes toward transgender rights: Perceived knowledge and secondary interpersonal contact. *Politics, Groups, and Identities*, *3*(3), 398–416. doi: 10.1080/21565503.2015.1050414
- Folke, O., & Rickne, J. (2022, November). Sexual Harassment and Gender Inequality in the Labor Market*. *The Quarterly Journal of Economics*, 137(4), 2163–2212. doi: 10.1093/qje/qjac018
- Funk, P. (2007, April). Is There An Expressive Function of Law? An Empirical Analysis of Voting Laws with Symbolic Fines. *American Law and Economics Review*, 9(1), 135–159. doi: 10.1093/aler/ahm002
- Galbiati, R., Henry, E., Jacquemet, N., & Lobeck, M. (2020). How Laws Affect the Perception of Norms: Empirical Evidence from the Lockdown. *SSRN Electronic Journal*. doi: 10.2139/ssrn.3684710
- Ganju, D., & Saggurti, N. (2017, August). Stigma, violence and HIV vulnerability among transgender persons in sex work in Maharashtra, India. *Culture, Health & Sexuality*, 19(8), 903–917. doi: 10.1080/13691058.2016.1271141
- Ghosh, A. (2022). Religious Divisions and Production Technology: Experimental Evidence from India. *SSRN Electronic Journal*. doi: 10.2139/ssrn.4188354
- Glover, D., Pallais, A., & Pariente, W. (2017, August). Discrimination as a Self-Fulfilling Prophecy: Evidence from French Grocery Stores*. *The Quarterly Journal of Economics*, 132(3), 1219–1260. doi: 10.1093/qje/qjx006
- Glynn, A. N. (2013, January). What Can We Learn with Statistical Truth Serum?: Design and Analysis of the List Experiment. *Public Opinion Quarterly*, 77(S1), 159–172. doi: 10.1093/poq/nfs070
- Golman, R. (2022, July). *Acceptable Discourse: Social Norms of Beliefs and Opinions* (SSRN Scholarly Paper No. 4160955). Rochester, NY. doi: 10.2139/ssrn.4160955

- Gómez, Á., Tropp, L. R., Vázquez, A., Voci, A., & Hewstone, M. (2018, May). Depersonalized extended contact and injunctive norms about cross-group friendship impact intergroup orientations. *Journal of Experimental Social Psychology*, 76, 356–370. doi: 10.1016/j.jesp.2018.02.010
- Granberg, M., Andersson, P. A., & Ahmed, A. (2020, August). Hiring Discrimination Against Transgender People: Evidence from a Field Experiment. *Labour Economics*, 65, 101860. doi: 10.1016/j.labeco.2020.101860
- Gulesci, S., Lombardi, M., & Ramos, A. (2023). Telenovelas and Attitudes toward the LGBTIQ Community in Latin America.
- Harth, N. S., Kessler, T., & Leach, C. W. (2008, January). Advantaged group's emotional reactions to intergroup inequality: The dynamics of pride, guilt, and sympathy. *Personality & Social Psychology Bulletin*, 34(1), 115–129. doi: 10.1177/0146167207309193
- Hedegaard, M. S., & Tyran, J.-R. (2018, January). The Price of Prejudice. *American Economic Journal: Applied Economics*, 10(1), 40–63. doi: 10.1257/app.20150241
- Heuser, S., & Stötzer, L. S. (2022). The Effects of In-Person Conversations on Polarization: Evidence from a Quasi-Experiment.
- Hill, S. J., Lo, J., Vavreck, L., & Zaller, J. (2013, October). How Quickly We Forget: The Duration of Persuasion Effects From Mass Communication. *Political Communication*, 30(4), 521–547. doi: 10.1080/10584609.2013.828143
- Hjort, J. (2014, November). Ethnic Divisions and Production in Firms*. *The Quarterly Journal of Economics*, 129(4), 1899–1946. doi: 10.1093/qje/qju028
- Hsieh, C.-T., Hurst, E., Jones, C. I., & Klenow, P. J. (2019). The Allocation of Talent and U.S. Economic Growth. *Econometrica*, 87(5), 1439–1474. doi: 10.3982/ECTA11427
- Huang, Y., & Ho, Y. (2023). Breaking the Spiral of Silence.
- IPSOS. (2018, January). *Global Attitudes Toward Transgender People*. https://www.ipsos.com/en/global-attitudes-toward-transgender-people.
- Iyer, A., Leach, C. W., & Crosby, F. J. (2003, January). White guilt and racial compensation: The benefits and limits of self-focus. *Personality & Social Psychology Bulletin*, 29(1), 117–129. doi: 10.1177/0146167202238377
- Jackson, M. O. (2011). An Overview of Social Networks and Economic Applications. In *Handbook of Social Economics* (Vol. 1, pp. 511–585). Elsevier. doi: 10.1016/B978-0-444-53187-2.00012-7
- Jaffrey, Z. (1996). The invisibles: A tale of the eunuchs of India. Pantheon Books New York.
- Jayachandran, S. (2021, September). Social Norms as a Barrier to Women's Employment in Developing Countries. *IMF Economic Review*, 69(3), 576–595. doi: 10.1057/s41308-021-00140-w
- John, A., & Orkin, K. (2022, June). Can Simple Psychological Interventions Increase Preventive Health Investment? Journal of the European Economic Association, 20(3), 1001–1047. doi: 10.1093/jeea/jvab052
- Kalla, J. L., & Broockman, D. E. (2020, May). Reducing Exclusionary Attitudes through Interpersonal Conversation: Evidence from Three Field Experiments. *American Political Science Review*, 114(2), 410–425. doi: 10.1017/S0003055419000923
- Kalra, G. (2012, August). Hijras: The unique transgender culture of India. *International Journal of Culture and Mental Health*, 5(2), 121–126. doi: 10.1080/17542863.2011.570915
- Kamenica, E., & Gentzkow, M. (2011, October). Bayesian Persuasion. *American Economic Review*, 101(6), 2590–2615. doi: 10.1257/aer.101.6.2590
- Kerala Development Society. (2017). Study on human rights of transgender as a third gender. *The National Human Rights Commission*.
- Klawitter, M. (2015, January). Meta-Analysis of the Effects of Sexual Orientation on Earnings. *Industrial Relations: A Journal of Economy and Society*, 54(1), 4–32. doi: 10.1111/irel.12075
- Kumar, G., Suguna, A., Suryawanshi, D. M., Surekha, A., Rajaseharan, D., & Gunasekaran, K. (2022, November). Exploring the discrimination and stigma faced by transgender in Chennai city–A community-based qualitative study. *Journal of Family Medicine and Primary Care*, 11(11), 7060–7063. doi: 10.4103/jfmpc.jfmpc_1037_22
- Kuran, T. (1987, September). Preference Falsification, Policy Continuity and Collective Conservatism. *The Economic Journal*, 97(387), 642. doi: 10.2307/2232928
- Kuran, T. (1991). Now out of never: The element of surprise in the East European revolution of 1989. *World politics*, 44(1), 7–48.
- Kuran, T. (1997). *Private Truths, Public Lies: The Social Consequences of Preference Falsification*. Harvard University Press.

- La Ferrara, E., Chong, A., & Duryea, S. (2012). Soap operas and fertility: Evidence from Brazil. *American Economic Journal: Applied Economics*, 4(4), 1–31. doi: 10.1257/app.4.4.1
- Lane, T., Nosenzo, D., & Sonderegger, S. (2019). Law and Norms: Empirical Evidence. *SSRN Electronic Journal*. doi: 10.2139/ssrn.3581720
- Lantos, N. A., Kende, A., Becker, J. C., & McGarty, C. (2020). Pity for economically disadvantaged groups motivates donation and ally collective action intentions. *European Journal of Social Psychology*, 50(7), 1478–1499. doi: 10.1002/ejsp.2705
- Levy, G., & Razin, R. (2019, August). Echo Chambers and Their Effects on Economic and Political Outcomes. *Annual Review of Economics*, 11(1), 303–328. doi: 10.1146/annurev-economics-080218-030343
- Lowe, M. (2020). Types of Contact: A Field Experiment on Collaborative and Adversarial Caste Integration., 115.
- Lyon, N. (2023, April). Value Similarity and Norm Change: Null Effects and Backlash to Messaging on Same-Sex Rights in Uganda. *Comparative Political Studies*, 56(5), 694–725. doi: 10.1177/00104140221115173
- Macours, K., Rueda, J. V., & Webb, D. (2024, March). Menstrual stigma, hygiene, and human capital: Experimental evidence from madagascar.
- Mal, S. (2015). Let Us to Live: Social Exclusion of Hijra Community. *Asian Journal of Research in Social Sciences and Humanities*, 5(4), 108. doi: 10.5958/2249-7315.2015.00084.2
- Mallett, R. K., Huntsinger, J. R., Sinclair, S., & Swim, J. K. (2008, October). Seeing Through Their Eyes: When Majority Group Members Take Collective Action on Behalf of an Outgroup. *Group Processes & Intergroup Relations*, 11(4), 451–470. doi: 10.1177/1368430208095400
- Masih, P., Singh, G., & Mishra, R. (2012). *Ummeed live 2012: Third gender leadership development project*. Raipur, Chhattisgarh.
- McAdams, R. H. (2000). Focal Point Theory of Expressive Law. VirginiaLaw Review, 86, 83.
- McAdams, R. H. (2001). An Attitudinal Theory of Expressive Law. SSRN Electronic Journal. doi: 10.2139/ssrn.253331
- McAdams, R. H., & Rasmusen, E. B. (2004). Norms in Law and Economics. *SSRN Electronic Journal*. doi: 10.2139/ssrn.580843
- Mercier, H. (2020). Not born yesterday: The science of who we trust and what we believe. Princeton University Press.
- Morris, S. (2001, April). Political Correctness. Journal of Political Economy, 109(2), 231-265. doi: 10.1086/319554
- Moscovici, S., & Zavalloni, M. (1969). The group as a polarizer of attitudes. *Journal of Personality and Social Psychology*, 12(2), 125–135. doi: 10.1037/h0027568
- Muralidharan, K., Romero, M., & Wüthrich, K. (2023, March). Factorial Designs, Model Selection, and (Incorrect) Inference in Randomized Experiments. *The Review of Economics and Statistics*, 1–44. doi: 10.1162/rest_a_01317
- Myers, D. G., & Bishop, G. D. (1970, August). Discussion Effects on Racial Attitudes. *Science*, 169(3947), 778–779. doi: 10.1126/science.169.3947.778
- Myers, D. G., & Lamm, H. (1976, July). The group polarization phenomenon. *Psychological Bulletin*, 83(4), 602–627. doi: 10.1037/0033-2909.83.4.602
- National Sample Survey Office, India. (2012). HCE: Monthly per Capita Consumer Expenditure: Average: Tamil Nadu: Urban: Food | Economic Indicators | CEIC.
- Nuttbrock, L. (2018). Transgender Sex Work and Society. Columbia University Press.
- O'Driscoll, M. P., & Feather, N. T. (1985). Positive Prejudice in Ethnic Attitudes: Australian Data. *International Journal of Psychology*, 20(1), 95–107. doi: 10.1002/j.1464-066X.1985.tb00016.x
- Office of the Registrar General & Census Commissioner, India. (2011). *Census of india 2011*. Machine-readable data file.
- Ofosu, E. K., Chambers, M. K., Chen, J. M., & Hehman, E. (2019, April). Same-sex marriage legalization associated with reduced implicit and explicit antigay bias. *Proceedings of the National Academy of Sciences*, 116(18), 8846–8851. doi: 10.1073/pnas.1806000116
- Paluck, E. L., Green, S. A., & Green, D. P. (2019, November). The contact hypothesis re-evaluated. *Behavioural Public Policy*, 3(02), 129–158. doi: 10.1017/bpp.2018.25
- Park, A., Bryson, C., & Curtis, J. (2014). British Social Attitudes 31. NatCen London.
- Pettigrew, T. F. (1998). Intergroup Contact Theory. *Annual Review of Psychology*, 49(1), 65–85. doi: 10.1146/annurev.psych.49.1.65
- Pettigrew, T. F., & Tropp, L. R. (2006). A meta-analytic test of intergroup contact theory. *Journal of Personality and Social Psychology*, 90(5), 751–783. doi: 10.1037/0022-3514.90.5.751

- Phelps, E. S. (1972). The Statistical Theory of Racism and Sexism. The American Economic Review, 62(4), 659-661.
- Plant, E. A., & Devine, P. (2009, March). The active control of prejudice: Unpacking the intentions guiding control efforts. *Journal of Personality and Social Psychology*, *96*(3), 640–652. doi: 10.1037/a0012960
- Rao, G. (2019). Familiarity does not breed contempt: Generosity, discrimination, and diversity in Delhi schools. *American Economic Review*. doi: 10.1257/aer.20180044
- Reddy, G. (2005). With Respect to Sex: Negotiating Hijra Identity in South India. Chicago, IL: University of Chicago Press.
- Sangama. (2015). Transgender Survey Kerala 2014-15 (Tech. Rep.).
- Sansone, D. (2018, April). *Pink Work: Same-Sex Marriage, Employment and Discrimination* (SSRN Scholarly Paper No. 3164515). Rochester, NY. doi: 10.2139/ssrn.3164515
- Schkade, D. A., Sunstein, C. R., & Kahneman, D. (2002, April). Deliberating about Dollars: The Severity Shift. In C. R. Sunstein, R. Hastie, J. W. Payne, D. A. Schkade, & W. K. Viscusi (Eds.), *Punitive Damages: How Juries Decide* (p. 0). University of Chicago Press. doi: 10.7208/chicago/9780226780160.003.0005
- Schwardmann, P., Tripodi, E., & van der Weele, J. J. (2022, April). Self-Persuasion: Evidence from Field Experiments at International Debating Competitions. *American Economic Review*, 112(4), 1118–1146. doi: 10.1257/aer.20200372
- Searle, S. R., & Gruber, M. H. (2016). Linear models. John Wiley & Sons.
- Shaikh, S., Mburu, G., Arumugam, V., Mattipalli, N., Aher, A., Mehta, S., & Robertson, J. (2016). Empowering communities and strengthening systems to improve transgender health: Outcomes from the Pehchan programme in India. *Journal of the International AIDS Society*, 19(3 Suppl 2), 20809. doi: 10.7448/IAS.19.3.20809
- Sharma, D. C. (2014, June). Changing landscape for sexual minorities in India. *The Lancet*, 383(9936), 2199–2200. doi: 10.1016/S0140-6736(14)61070-9
- Shiller, R. J. (2017, April). Narrative Economics. *American Economic Review*, 107(4), 967–1004. doi: 10.1257/aer.107.4.967
- Shivakumar, S. T., & Yadiyurshetty, M. M. (2014). Markers of well-being among the hijras: The male to female transsexuals. In S. Cooper & K. Ratele (Eds.), *Psychology serving humanity: Proceedings of the 30th international congress of psychology* (Vol. 1, pp. 218–232). New York: Psychology Press.
- Smith, L. G. E., & Postmes, T. (2011). The power of talk: Developing discriminatory group norms through discussion. *British Journal of Social Psychology*, 50(2), 193–215. doi: 10.1348/014466610X504805
- Subramanian, T., Chakrapani, V., Selvaraj, V., Noronha, E., Narang, A., & Mehendale, S. (2015). Mapping and size estimation of Hijras and other trans-women in 17 states of India: First level findings. *International Journal of Health Sciences and Research*, 5(10), 1–10.
- Subramanian, T., Gupte, M., Dorairaj, V., Periannan, V., & Mathai, A. (2009, April). Psycho-social impact and quality of life of people living with HIV/AIDS in South India. *AIDS Care*, 21(4), 473–481. doi: 10.1080/09540120802283469
- Sunstein, C. R. (1996, May). On the Expressive Function of Law. *University of Pennsylvania Law Review*, 144(5), 2021. doi: 10.2307/3312647
- Sunstein, C. R. (2019). How Change Happens. MIT Press.
- Tankard, M. E., & Paluck, E. L. (2017, September). The Effect of a Supreme Court Decision Regarding Gay Marriage on Social Norms and Personal Attitudes. *Psychological Science*, 28(9), 1334–1344. doi: 10.1177/0956797617709594
- Thomas, E. F., McGarty, C., & Mavor, K. I. (2009, November). Transforming "apathy into movement": The role of prosocial emotions in motivating action for social change. *Personality and Social Psychology Review: An Official Journal of the Society for Personality and Social Psychology, Inc, 13*(4), 310–333. doi: 10.1177/1088868309343290
- Tilcsik, A. (2011). Pride and prejudice: Employment discrimination against openly gay men in the United States. *American Journal of Sociology*, 117, 586–626. doi: 10.1086/661653
- Tsai, J., Lee, C. Y. S., Byrne, T., Pietrzak, R. H., & Southwick, S. M. (2017). Changes in Public Attitudes and Perceptions about Homelessness Between 1990 and 2016. *American Journal of Community Psychology*, 60(3-4), 599–606. doi: 10.1002/aicp.12198
- U.S. State Dept. (2021). 2021 Country Reports on Human Rights Practices: India (Tech. Rep.).
- Wheaton, B. (2020). Laws, Beliefs, and Backlash., 102.
- Young, A. (2019, May). Channeling Fisher: Randomization Tests and the Statistical Insignificance of Seemingly Significant Experimental Results*. *The Quarterly Journal of Economics*, 134(2), 557–598. doi: 10.1093/qje/qjy029

A Additional tables and figures

Baseline Measures Control video Rights messaging video Legal rights video Private space Practice and explanation of hiring elicitation mechanism **■**(1) 0 No discussion No discussion 3-person 2-person discussion discussion (private) (public) Icebreaker questions (individual) Icebreaker activity (group) Private space for No discussion (private); + Treatment round Group space for 2 discussants discussion and joint choices Listener observes and stays silent 3-person discussion and joint choices Individual choices (told that they will be announced) Individual choices (private) 4 hiring choices all other arms 0000 Listener Individual choices (private) Announcement: 2 participants (observers) are told others' public choices Outcome round 6 hiring choices Individual choices (private) Private space 000000 Mechanism outcomes (e.g., reasons for choices) Announcement: 3rd participant (non-observer) is told others' public choices Additional mechanisms (e.g., social norms, group predictions)

Figure A1: Experimental design (detailed)

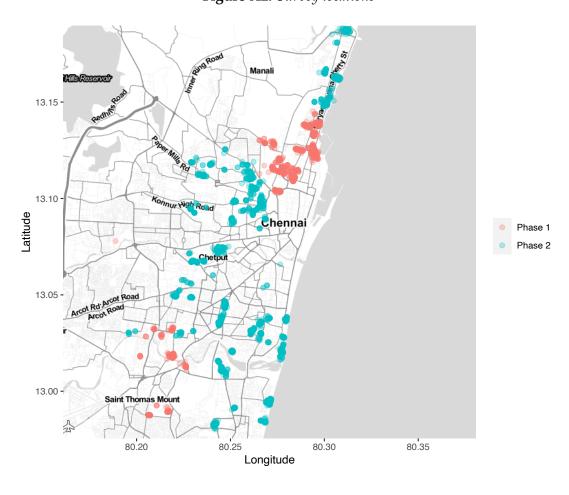


Figure A2: Survey locations

 $\it Notes$: This shows the location of each survey. Red dots denote surveys from phase 1. Blue dots denote surveys from phase 2.

Table A3: No detectable heterogeneity by discussant persuasiveness or group relations

| | | | rivate outcome rou se 2 only) | ınd |
|--|--|-------------------|----------------------------------|-----------|
| | No discussion (private) + listeners | | No discussion + 3-person dis | |
| | (1) | (2) | (3) | (4) |
| Listened to 2-person discussion | 0.126*** | 0.156*** | | |
| | (0.048) | (0.049) | | |
| | [0.009] | [0.002] | | |
| 3-person discussion | | | 0.180*** | 0.160*** |
| | | | (0.040) | (0.041) |
| | | | [<0.001] | [< 0.001] |
| High persuasiveness score for discussants | -0.016 | | -0.016 | |
| | (0.027) | | (0.027) | |
| | [0.549] | | [0.554] | |
| Listened to 2-person discussion \times High persuasiveness score for discussants | 0.033 | | | |
| | (0.066) | | | |
| | [0.615] | | | |
| 3-person discussion \times High persuasiveness score for discussants | | | 0.006 | |
| | | | (0.051) | |
| | | 0.020 | [0.907] | 0.025 |
| Close relations with others in group | | 0.028 | | 0.027 |
| | | (0.029) | | (0.029) |
| Listered to 2 more discussion of Class and the original of the control of | | [0.347] -0.028 | | [0.359] |
| Listened to 2-person discussion \times Close relations with others in group | | -0.028 (0.068) | | |
| | | [0.677] | | |
| 3-person discussion × Close relations with others in group | | [0.077] | | 0.055 |
| 5-person discussion × close relations with others in group | | | | (0.055) |
| | | | | [0.325] |
| Num. observations | 1878 | 1878 | 2140 | 2140 |
| Num. participants | 939 | 939 | 1070 | 1070 |
| Num. groups | 436 | 436 | 358 | 358 |
| Controls | X | X | X | X |

Notes: High persuasiveness score for discussants: Above median score for the other two participants in a group on an index of persuasiveness. Index is constructed using a weighted sum of the ratings out of 10 given for the following character traits of other participants: (i) confident; (ii) quiet; (iii) like a leader; (iv) shy; (v) talkative; (vi) admirable; (vii) inspiring. See Section G.8 for details.

Close relations with others in group: Above median score on an index of perceived relationships with other participants in the group (see section G.6 for full details). The index is constructed using a weighted sum of (i) whether the other participant is a close family member, (ii) another family member, (iii) a friend, or (iv) simply a neighbor; (v) how long they have known the other participant; (vi) how often they talk to the other participant; (vii) how often they ask the other participant for advice; (viii) how often they ask for recommendations for what to buy; (ix) how often they tell secrets to the other participant. For each participant, I take the mean score of their ratings for the two other participants in their group to get a score at the participant level.

* p < 0.1, ** p < 0.05, *** p < 0.01. Standard errors are clustered at the group-of-3 level and are in parentheses. Standard p-values are in brackets. Unit of observation is the participant \times choice level. Sample in columns 1-2 includes only *No discussion (private)* and *listeners* in the 2-person discussion arm. Sample in columns 3-4 includes only *No discussion (private)* and 3-person discussion arms. Only phase 2 of data collection is included (when group relationships were elicited). The outcome is whether the transgender worker was selected in the private outcome round, restricting analysis to only choices that include a transgender worker. Additional controls include stratum fixed effects; dummies for the rights videos; whether the individual was randomized into being offered 3 deliveries or 1 delivery, or was not part of this randomization; whether the alternative worker was shown on the right; phase fixed-effects; relative # items offered; relative reliability score; whether the reliability score was shown.

Table A4: Transgender photo recognition confusion matrix

| | Correct gender: | | | | |
|-------------------|-----------------|-------------|-------|--|--|
| Participant guess | Male or female | Transgender | Total | | |
| Male or female | 1239 | 10 | 1249 | | |
| Transgender | 15 | 332 | 347 | | |
| Total | 1254 | 342 | 1596 | | |

Notes: * p < 0.1, *** p < 0.05, *** p < 0.01. From supplementary data collection that took place in August-September 2022 (N=114). Each participant was shown 14 worker photos. 11 of these were male or female, and 3 were transgender. The participant was asked to select all the photos that were transgender. Transgender photos were recognized as being transgender 97% of the time (332/342), and non-transgender photos were falsely identified as transgender photos only 1.2% of the time (15/1254).

Table A5: Balance for 3-person discussion (Phases 1 + 2)

| | Means | | p-values | |
|---|-------------------------|---------------------|-----------------|-----|
| | (1) | (2) | | |
| Variable | No discussion (private) | 3-person discussion | p-value (1)=(2) | |
| Age | 35.60 | 35.80 | 0.68 | |
| Female (=1) | 0.85 | 0.86 | 0.40 | |
| Speaks English (=1) | 0.14 | 0.14 | 0.96 | |
| Reads English (=1) | 0.26 | 0.25 | 0.47 | |
| Hindu (=1) | 0.84 | 0.84 | 0.81 | |
| Bachelor's degree (=1) | 0.20 | 0.18 | 0.37 | |
| Married (=1) | 0.84 | 0.83 | 0.82 | |
| Employed (=1) | 0.22 | 0.22 | 0.61 | |
| Landlord (=1) | 0.09 | 0.07 | 0.18 | |
| Num. children | 0.64 | 0.64 | 0.88 | |
| Employer (=1) | 0.25 | 0.21 | 0.01 | *** |
| Household size | 4.19 | 4.16 | 0.54 | |
| Monthly household food expenditure per capita (Rs.) | 2310.04 | 2309.80 | 1.00 | |
| F-test: statistic | | | 0.89 | |
| F-test: p-value | | | 0.56 | |

Notes: Columns 1 and 2 show the means of the covariates for the *No discussion (private)* arm and 3-person discussion arm, including participants from phases 1 and 2. Column 3 shows the p-value of a test of the equality of columns 1 and 2. * p < 0.1, *** p < 0.05, **** p < 0.01. The base of the table displays the test statistic and p-value for an F-test for the equality of all covariates across the treatment arms.

Table A6: Balance for transgender rights videos

| | Means | | | p-values | | |
|---|---------------|------------------------|--------------------|-------------------|-------------------|--|
| | (1) | (2) | (3) | | | |
| Variable | Control video | Rights messaging video | Legal rights video | p-value (2) - (1) | p-value (3) - (1) | |
| Age | 34.50 | 34.38 | 35.36 | 0.81 | 0.11 | |
| Female (=1) | 0.86 | 0.85 | 0.85 | 0.83 | 0.79 | |
| Speaks English (=1) | 0.19 | 0.18 | 0.18 | 0.60 | 0.79 | |
| Reads English (=1) | 0.35 | 0.32 | 0.31 | 0.17 | 0.10 | |
| Hindu (=1) | 0.80 | 0.80 | 0.82 | 0.89 | 0.46 | |
| Bachelor's degree (=1) | 0.26 | 0.25 | 0.22 | 0.75 | 0.05 | |
| Married (=1) | 0.82 | 0.84 | 0.85 | 0.28 | 0.21 | |
| Employed (=1) | 0.22 | 0.21 | 0.20 | 0.82 | 0.33 | |
| Landlord (=1) | 0.09 | 0.10 | 0.10 | 0.59 | 0.35 | |
| Num. children | 0.69 | 0.69 | 0.68 | 0.89 | 0.50 | |
| Employer (=1) | 0.33 | 0.32 | 0.32 | 0.59 | 0.81 | |
| Household size | 4.11 | 4.25 | 4.20 | 0.06 | * 0.19 | |
| Monthly household food expenditure per capita (Rs.) | 2373.21 | 2232.74 | 2278.81 | 0.05 | * 0.18 | |
| F-test: statistic | | | - | 0.54 | 0.92 | |
| F-test: p-value | | | | 0.90 | 0.54 | |

Notes: * p < 0.1, ** p < 0.05, *** p < 0.01. Columns 1-3 show the means of the covariates for each of the rights videos arms. Columns 4-5 show the *p*-value of a test of the equality of columns 1-3. * p < 0.1, ** p < 0.05, *** p < 0.01. The base of the table displays the test statistic and p-value for an F-test for the equality of all covariates across the treatment arms.

 Table A7: Balance for phase 2 discussion arm treatments

| | | Means | | | | p-values | |
|---|-------------------------|------------------------|---------------------|---------------------|-----------------|-----------------|-----------------|
| | (1) | (2) | (3) | (4) | | | |
| Variable | No discussion (private) | No discussion (public) | 2-person discussion | 3-person discussion | p-value (1)=(2) | p-value (1)=(3) | p-value (1)=(4) |
| Age | 35.13 | 34.02 | 35.12 | 34.57 | 0.04 ** | 1.00 | 0.44 |
| Female (=1) | 0.85 | 0.84 | 0.86 | 0.85 | 0.67 | 09:0 | 0.80 |
| Speaks English (=1) | 0.19 | 0.19 | 0.17 | 0.18 | 0.90 | 0.23 | 99:0 |
| Reads English (=1) | 0.32 | 0.36 | 0.30 | 0.32 | 0.16 | 0.39 | 0.81 |
| Hindu (=1) | 0.80 | 0.82 | 0.81 | 0.81 | 0.33 | 0.78 | 0.62 |
| Bachelor's degree (=1) | 0.24 | 0.26 | 0.22 | 0.27 | 0.23 | 0.57 | 0.28 |
| Married (=1) | 0.83 | 0.84 | 0.85 | 0.82 | 0.80 | 0.38 | 0.70 |
| Employed (=1) | 0.21 | 0.19 | 0.21 | 0.24 | 0.31 | 0.77 | 0.39 |
| Landlord (=1) | 0.09 | 0.00 | 0.10 | 0.09 | 0.98 | 0.63 | 0.94 |
| Num. children | 29.0 | 0.70 | 0.70 | 89.0 | 0.28 | 0.24 | 0.81 |
| Employer $(=1)$ | 0.33 | 0.33 | 0.32 | 0.30 | 0.78 | 0.92 | 0.32 |
| Household size | 4.21 | 4.21 | 4.12 | 4.24 | 0.99 | 0.22 | 0.72 |
| Monthly household food expenditure per capita (Rs.) | 2304.84 | 2249.57 | 2345.54 | 2264.07 | 0.45 | 09:0 | 0.65 |
| F-test: statistic | | | | | 0.89 | 0.47 | 0.36 |
| F-test: p-value | | | | | 0.56 | 0.94 | 86.0 |
| | | | | | | | |

Notes: Columns 1-4 show the means of the covariates for all discussion-treatment arms in Phase 2. Columns 5-7 show the p-value of a test of the equality of columns 1-4. * p < 0.1, ** p < 0.05, *** p < 0.01. The base of the table displays the test statistic and p-value for an F-test for the equality of all covariates across the treatment arms.

Table A8: Logit model: discussion effect estimates are similar

| | | er in private cound (=1) | Chose trans in private outcome round (=1) (pairs with trans only) |
|--|------------------|-----------------------------|---|
| | (1) (2) | | (3) |
| Worker is trans \times 3-person discussion | 0.159*** | 0.148*** | |
| | (0.018)[<0.001] | (0.019) [<0.001] | |
| Worker is trans | -0.190*** | | |
| | (0.013) [<0.001] | | |
| 3-person discussion | -0.004 0.003 | | 0.166*** |
| | (0.011) [0.729] | (0.010) [0.754] | (0.020) [<0.001] |
| Num. observations | 13 494 | 13 494 | 4498 |
| Num. participants | 2249 2249 | | 2249 |
| Num. participants | 751 | 751 | 751 |
| Controls | | X | X |
| Controls interacted with worker is trans | | X | |

Notes: Coefficients are the average marginal treatment effects from a logit model. * p < 0.1, ** p < 0.05, *** p < 0.01. Standard errors are clustered at the group-of-3 level and are in parentheses. p-values are in brackets (not using randomization inference). Unit of observation is the participant × choice level. Sample includes the 3-person discussion arm and the No discussion (private) arm, in both phase 1 and 2. Column (3) only includes choices that involved a transgender worker. In columns (1) and (2), the outcome is whether the alternative worker (rather than the male benchmark worker) in the private choices in the outcome round. In column (3), it is whether the transgender worker was selected. Worker is trans = 1 when the alternative worker is transgender, and is 0 when the alternative worker is male or female. The specification used is seen in equation 1. Controls include stratum fixed effects; dummies for the rights videos; whether the individual was randomized into being offered 3 deliveries or 1 delivery, or was not part of this randomization; whether the alternative worker was shown on the right; phase fixed-effects; and the controls selected by double LASSO (see Section G.9). In column (2), controls are interacted with Worker is trans, so the coefficient on Worker is trans is not shown. Columns (2) and (3) also include controls for the relative # items offered by the alternative worker, the relative reliability score of the worker, and a dummy for whether the reliability score was shown.

Table A9: *Robustness to protocol fidelity*

| | Dep var: | Chose trans in private outco | ome round (=1) |
|--------------------------------------|---|--|--|
| | Drop when others heard outcome-round answers (3-person discussion sample) | Drop when listener spoke (Phase 2 sample) | Drop when No-discussion (public) participants spoke (Phase 2 sample) |
| | (1) | (2) | (3) |
| 3-person discussion | 0.174*** | 0.178*** | 0.179*** |
| | (0.021) | (0.031) | (0.031) |
| | [<0.001] | [<0.001] | [<0.001] |
| Observer (No discussion, public) | | 0.046* | 0.042 |
| | | (0.026) | (0.027) |
| | | [0.080] | [0.112] |
| Non-observer (No discussion, public) | | 0.024 | 0.028 |
| | | (0.031) | (0.032) |
| | | [0.436] | [0.388] |
| Speaker (2-person discussion) | | 0.141*** | 0.134*** |
| | | (0.029) | (0.028) |
| | | [<0.001] | [<0.001] |
| Listener (2-person discussion) | | 0.144*** | 0.127*** |
| | | (0.034) | (0.033) |
| | | [<0.001] | [<0.001] |
| Num. observations | 4178 | 4364 | 4364 |
| Num. participants | 2089 | 2182 | 2182 |
| Num. groups | 750 | 729 | 729 |

Notes: Sample in column 1 includes the 3-person discussion arm and the No discussion (private) arm, in both phase 1 and 2, but excludes cases where the respondent said that others could hear their private outcome-round responses. Column 2 is the phase 2 sample, but excludes the cases when the listener spoke during the 2-person discussion. Column 3 is the phase 2 sample, but excludes cases when any of the No discussion (public) participants spoke during the treatment round, which was supposed to be silent. * p < 0.1, ** p < 0.05, *** p < 0.01. Standard errors are clustered at the group-of-3 level and are in parentheses. Standard p-values are in brackets. Unit of observation is the participant \times choice level. Only choices involving a transgender worker are included. The dependent variable is whether the transgender worker was selected in the private outcome round choices. Controls include stratum fixed effects; dummies for the rights videos; whether the individual was randomized into being offered 3 deliveries or 1 delivery, or was not part of this randomization; whether the alternative worker was shown on the right; phase fixed-effects; relative reliability score; relative items offered; whether the reliability score was shown; and the controls selected by double LASSO (see Section G.9).

Table A10: Discussion effects are robust to restricting to control video only

| | | vorker in round (=1) | Chose trans in outcome round (=1) (pairs with trans only) |
|--|------------------|-------------------------|---|
| | (1) (2) | | (3) |
| Worker is trans × 3-person discussion | 0.205*** | 0.198*** | |
| | (0.041) [<0.001] | (0.040) [<0.001] | |
| Worker is trans | -0.245*** | | |
| | (0.024) [<0.001] | | |
| 3-person discussion | -0.013 -0.001 | | 0.188*** |
| | (0.019) [0.486] | (0.017) [0.968] | (0.035) [<0.001] |
| Num. observations | 4530 | 4530 | 1510 |
| Num. participants | 755 | 755 | 755 |
| Num. groups | 252 | 252 | 252 |
| Mean: no discussion (private), worker is non-trans | 0.62 | 0.62 | |
| Mean: no discussion (private), worker is trans | 0.37 | 0.37 | 0.37 |
| Controls | | X | X |
| Controls interacted with worker is trans | | X | |

Notes: Sample includes only participants who saw the control video, and excludes participants who saw the rights messaging or legal rights videos. * p < 0.1, ** p < 0.05, *** p < 0.01. * p < 0.1, ** p < 0.05, *** p < 0.01. * p < 0.1, ** p < 0.05, *** p < 0.05, *** p < 0.01. Standard errors are clustered at the group-of-3 level and are in parentheses. Randomization inference p-values are in brackets. Unit of observation is the participant × choice level. Sample includes the 3-person discussion arm and the No discussion (private) arm, in both phase 1 and 2. Column (3) only includes choices that involved a transgender worker. In columns (1) and (2), the outcome is whether the alternative worker (rather than the male benchmark worker) in the private choices in the outcome round. In column (3), it is whether the transgender worker was selected. Worker is trans = 1 when the alternative worker is transgender, and is 0 when the alternative worker is male or female. The specification used is seen in equation 1. Controls include stratum fixed effects; whether the individual was randomized into being offered 3 deliveries or 1 delivery, or was not part of this randomization; whether the alternative worker was shown on the right; phase fixed-effects; and the controls selected by double LASSO (see Section G.9). In column (2), controls are interacted with Worker is trans, so the coefficient on Worker is trans is not shown. Columns (2) and (3) also include controls for the relative # items offered by the alternative worker, the relative reliability score of the worker, and a dummy for whether the reliability score was shown.

Table A11: Interactions between trans rights videos and discussions

| | Chose trans in private outcome | e round (pairs with trans only) (= |
|--|---|------------------------------------|
| | 3-person discussion | All discussion arms |
| | + No discussion (private) | except listeners |
| | (Phases 1 + 2) | (Phase 2 only) |
| | (1) | (2) |
| Rights messaging video | 0.070** | 0.110*** |
| | (0.028) [0.012] | (0.037) [0.003] |
| Legal rights video | 0.060** | 0.118*** |
| | (0.027) [0.027] | (0.037) [0.001] |
| 3-person discussion | 0.193*** | 0.231*** |
| | (0.035) [<0.001] | (0.057) [<0.001] |
| Rights messaging video × 3-person discussion | -0.081 | -0.144* |
| | (0.050) [0.109] | (0.080) [0.070] |
| Legal rights video × 3-person discussion | 0.003 | 0.000 |
| | (0.048) [0.957] | (0.075) [0.996] |
| No discussion (public) | (1,1,1,1,1,1,1,1,1,1,1,1,1,1,1,1,1,1,1, | 0.032 |
| d) | | (0.039) [0.422] |
| 2-person discussion (listener) | | 0.189*** |
| person discussion (instance) | | (0.056) [<0.001] |
| 2-person discussion (speaker) | | 0.154*** |
| 2 person discussion (speaker) | | (0.050) [0.002] |
| Rights messaging video × No discussion (public) | | 0.002 |
| ragins messaging video × 100 discussion (public) | | (0.058) [0.971] |
| Rights messaging video × 2-person discussion (listener) | | -0.110 |
| rights messaging video × 2-person discussion (listener) | | (0.079) [0.162] |
| Pichte massaging videa × 2 norsen disquesion (checker) | | -0.083 |
| Rights messaging video × 2-person discussion (speaker) | | |
| I and wish to mides of Nie diamosism (muhlis) | | (0.070) [0.238] |
| Legal rights video × No discussion (public) | | 0.017 |
| I and all the art law or 2 are some literation (literature) | | (0.058) [0.773] |
| Legal rights video \times 2-person discussion (listener) | | -0.075 |
| | | (0.082) [0.357] |
| Legal rights video \times 2-person discussion (speaker) | | 0.023 |
| | | (0.067) [0.727] |
| Num. observations | 4498 | 4436 |
| Num. participants | 2249 | 2218 |
| Num. groups | 751 | 741 |
| Controls | X | X |
| v-val: (Rights messaging video 3-person discussion) | 0.822 | 0.656 |
| v-val: (Rights messaging video No discussion (public)) | | 0.012 |
| <i>y</i> -val: (Rights messaging video 2-person discussion (listener)) | | 0.967 |
| <i>p</i> -val: (Rights messaging video 2-person discussion (speaker)) | | 0.635 |
| <i>p</i> -val: (Legal rights video 3-person discussion) | 0.100 | 0.071 |
| p-val: (Legal rights video No discussion (public)) | | 0.003 |
| p-val: (Legal rights video 2-person discussion (listener)) | | 0.540 |
| <i>p</i> -val: (Legal rights video 2-person discussion (speaker)) | | 0.012 |

Notes: * p < 0.1, *** p < 0.05, **** p < 0.01. Standard errors are clustered at the group-of-3 level and are in parentheses. Standard p-values are in brackets. Unit of observation is the participant \times choice level. Outcome is whether a participant chose the transgender worker in the private outcome round (restricting analysis to only choices with transgender workers). Sample in columns (1) and (2) includes only the 3-person discussion arm and the No discussion (private) arm, in both phases. p-val: (Rights messaging video | 3-person discussion) denotes the p-value on the test that the effect of the rights messaging video is 0 for participants in the 3-person discussion arm. Other p-values are defined analogously. Controls include stratum fixed effects; phase fixed effects (columns 1 and 2 only); whether the individual was randomized into being offered 3 deliveries or 1 delivery, or was not part of this randomization; whether the alternative worker was shown on the right; and the controls selected by double LASSO (see Section G.9).

No discussion (private)
(N=1359)

Worker is non-trans
Worker is trans

Worker is trans

[Alterntative worker - Benchmark worker]

Figure A12: *Inferring WTP to avoid transgender workers*

Notes: Points represent the probability of choosing the alternative worker at the given difference in value of items in Rs. Solid lines represent a linear fit. I take the reduction in probability that an option is chosen when a worker is transgender in each treatment group, and divide it by the gradient of selecting an option with respect to item value. Gradient with respect to item value (pooled across all treatment groups and alternative worker types) is 0.0015, implying that increasing the value of the items offered by an option A by 100 Rs. (relative to the other option B in the pair) increases the probability of a participant selecting A by 15 p.p. The mean reduction in the probability of choosing the alternative worker when they are trans is 0.19 in the control group, and 0.02 in the discussion group. This corresponds to a willingness to pay to not choose transgender workers of 0.19 / 0.0015 = 127 Rs. in the control group that reduces to 0.02 / 0.0015 = 13 Rs. in the discussion group.

Table A13: Dominated and dominating choices: negative discrimination decreases and positive discrimination increases

| | Dep | var: Chose trans work (pairs with trans only | ` ' |
|--|--|---|------------------------------|
| | Trans dominates Trans is dominated Neither d | | |
| | (1) (2) | | (3) |
| 3-person discussion | 0.175*** (0.031) [<0.001] | 0.127*** (0.032) [<0.001] | 0.179*** (0.026) [<0.001] |
| Num. observations | 1088 | 1185 | 2225 |
| Num. participants | 960 | 1063 | 1721 |
| Num. groups | 600 | 628 | 735 |
| Outcome mean: no discuss (priv.), worker trans | 0.53 | 0.35 | 0.40 |
| Controls | X | X | X |

Notes: Unit of observation is participant \times choice. Outcome is whether the participant selects the alternative worker instead of the male benchmark worker. An option (P) (weakly) dominates an option (Q) if it is strictly better on at least one characteristic, and is not worse on any characteristic. More specifically, P weakly dominates Q when (i) P either offers more items than Q, or P has a higher reliability score than Q (if it is shown), or both; and (ii) Q does not offer more items than P, and (iii) Q does not have a higher reliability score than P (if it is shown). Trans dominates is when the transgender worker weakly dominates the other option. Trans is dominated is when the transgender worker is weakly dominated by the other option. Neither dominates is when neither the transgender worker nor the other option dominates. Controls include stratum fixed effects; dummies for the rights videos; whether the individual was randomized into being offered 3 deliveries or 1 delivery, or was not part of this randomization; phase fixed effects; whether the alternative worker was shown on the right; and the controls selected by double LASSO (see Section G.9).

Table A14: Sensitivity to items does not vary across treatment arms and is lower for choices involving transgender workers

| | | Chose wo | | | | vorker in round (=1) |
|--|--|--|--|---------------------------------|--|---------------------------------|
| | (1) | (2) | (3) | (4) | (5) | (6) |
| Worker is trans \times 3-person discussion | 0.165*** (0.022) | 0.164*** (0.022) | 0.165*** (0.022) | 0.165*** (0.022) | 0.196*** (0.030) | 0.196*** (0.030) |
| 3-person discussion | [<0.001] -0.001 (0.010) | [<0.001] -0.001 (0.010) | [<0.001] -0.001 (0.010) | [<0.001] -0.001 (0.010) | [<0.001] 0.005 (0.021) | [<0.001] 0.005 (0.021) |
| Relative # items offered | [0.938] 0.144*** (0.006) [<0.001] | [0.944] 0.138*** (0.008) [<0.001] | [0.913] 0.124*** (0.007) [<0.001] | [0.916] | [0.800] 0.132*** (0.008) [<0.001] | [0.800] |
| 3-person discussion \times Relative # items offered | [<0.001] | 0.013 (0.013) [0.298] | 0.011 (0.011) [0.326] | | -0.026 (0.018) [0.143] | |
| Relative # items offered \times Worker is trans | -0.046*** (0.010) [<0.001] | -0.042*** (0.013) [<0.001] | [0.020] | | [0.545] | |
| 3-person discussion \times Relative # items offered \times Worker is trans | [] | -0.009 (0.019) [0.629] | | | | |
| Relative value of items offered (Rs. / 100) | | | | 0.146*** (0.008) [<0.001] | | 0.153*** (0.009) [<0.001] |
| 3-person discussion \times Relative value of items offered (Rs. / 100) | | | | 0.012 (0.013) [0.334] | | -0.030 (0.021) [0.143] |
| Num. observations | 13 494 | 13 494 | 13 494 | 13 494 | 8996 | 8996 |
| Num. participants | 2249 | 2249 | 2249 | 2249 | 2249 | 2249 |
| Num. groups | 751 | 751 | 751 | 751 | 751 | 751 |
| Controls | X | X | X | X | X | X |
| Controls interacted with worker is trans | X | X | X | X | X | X |

Notes: *Relative* # *of items offered* is the number of items (1, 2 or 3) offered by the alternative worker, less the number of items offered by the male benchmark worker. *Relative value of items offered* is the relative cost in rupees of the items offered by the alternative worker compared to the benchmark worker, divided by 100 (to ease interpretation).

* p < 0.1, *** p < 0.05, **** p < 0.01. Standard errors are clustered at the group-of-3 level and are in parentheses. Standard p-values are in brackets. Unit of observation is the participant \times choice level. Sample includes *No discussion (private)* arm and *3-person discussion arm* in both phase 1 and phase 2 of data collection. In all columns the outcome is whether the *alternative worker* (rather than the male *benchmark worker*) was selected. *Worker is trans* = 1 when the alternative worker is transgender, and is 0 when the alternative worker is male or female. Columns (1)-(4) show the private choices in the *outcome round*. Columns (5) and (6) show choices in the treatment round (for those in the discussion arm, this was the choices made *during* the discussion. The specification used is seen in equation 1. Controls include stratum fixed effects; dummies for the rights videos; whether the alternative worker was shown on the right; the relative reliability score; a dummy for whether the reliability score was shown; phase fixed effects; and the controls selected by double LASSO (see Section G.9). Controls are interacted with *Worker is trans*, so the coefficient on *Worker is trans* is not shown.

Table A15: Effect of discussion on norms, attitudes, and beliefs about reliability

Panel A: Norms

| | Predicted share of people that pick trans (community) | Predicts that other picks trans (=1) (within group-of-3) |
|-------------------------------|---|--|
| | (1) | (2) |
| 3-person discussion | 0.043*** | 0.239*** |
| | (0.012) [<0.001] | (0.022) [<0.001] |
| Num. observations | 2249 | 4465 |
| Num. participants | 2249 | 2238 |
| Num. groups | 751 | 751 |
| Mean: No discussion (private) | 0.50 | 0.36 |
| Controls | X | X |
| q-value of treatment effect | 0.001 | 0.001 |

Panel B: Attitudes and beliefs about reliability

| | # statements agreed with (list experiment) | Disapproves of discrimination (=1) | Likely or very likely to complete delivery (=1) |
|---|--|------------------------------------|--|
| | (1) | (2) | (3) |
| Anti-trans statement in list \times 3-person discussion | 0.071 | | |
| | (0.055) [0.189] | | |
| Anti-trans statement in list | 0.204*** | | |
| | (0.033) [<0.001] | | |
| 3-person discussion | | 0.017** | |
| | | (0.008) [0.040] | |
| Photo is trans \times 3-person discussion | | | 0.035 |
| | | | (0.026) [0.185] |
| Photo is trans | | | -0.086*** |
| | | | (0.025) [<0.001] |
| Num. observations | 4498 | 4498 | 4498 |
| Num. participants | 2249 | 2249 | 2249 |
| Num. groups | 751 | 751 | 751 |
| Mean: No discussion (private) | 2.90 | 0.93 | 0.71 |
| Question FEs | X | X | X |
| Participant FEs | X | | X |
| Controls | X | X | X |
| q-value of treatment effect | 0.107 | 0.088 | |

Notes: * p < 0.1, *** p < 0.05, **** p < 0.01. Standard errors are clustered at the group-of-3 level and are in parentheses. Randomization inference p-values are in brackets. Sample includes only the *No discussion (private)* and *3-person discussion* arms, in both phases. Controls include stratum fixed effects; dummies for the rights-video treatments; phase fixed-effects; and the controls selected by double LASSO (see Section G.9). For Panel B, column (2), I include controls for the difference in items offered, the relative reliability score, and whether the reliability score is shown. As pre-specified, columns (1) and (2) are adjusted for multiple hypothesis testing using the q-value that controls for the false discovery rate (Anderson, 2008).

Panel A, Column (1): Outcome is the incentivized predicted proportion of other people (out of 20) in the study will pick a transgender worker. Only the choice involving the transgender worker is included.

 $Panel\ A$, $Column\ (2)$: The unit of observation is the participant \times prediction. Outcome is whether the participant predicted that another person in their group selected a transgender worker in the private outcome round. Only predictions involving a transgender worker are included.

Panel B, Column (1): Outcome is the number of statements the participant agreed with on a list of statements. Each participant sees both List A and List B. The anti-trans statement ("In general, if I see a transgender person, I walk away") is randomly included in either List A or List B. *Question FEs* is a fixed effect for List B.

Panel B, Column (2): Enumerator describes two discriminatory scenarios. Outcome is whether the participant says the person's actions are wrong. Question FEs is a fixed effect for the second scenario.

Panel B, Column (3): Outcome is whether the participant says a worker is likely or very likely to complete a delivery after being shown a photo. Participants rate two workers, one of whom is transgender. Order is randomized. *Question FEs* controls for the order of the choice.

Table A16: Evidence of statistical discrimination against transgender workers

| | | er in private cound (=1) |
|---|------------------|-----------------------------|
| | (1) | (2) |
| Worker is trans \times 3-person discussion | 0.173*** | 0.192*** |
| | (0.022) [<0.001] | (0.027) [<0.001] |
| Worker is trans | -0.200*** | -0.209*** |
| | (0.038) [<0.001] | (0.039) [<0.001] |
| 3-person discussion | 0.000 | -0.010 |
| | (0.010) [0.967] | (0.014)[0.475] |
| Relative reliability score | 0.020*** | 0.016*** |
| | (0.004) [<0.001] | (0.005) [<0.001] |
| Reliability score is shown (=1) | 0.012 | 0.004 |
| | (0.010) [0.214] | (0.012)[0.735] |
| Worker is trans \times Relative reliability score | -0.007 | -0.012 |
| | (0.007)[0.308] | (0.008)[0.143] |
| Worker is trans \times Reliability score is shown (=1) | 0.029* | 0.043** |
| | (0.015)[0.052] | (0.020) [0.033] |
| 3-person discussion \times Relative reliability score | | 0.009 |
| | | (0.008) [0.237] |
| 3-person discussion \times Reliability score is shown (=1) | | 0.020 |
| | | (0.020) [0.318] |
| Worker is trans \times 3-person discussion \times Relative reliability score | | 0.014 |
| | | (0.013) [0.299] |
| Worker is trans \times 3-person discussion \times Reliability score is shown (=1) | | -0.035 |
| | | (0.030) [0.242] |
| Num. observations | 13 494 | 13 494 |
| Num. participants | 2249 | 2249 |
| Num. groups | 751 | 751 |
| Controls | X | X |

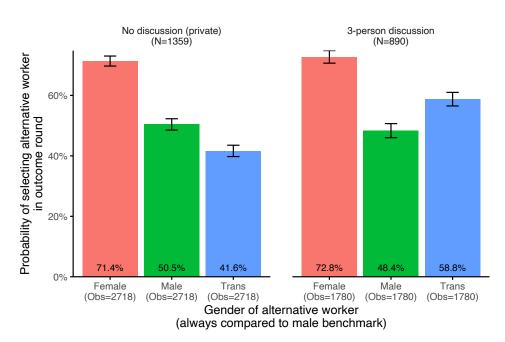
Notes: * p < 0.1, *** p < 0.05, **** p < 0.01. Standard errors are clustered at the group-of-3 level and are in parentheses. Standard p-values are in brackets. Unit of observation is the participant \times choice level. Sample includes the 3-person discussion arm and the No discussion (private) arm, in both phase 1 and 2. The outcome is whether the alternative worker (rather than the male benchmark worker) in the private choices in the outcome round. Worker is trans = 1 when the alternative worker is transgender, and is 0 when the alternative worker is male or female. Controls include stratum fixed effects; dummies for the rights videos; whether the individual was randomized into being offered 3 deliveries or 1 delivery, or was not part of this randomization; whether the alternative worker was shown on the right; phase fixed-effects; the relative # items offered; and the controls selected by double LASSO (see Section G.9). Relative reliability score is the reliability score (out of 10) of the alternative worker minus the benchmark worker. Reliability score is shown is 1 when the reliability score is shown. Relative reliability score is coded as 0 when it is not shown.

Table A17: Heterogeneity by demographic characteristics

| | | se trans in) (pairs with trans only) |
|-----------------------------------|-------------------|---|
| | Uninteracted term | Interacted term (x 3-person discussion) |
| | (1) | (2) |
| Female (=1) | 0.068* | -0.004 |
| | (0.038) [0.073] | (0.065) [0.951] |
| Speaks English (=1) | -0.016 | 0.037 |
| | (0.040) [0.683] | (0.067) [0.577] |
| Reads English (=1) | -0.016 | 0.023 |
| 0 , , | (0.033) [0.614] | (0.052) [0.662] |
| Hindu (=1) | 0.073** | -0.060 |
| , , | (0.029) [0.013] | (0.049) [0.223] |
| Bachelor's degree (=1) | -0.018 | -0.008 |
| 0 , , | (0.028) [0.526] | (0.049) [0.871] |
| Married (=1) | 0.057* | -0.065 |
| · , | (0.032) [0.071] | (0.053) [0.227] |
| Employed (=1) | 0.055* | -0.096* |
| 1 3 , , | (0.031) [0.082] | (0.050) [0.056] |
| Landlord (=1) | -0.017 | 0.088 |
| , , | (0.037) [0.648] | (0.059) [0.137] |
| Has children (=1) | -0.002 | -0.010 |
| , , | (0.023) [0.928] | (0.038) [0.784] |
| Employer (=1) | -0.015 | 0.077* |
| | (0.025) [0.556] | (0.042) [0.066] |
| Above med. hh size (=1) | 0.043* | -0.048 |
| , , | (0.024) [0.072] | (0.038) [0.213] |
| Above med. hh food exp. p.c. (=1) | -0.002 | 0.012 |
| | (0.022) [0.922] | (0.038) [0.760] |
| 3-person discussion | 0.279*** | |
| • | (0.086) [0.001] | |
| Num. observations | 4452 | 4452 |
| Num. participants | 2249 | 2249 |
| Num. groups | 751 | 751 |
| Controls | Χ | Χ |

Notes: * p < 0.1, *** p < 0.05, **** p < 0.01. Standard errors are clustered at the group-of-3 level and are in parentheses. Standard p-values are in brackets. Unit of observation is the participant \times choice level. Sample includes the 3-person discussion arm and the No discussion (private) arm, in both phase 1 and 2. The columns together show the results from one regression. Column 1 shows the coefficients without interaction with 3-person discussion. Column 2 shows the coefficients when interacted with 3-person discussion. The outcome is whether the transgender worker was selected in the private outcome round, restricting analysis to only choices that include a transgender worker. Additional controls include stratum fixed effects; dummies for the rights videos; whether the individual was randomized into being offered 3 deliveries or 1 delivery, or was not part of this randomization; whether the alternative worker was shown on the right; phase fixed-effects; relative # items offered; relative reliability score; whether the reliability score was shown.

Figure A18: Probability of selecting the alternative worker for each gender separately



Notes: The unit of observation is participant \times choice. The sample includes participants in the *No discussion* (*private*) and 3-person discussion round. Only choices from the private outcome round are included. The outcome is whether the participant selected the *alternative worker*, who could be male, female, or transgender, instead of the male benchmark worker. Each participant saw two choices where the alternative worker was female, two choices where the alternative worker was transgender.

Table A19: Legal rights video affects beliefs about the legal status of transgender people

| | Say trans have legal status (=1) | Say trans have legal status + correctly name at least one legal right (=1) | Number of legal rights correctly named | Not employing is illegal (=1) | Number of legal rights Not employing is illegal Avoiding on street is illegal correctly named (=1) | Summary index (Z) |
|------------------------|----------------------------------|--|---|-------------------------------|--|-------------------|
| | (1) | (2) | (3) | (4) | (5) | (9) |
| Rights messaging video | 600:0 | 0.038* | 0.200*** | -0.004 | -0.013 | 0.034 |
| | (0.014) [0.525] | (0.020) [0.055] | (0.050) [<0.001] | (0.015) $[0.802]$ | (0.018) [0.467] | (0.028) [0.218] |
| Legal rights video | 0.098*** | 0.195*** | 0.890*** | 0.034** | 0.034** | 0.269*** |
| | (0.011) [<0.001] | (0.018) [<0.001] | (0.054) [<0.001] | (0.014) $[0.016]$ | (0.017) [0.044] | (0.026) [<0.001] |
| Num. participants | 3397 | 3397 | 3397 | 3397 | 3397 | 3397 |
| Num. groups | 1134 | 1134 | 1134 | 1134 | 1134 | 1134 |
| Mean: Control video | 0.87 | 0.64 | 1.11 | 0.85 | 0.79 | 0.00 |
| Controls | × | × | × | × | × | × |

fixed effects; dummies for the discussion-arm treatments; whether the individual was randomized into being offered 3 deliveries or 1 delivery, or was not part of this legal rights named in response to this same question (coded as 0 if they say that transgender people do not have legal status). Not employing is illegal: after listening to a Notes: * p < 0.1, ** p < 0.05, *** p < 0.01. Standard errors are clustered at the group-of-3 level and are in parentheses. Randomization inference p-values are in brackets. Unit of observation is the participant. Sample includes all participants in all discussion-arm treatments, in both phase 1 and 2 of data collection. Controls include stratum randomization; phase fixed-effects; and the controls selected by double LASSO (see Section G.9). Say trans have legal status is an indicator for whether the participant responds transgender people hold in India in response to the question "What legal status do transgender people have?". Number of legal rights correctly named is the number of correct discriminatory vignette ("Two people approach someone for a job: a man and a transgender. The employer rejects the transgender because they are transgender."), the yes to "Do transgender people have legal status?". Correctly name at least one legal right indicates whether the participant was able to correctly name one legal right that participant said that the employer is breaking the law. Avoiding on street is illegal: after listening to a second discriminatory vignette ("A woman avoids a transgender person on the street, because they are transgender."), the participant said that the woman is breaking the law. Summary index (Z) is created by (i) normalizing each of the outcome variables in columns 1, 3, 4, and 5 by subtracting from the control-video mean and dividing by the control-video standard deviation; (ii) combining these normalized variables into an index with weights based on the inverse-covariance matrix (Anderson, 2008)

Table A20: Effect of rights video on predictions about others

| | Predicted % who pick trans (community) | Predicted % who pick trans (within group-of-3) |
|--|--|--|
| | (1) | (2) |
| Rights messaging video | 0.023** | 0.045** |
| | (0.011) [0.045] | (0.021)[0.033] |
| Legal rights video | 0.027** | 0.066*** |
| | (0.011) [0.015] | (0.020) [0.001] |
| Num. observations | 3397 | 6741 |
| Num. participants | 3397 | 3377 |
| Num. groups | 1134 | 1133 |
| Controls | X | X |
| p(Rights messaging video=Legal rights video) | 0.701 | 0.284 |
| p(Legal rights video=3-person discussion) | 0.326 | 0.000 |

Notes: * p < 0.1, ** p < 0.05, *** p < 0.01. Standard errors are clustered at the group-of-3 level and are in parentheses. Standard p-values are in brackets. Sample includes all participants in both phases.

Column (1): The unit of observation is the participant. The dependent variable is the incentivized prediction of the proportion of other people (how many out of 20) in the study who pick a transgender person to receive a delivery when shown a specific pair of workers. Each participant makes 3 incentivized predictions, one of which includes a transgender worker. Only the choice involving the transgender worker is included for analysis. Column (2): The unit of observation is the participant \times prediction. The dependent variable is whether the participant predicted that another person in their group selected a transgender worker in the private outcome round. The prediction is incentivized. Each participant made 2 predictions (one involving a transgender worker) for each of their 2 group members. The two predictions involving a transgender worker are included for analysis. Controls include stratum fixed effects; dummies for the discussion-arm treatments; phase fixed-effects; and the controls selected by double LASSO (see Section G.9).

Table A21: Effect of trans rights videos on attitudes and beliefs

| | # statements agreed with (list experiment) | Disapproves of discrimination (=1) | Likely or very likely to complete delivery (=1) |
|--|--|------------------------------------|--|
| | (1) | (2) | (3) |
| Anti-trans statement in list | 0.185*** | | |
| | (0.050) [<0.001] | | |
| Anti-trans statement in list \times Rights messaging video | -0.067 | | |
| | (0.053) [0.212] | | |
| Anti-trans statement in list × Legal rights video | 0.010 | | |
| | (0.052) [0.846] | | |
| Rights messaging video | | -0.006 | |
| | | (0.009) [0.464] | |
| Legal rights video | | 0.011 | |
| | | (0.008) [0.203] | |
| Photo is trans | | | -0.099*** |
| | | | (0.030) [<0.001] |
| Photo is trans × Rights messaging video | | | 0.058** |
| 0 0 | | | (0.025) [0.022] |
| Photo is trans × Legal rights video | | | 0.055** |
| | | | (0.025) [0.030] |
| Num. observations | 6794 | 6794 | 6794 |
| Num. participants | 3397 | 3397 | 3397 |
| Num. groups | 1134 | 1134 | 1134 |
| Question FEs | X | X | X |
| Participant FEs | X | | X |
| Discussion arm controls | X | X | Χ |
| Controls | X | Χ | Χ |

Notes: * p < 0.1, *** p < 0.05, **** p < 0.01. Standard errors are clustered at the group-of-3 level and are in parentheses. Standard p-values are in brackets. Unit of observation is the participant \times choice level. Sample includes all participants in both phases. *Column (1)*: dependent variable is the number of statements the participant agreed with on each of the lists of statements shown to them. Each participant sees both List A and List B, and the anti-trans statement ("In general, if I see a transgender person, I walk away") is randomly included in either List A or List B. *Question FEs* is a fixed effect for List B. *Column (2)*: the enumerator describes two scenarios, one in which an employer rejects a transgender individual, and another in which a woman avoids a transgender individual on the street. The dependent variable is whether the participant says the person's actions are "wrong". *Question FEs* is a fixed effect for the second scenario. *Column (3)*: the dependent variable is whether the participant says a worker is likely or very likely to complete a delivery after being shown a photo of the worker. Participants make two choices each, one of which includes a transgender photo. The order is randomized. *Question FEs* controls for the order of the choice.

Controls include stratum fixed effects; dummies for the discussion-arm treatments; phase fixed-effects; and the controls selected by double LASSO (see Section G.9).

Table A22: *No evidence of differential attrition*

| | Dep var: Follow-up survey completed (=1) | | | | | |
|-------------------------------|--|----------------------------------|--|--|--|--|
| | 3-person discussion sample (Phase 1 + 2) | Rights videos (all participants) | | | | |
| | (1) | (2) | | | | |
| 3-person discussion | -0.001 | | | | | |
| | (0.010) [0.881] | | | | | |
| Rights messaging video | | 0.000 | | | | |
| | | (0.010) [1.000] | | | | |
| Legal rights video | | 0.005 | | | | |
| | | (0.010) [0.581] | | | | |
| Num. observations | 2249 | 3397 | | | | |
| Num. participants | 2249 | 3397 | | | | |
| Num. groups | 751 | 1134 | | | | |
| Mean: No discussion (private) | 0.96 | | | | | |
| Mean: Control video | | 0.95 | | | | |

Notes: * p < 0.1, *** p < 0.05, *** p < 0.01. Standard errors are clustered at the group-of-3 level and are in parentheses. Standard p-values are in brackets. Unit of observation is the participant. Dependent variable is whether the follow-up survey was completed. Column (1) includes only participants in the *No discussion* (*private*) or the 3-person discussion arms, in both phases. Column (2) includes all participants in phase 2. Column (3) includes all participants in both phases. includes choices that involved a transgender worker.

Table A23: No evidence of geographical spillovers on the medium run choices 2-9 weeks later

| | Dep var: Chose trans in follow-up round (=1) | | | | =1) | |
|---|--|----------|-------------|----------|---------|---------|
| | Range | : 200m | Range: 500m | | Range | e: 1km |
| | (1) | (2) | (3) | (4) | (5) | (6) |
| 3-person discussion | 0.061*** | 0.066*** | 0.054** | 0.065*** | 0.051** | 0.060** |
| | (0.023) | (0.023) | (0.023) | (0.023) | (0.024) | (0.023) |
| | [0.008] | [0.005] | [0.021] | [0.005] | [0.030] | [0.010] |
| No discussion (private) + Above med. number of discussion groups nearby | 0.016 | | 0.001 | | -0.005 | |
| | (0.024) | | (0.025) | | (0.028) | |
| | [0.505] | | [0.969] | | [0.868] | |
| No discussion (private) + Above med. proportion of discussion groups nearby | | 0.025 | | 0.023 | | 0.013 |
| | | (0.024) | | (0.025) | | (0.025) |
| | | [0.280] | | [0.355] | | [0.605] |
| Num. observations | 4052 | 4032 | 4052 | 4050 | 4052 | 4050 |
| Num. participants | 2127 | 2127 | 2127 | 2127 | 2127 | 2127 |
| Num. groups | 745 | 745 | 745 | 745 | 745 | 745 |

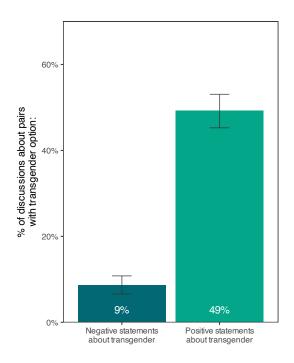
Notes: The table measures spillover effects in the follow-up round 2-9 weeks after the main data collection. No discussion (private) + Above med. number of discussion groups nearby is 1 if the participant was in the No discussion (private) arm and the number of other groups within a certain geographical range (given in the column header) who were in the 3-person or 2-person discussion arms is above the median. No discussion (private) + Above med. proportion of discussion groups nearby is 1 if the participant was in the No discussion (private) arm and the proportion of other groups within a certain geographical range (given in the column header) who were in the 3-person or 2-person discussion arms is above the median. All regressions control for the rights video and stratum fixed effects. * p < 0.1, ** p < 0.05, *** p < 0.01. Standard errors are clustered at the group-of-3 level and are in parentheses. p-values are in brackets. Only participants in the 3-person discussion and No discussion (private) arms are included. The omitted category is therefore No discussion (private) arm with below median number or proportion of discussion groups nearby. The dependent variable is whether the participant chose a transgender worker in the follow-up round 2-9 weeks after the main data collection.

Table A24: *Treatment round choices* (3-person discussion sample, Phases 1 and 2)

| | Chose w treatment | Chose trans in treatment round (=1) (pairs with trans only) | |
|--|----------------------|---|------------------|
| | (1) | (2) | (3) |
| Worker is trans × 3-person discussion | 0.198*** | 0.197*** | |
| | (0.031) [<0.001] | (0.029) [<0.001] | |
| Worker is trans | -0.085*** | | |
| | (0.015) [<0.001] | | |
| 3-person discussion | 0.007 | 0.004 | 0.199*** |
| | (0.023) [0.741] | (0.021) [0.860] | (0.022) [<0.001] |
| Num. observations | 8996 | 8996 | 4498 |
| Num. participants | 2249 | 2249 | 2249 |
| Num. groups | 751 | 751 | 751 |
| Mean: no discussion (private), worker is non-trans | 0.60 | 0.60 | |
| Mean: no discussion (private), worker is trans | 0.51 | 0.51 | 0.51 |
| Controls | | X | X |
| Controls interacted with worker is trans | | X | |

Notes: * p < 0.1, *** p < 0.05, *** p < 0.01. Standard errors are clustered at the group-of-3 level and are in parentheses. Randomization inference p-values are in brackets. Sample includes the 3-person discussion arm and the No discussion (private) arm, in both phase 1 and 2. The outcomes are based on treatment round choices, i.e., during the discussion in the 3-person discussion arm. The specification used is seen in equation 1, and is otherwise the same as Tables 1 and 2.

Figure A25: Participants in the discussion are more likely to say positive statements about transgender workers than negative statements



Notes: Unit of observation is the participant \times choice level. Only choices that include a transgender worker are included. Enumerators coded for each choice whether each participant said a positive statement about the transgender worker, a negative statement about the worker, or both. Participants are 5.7x (= 49%/9%) more likely to say a positive statement rather than a negative statement about transgender workers in the discussion. Sample used is the 3-person discussion arm only, in both phase 1 and phase 2.

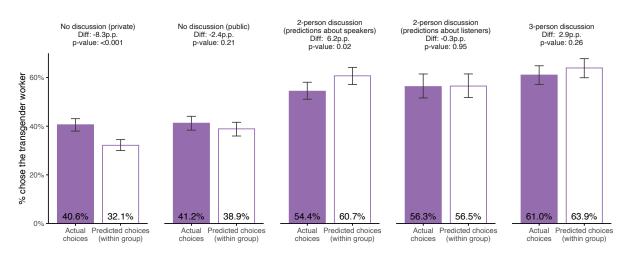


Figure A26: *Predictions about others in group (Phase 2)*

Notes: Sample includes all participants in phase 2. Unit of observation is participant \times prediction. Only choices that include a transgender photo are included. Hollow bars represent the probability that a participant predicts that their group-member selects a transgender delivery worker. The prediction was incentivized. Each participant made 2 predictions (one involving a transgender worker) for each of their 2 group members. The two predictions involving a transgender worker are included for analysis. Filled bars represent the actual probability that participants select a transgender worker in the outcome round (restricting to only choices for which another group member made a prediction). 2-person discussion (predictions about speakers) includes all predictions made about the private choices of the speakers in the discussion. 2-person discussion (predictions about listeners) includes all predictions made about the private choices of the people who just listened to the discussion. Discussion speakers (pooling 2-person and 3-person discussions) are predicted to choose transgender workers 5.7 p.p. more than discussion listeners (p=0.04).

Table A27: Mediation analysis of discussion using mechanism outcomes

| | Dep var: Chose trans in private outcome round | | | |
|--|---|-----------|-----------|-----------|
| | (1) | (2) | (3) | (4) |
| 3-person discussion | 0.155*** | 0.068*** | 0.165*** | 0.163*** |
| | (0.020) | (0.018) | (0.020) | (0.019) |
| | [< 0.001] | [< 0.001] | [< 0.001] | [< 0.001] |
| Predicted probability of others choosing trans (community) | 0.329*** | | | |
| | (0.031) | | | |
| | [< 0.001] | | | |
| Predicted probability of others choosing trans (group) | | 0.413*** | | |
| | | (0.019) | | |
| | | [< 0.001] | | |
| Disagreed with discrimination (=1) | | | 0.184*** | |
| | | | (0.042) | |
| | | | [<0.001] | |
| Trans likely to complete delivery (=1) | | | | 0.229*** |
| | | | | (0.018) |
| | | | | [<0.001] |
| Num. observations | 4498 | 4476 | 4498 | 4498 |
| Num. participants | 2249 | 2249 | 2249 | 2249 |
| Num. groups | 751 | 751 | 751 | 751 |
| Mean: No discussion (private) | 0.42 | 0.42 | 0.42 | 0.42 |

Notes: * p < 0.1, *** p < 0.05, **** p < 0.01. Standard errors are clustered at the group-of-3 level and are in parentheses. Standard p-values are in brackets. Unit of observation is the participant \times choice level. Sample includes the 3-person discussion arm and the No discussion (private) arm, in both phase 1 and 2. Only choices involving a transgender worker are included. The dependent variable is whether the transgender worker was selected in the private outcome round choices. Additional variables are based on the mechanism outcomes described in Appendix G. Controls include stratum fixed effects; dummies for the rights videos; whether the individual was randomized into being offered 3 deliveries or 1 delivery, or was not part of this randomization; whether the alternative worker was shown on the right; phase fixed-effects; relative reliability score; relative items offered; whether the reliability score was shown; and the controls selected by double LASSO (see Section G.9).

Table A28: Public treatment arm and discussions lead to convergence in behavior within a group

| Treatment | Sample | Round | ICC | 95% CI | N groups | p-val: (a)=(b) |
|-----------------------------|--------------|-----------|------|--------------|----------|----------------|
| (a) No discussion (private) | Phase 2 only | Treatment | 0.07 | [0.03, 0.11] | 253 | 0.06 |
| (b) No discussion (public) | | | 0.13 | [0.08, 0.19] | 199 | |
| (a) No discussion (private) | Phase 2 only | Outcome | 0.11 | [0.07, 0.16] | 253 | 0.12 |
| (b) No discussion (public) | | | 0.16 | [0.11, 0.22] | 200 | |
| (a) No discussion (private) | Phases 1 + 2 | Outcome | 0.10 | [0.07, 0.13] | 454 | 0.00 |
| (b) 3-person discussion | | | 0.23 | [0.19, 0.28] | 297 | |

Notes: Unit of observation is the participant \times choice. The variable of analysis is whether the participant selects a transgender worker, restricting to only choices where a transgender worker is shown. *ICC* denotes the intra-cluster correlation coefficient of this variable. The first two rows show results from choices in the treatment round. Rows 3-6 show results from choices in the private outcome round. In the treatment round, participants in a group are always shown the *same* options, regardless of their treatment option. In the outcome round, participants always see different options. 95% CI is calculated using the exact confidence limit equation from Searle & Gruber (2016). p-values are calculated using randomization inference that permutes the treatment status of each individual in the relevant treatment arms 1000 times.

Table A29: *Effects on hypothetical choices after 2–9 weeks for mechanism treatments*

| | Chose trans in |
|---|-------------------------|
| | follow-up round (=1) |
| | (pairs with trans only) |
| | (1) |
| 3-person discussion | 0.074** |
| | (0.031)[0.016] |
| Speaker (2-person discussion) | 0.088*** |
| | (0.030) [0.004] |
| Listener (2-person discussion) | 0.114*** |
| | (0.034) [<0.001] |
| No discussion (public) | -0.002 |
| | (0.025) [0.949] |
| Num. observations | 4160 |
| Num. participants | 2080 |
| Num. groups | 738 |
| Outcome mean [†] : no discuss (priv.), worker trans | 0.46 |
| p(3-person discussion=Speaker (2-person discussion)) | 0.714 |
| p(3-person discussion=Listener (2-person discussion)) | 0.324 |
| p(3-person discussion=No discussion (public)) | 0.022 |
| p(Speaker (2-person discussion)=Listener (2-person discussion)) | 0.460 |
| p(Speaker (2-person discussion)=No discussion (public)) | 0.006 |
| p(Listener (2-person discussion)=No discussion (public)) | 0.001 |

Notes: * p < 0.1, ** p < 0.05, *** p < 0.01. Standard errors are clustered at the group-of-3 level and are in parentheses. Standard p-values are in brackets. Unit of observation is the participant \times choice level. Sample includes all participants in phase 2. Outcome is whether the transgender worker was chosen; only pairs involving a transgender worker are included. Controls include stratum fixed effects; dummies for the discussion-arm treatments; whether the alternative worker was shown on the right; phase fixed-effects; and the controls selected by double LASSO (see Section G.9).

Table A30: *Effect of discussion on private grocery pick-up choices (phase 2 only)*

| | Chose worker in private pick-up round (=1) | | Chose trans in private pick-up round (=1) (trans pairs only) | |
|--|--|-----------------|--|--|
| | (1) | (2) | (3) | |
| Worker is trans | -0.291*** | | | |
| | (0.020) [<0.001] | | | |
| Worker is trans \times 3-person discussion | 0.117*** | 0.115*** | | |
| | (0.039) [0.003] | (0.038) [0.002] | | |
| 3-person discussion | 0.011 | 0.010 | 0.123*** | |
| | (0.023) [0.639] | (0.023) [0.650] | (0.030) [<0.001] | |
| Worker is trans × Speaker (2-person discussion) | 0.109*** | 0.109*** | | |
| | (0.036) [0.003] | (0.036) [0.002] | | |
| Speaker (2-person discussion) | 0.021 | 0.018 | 0.126*** | |
| | (0.022) [0.344] | (0.021) [0.392] | (0.029) [<0.001] | |
| Worker is trans × Listener (2-person discussion) | 0.113*** | 0.113*** | | |
| | (0.042) [0.007] | (0.041) [0.006] | | |
| Listener (2-person discussion) | 0.022 | 0.016 | 0.125*** | |
| | (0.027)[0.415] | (0.026) [0.532] | (0.033) [<0.001] | |
| Worker is trans \times No discussion (public) | 0.032 | 0.031 | | |
| | (0.029) [0.269] | (0.029) [0.283] | | |
| No discussion (public) | -0.021 | -0.020 | 0.009 | |
| | (0.019) [0.273] | (0.018) [0.280] | (0.022) [0.678] | |
| Num. observations | 8872 | 8872 | 4436 | |
| Num. participants | 2218 | 2218 | 2218 | |
| Num. groups | 741 | 741 | 741 | |
| Outcome mean [†] : no discuss (priv.), worker non-trans | 0.63 | 0.63 | | |
| Outcome mean [†] : no discuss (priv.), worker trans | 0.34 | 0.34 | 0.34 | |
| Controls | | X | X | |
| Controls interacted with worker is trans | | X | | |

Notes: * p < 0.1, *** p < 0.05, **** p < 0.01. Standard errors are clustered at the group-of-3 level and are in parentheses. Standard p-values are in brackets. Unit of observation is the participant \times choice level. Sample includes all participants in phase 2. Column (3) only includes choices that involved a transgender worker. Participants saw 4 options, and were asked which worker they would prefer to organize a private grocery pick-up with. Neither the enumerator nor a participants' group members knew what they selected. In columns (1) and (2), the outcome is whether the *alternative worker* (rather than the male *benchmark worker*) the private grocery pick-up round. In column (3), it is whether the transgender worker was selected. *Worker is trans* = 1 when the alternative worker is transgender, and is 0 when the alternative worker is male or female. The specification used is seen in equation 1. Controls include stratum fixed effects; dummies for the discussion-arm treatments; whether the alternative worker was shown on the right; phase fixed-effects; and the controls selected by double LASSO (see Section G.9). In column (2), controls are interacted with *Worker is trans*, so the coefficient on *Worker is trans* is not shown.

Table A31: Correlation between dominance in discussion and post-discussion pro-trans choices (3-person discussion arm only)

| | Dep var: Chose trans in private outcome round (=1) | | | |
|--|--|-----------------|-----------------|--|
| | Combined index (Z) | Spoke first | Was dominant | |
| | (1) | (2) | (3) | |
| Dominance index (Z) | -0.033** | | | |
| | (0.016) [0.037] | | | |
| Dominance index - transgender choices only (Z) | 0.048*** | | | |
| | (0.015)[0.002] | | | |
| P(spoke first) | | -0.098 | | |
| | | (0.064) [0.125] | | |
| P(spoke first) - transgender choices only | | 0.107** | | |
| | | (0.048) [0.027] | | |
| P(dominated conversation) | | | -0.099 | |
| | | | (0.074) [0.184] | |
| P(dominated conversation) - transgender choices only | | | 0.149** | |
| | | | (0.063) [0.019] | |
| Num. observations | 1776 | 1776 | 1776 | |
| Num. participants | 890 | 890 | 890 | |
| Num. groups | 297 | 297 | 297 | |

Notes: $P(spoke\ first)$ is the probability that a participant spoke first in their group in the discussion of a choice, as marked by enumerator observations. The mean is 33%. P(dominated) is the probability that a participant dominated the discussion of a choice, as marked by enumerator observations. The mean is 55%. $Dominance\ index\ (Z)$ is the sum of normalized (Z-index) values for $P(spoke\ first)$ and P(dominated). Only 3-person discussion arm is included. * p < 0.1, ** p < 0.05, *** p < 0.01. Standard errors are clustered at the group-of-3 level and are in parentheses. p-values are in brackets. Unit of observation is the participant \times choice level. Outcome is whether the transgender worker was selected in the private outcome round (i.e., after the discussion). Controls include stratum fixed effects; dummies for the rights videos; whether the alternative worker was shown on the right; the relative # items offered by the alternative worker, the relative reliability score of the worker, and a dummy for whether the reliability score was shown.

Gender

Pro-social

Worker details

Negative

Other reason

Other reason

Other season

Office includes trans & chose transgender worker

Choice includes trans & didn't choose transgender worker

Choice includes trans & didn't choose transgender worker

Solve 75% 100%

% of choices with this reason cited

Figure A32: Reasons cited in the 3-person discussions

Notes: Unit of observation is a group × choice. Sample is the 3-person discussion arm in both phase 1 and 2. Confidence intervals are based on a bootstrapped binomial distribution. One enumerator observed the discussion and marked the main reasons that the participants said they were selecting the chosen option during the discussion. Gender includes saying that the worker is transgender, male, or female. Pro-social reasons include (i) wanting to give an opportunity or help the worker, (ii) saying that the worker is also human, (iii) saying that the chosen worker seems poor, (iv) saying "We shouldn't discriminate". Items is when participants say they chose the option because it offered more items. Worker includes saying (i) it would be easy to talk with the worker, (ii) the choice is based on how the worker looks / the photo, (iii) the worker seeming reliable, (iv) the worker seeming friendly, (v) it being easy to relate to the worker, (vi) the perceived age of the worker. Worker details includes reasons based on written details on the worker profile: (i) the reliability score, (ii) whether they speak English, (iii) their experience, or (iv) their education. Negative is when the reason cited is a negative comment about the worker that was not chosen (e.g., the other person looks scary or indecent).

Figure A33: Word cloud: most relatively common words in discussions about transgender workers (excluding the word "transgender") employment

marginalizedgender
exclude importance
language deserveshouldn...t
society person fine
accept equal
giving chance choosing
speak

Opportunity
people job rights to hard
provide don...t
chose reason priority respect
trains feel

Notes: Using transcript data from discussions, I count the relative frequency of all words used by participants. I exclude stop words such as "a" or "the". The cloud shows words for which the *difference* in relative frequency when discussing transgender workers vs non-transgender workers is highest. The word "transgender" scores highest on this measure but is excluded.

Table A34: Discussion effect is robust to controlling for other photo characteristics

| | | Chose worker in private outcome round (=1) | |
|---|------------------|--|--|
| | (1) | (2) | |
| Worker is trans \times 3-person discussion | 0.200*** | 0.200*** | |
| 1 | (0.035) [<0.001] | (0.035) [<0.001] | |
| Worker is trans | -0.193*** | -0.193*** | |
| | (0.025) [<0.001] | (0.025) [<0.001] | |
| 3-person discussion | -0.017 | -0.017 | |
| • | (0.018) [0.363] | (0.018) [0.349] | |
| Diff. in perc. wealth (Z) | 0.000 | -0.027 | |
| | (0.018) [0.989] | (0.023) [0.256] | |
| Diff. in perc. age (Z) | -0.021 | -0.024 | |
| | (0.013) [0.118] | (0.018) [0.169] | |
| Diff. in perc. Scheduled Caste (Z) | -0.011 | -0.028* | |
| () | (0.013) [0.423] | (0.017) [0.094] | |
| Diff. in perc. educated (Z) | -0.011 | -0.005 | |
| | (0.025) [0.656] | (0.033) [0.877] | |
| Diff. in perc. neatly dressed (Z) | 0.011 | 0.021 | |
| () | (0.017) [0.496] | (0.021) [0.309] | |
| Diff. in comfort talking (Z) | -0.005 | 0.011 | |
| 2 m in connect taxang (2) | (0.026) [0.836] | (0.035) [0.746] | |
| Diff. in feeling unsafe at home (Z) | -0.044* | -0.011 | |
| Din. in recinity disoure at nome (2) | (0.023) [0.061] | (0.029) [0.693] | |
| Diff. in worried about talking to family (Z) | 0.015 | -0.014 | |
| Diff. In Worried about talking to family (2) | (0.023) [0.515] | (0.032) [0.647] | |
| Diff. in spouse unhappy if talking (Z) | 0.034** | 0.048*** | |
| Diff. in spouse unitappy if talking (2) | (0.014) [0.016] | (0.018) [0.010] | |
| 3-person discussion \times Diff. in perc. wealth (Z) | (0.014) [0.010] | 0.062* | |
| 5-person discussion × Din. in perc. wearin (2) | | (0.037) [0.089] | |
| 3-person discussion \times Diff. in perc. age (Z) | | 0.011 | |
| 5-person discussion × Din. in perc. age (2) | | (0.026) [0.676] | |
| 2 person discussion × Diff in pers Schoduled Caste (7) | | 0.043 | |
| 3-person discussion \times Diff. in perc. Scheduled Caste (Z) | | | |
| 2 person discussion × Diff in person durated (7) | | (0.027) [0.108] | |
| 3-person discussion \times Diff. in perc. educated (Z) | | -0.009 | |
| 2 marson discussion v Diff in more mostly duogood (7) | | (0.051) [0.865] | |
| 3-person discussion \times Diff. in perc. neatly dressed (Z) | | -0.026 | |
| 2 marson discussion v Diff in comfort talking (7) | | (0.032) [0.421] | |
| 3-person discussion \times Diff. in comfort talking (Z) | | -0.043 | |
| 2 1: | | (0.053) [0.422] | |
| 3-person discussion \times Diff. in feeling unsafe at home (Z) | | -0.078* | |
| 2 1: | | (0.044) [0.081] | |
| 3-person discussion \times Diff. in worried about talking to family (Z) | | 0.069 | |
| 2 margan diamentary Diff in an array of the little (77) | | (0.047) [0.143] | |
| 3-person discussion \times Diff. in spouse unhappy if talking (Z) | | -0.033 (0.027) [0.200] | |
| | | (0.027) [0.209] | |
| Num. observations | 4213 | 4213 | |
| Num. participants | 2249 | 2249 | |
| Num. groups | 751 | 751 | |

Notes: This table shows the effect of the discussion on the probability of choosing the alternative worker when controlling for the *characteristics* of the photos. Photo characteristics were measured using a supplementary online survey (Dec 2023–Jan 2024), in which a sample of 500 new participants reported their perceptions of whether worker photos looked like they were rich, old, from a scheduled caste/tribe, educated, their most likely religion, and whether they were neatly dressed. They also rated photos as to whether they would (i) feel comfortable talking to the worker; (ii) feel unsafe if the worker visited their home; (iii) feel worried if the worker spoke to their family; (iv) think that their spouse would be unhappy if they spoke to the worker. Participants were recruited using Facebook advertisements, were 50% female, and were all current residents of Tamil Nadu. A subset of 30 photos (10 male, 10 female, 10 transgender) were rated. Each photo received between 74 and 98 ratings. Ratings were converted into Z-scores. The explanatory variables used is the *difference* in the Z-scores between the alternative worker and the benchmark worker. The outcome is whether the participant selected the alternative worker in the private outcome round. * p < 0.1, *** p < 0.05, **** p < 0.01. Standard errors are clustered at the group-of-3 level and are in parentheses. Standard p-values are in brackets. Sample is phase 1 and 2, only No discussion (private) and 3-person discussion arms.

Table A35: Discussion participants are not more likely to guess purpose of the experiment and are less likely to remember the word "transgender"

| | Remembered word 'transgender' (=1) (Phase 1 only) | Correctly guess purpose (=1) (after main outcome) | Correctly guess purpose (=1) (end of experiment) | |
|--|---|---|--|--|
| | (1) | (2) | (3) | |
| 3-person discussion | -0.041* (0.024) [0.097] | 0.007 (0.012) [0.534] | 0.007 (0.013) [0.608] | |
| Proportion of non-trans words remembered | 0.189** (0.080) [0.019] | | | |
| Num. observations | 1179 | 2249 | 2249 | |
| Num. participants | 1179 | 2249 | 2249 | |
| Num. groups | 393 | 7 51 | 751 | |
| Mean: No discussion (private) | 0.75 | 0.08 | 0.12 | |
| Mean: 3-person discussion | 0.71 | 0.09 | 0.13 | |
| Controls | X | X | Х | |

Notes: * p < 0.1, ** p < 0.05, *** p < 0.01. Standard errors are clustered at the group-of-3 level and are in parentheses. p-values are in brackets, and use randomization inference for the 3-person discussion coefficients. Unit of observation is the participant level. Sample includes the 3-person discussion arm and the No discussion (private) arm. Column (1) includes only phase 1, since salience module was only included in phase 1. Columns (2) and (3) include both phases 1 and 2.

Column (1). Participants were read two lists of words, described in Section G.4, and were asked to recall as many of the words as possible. Outcome is whether the participant remembered the word transgender. I control for the proportion of other words remembered.

Columns (2) and (3). Participants were asked what they thought the purpose of the study was twice: once after the main outcome round (column 2), and again at the end of the session (column 3). I class people as having correctly guessed the study's purpose if they say it is to measure preferences for hiring transgender individuals. Outcome is whether they correctly guessed the purpose of the study.

Additional controls include: stratum fixed-effects; phase fixed-effects (for columns 2 and 3 only); dummies for rights videos; and controls selected by double LASSO (see Section G.9).

Table A36: Treatment effect is not driven by people who correctly guess the purpose of the experiment, people with high social desirability scores, or people for whom "transgender" was salient

| | Chose tra | ıns in priva | te outcome | round (=1) |
|---|---|--------------|------------|------------|
| | (0.061) [0.478] 0.064** (0.032) [0.048] nt) 0.020 (0.052) [0.695] -0.023 (0.033) [0.486] -0.014 (0.050) [0.786] 0.043 (0.039) [0.268] 0.000 (0.025) [0.988] | | 1 only | |
| | (1) | (2) | (3) | (4) |
| 3-person discussion | 0.169*** | 0.164*** | 0.164*** | 0.133*** |
| | ` ′ | | | |
| | | [<0.001] | [<0.001] | [0.005] |
| Correctly guessed purpose (after main outcome) | | | | |
| | | | | |
| | | | | |
| 3-person discussion \times Correctly guessed purpose (after main outcome) | | | | |
| | | | | |
| | [0.478] | | | |
| Correctly guessed purpose (end of experiment) | | | | |
| | | | | |
| | | [0.048] | | |
| 3-person discussion × Correctly guessed purpose (end of experiment) | | | | |
| | | | | |
| | | [0.695] | | |
| Above median SDB score | | | | |
| | | | | |
| | | | | |
| 3-person discussion × Above median SDB score | | | | |
| | | | | |
| | | | [0.786] | |
| Transgender word remembered | | | | |
| | | | | |
| | | | | [0.268] |
| Above median proportion of non-trans words remembered | | | | 0.000 |
| | | | | |
| | | | | |
| 3-person discussion \times Transgender word remembered | | | | 0.031 |
| | | | | (0.054) |
| | | | | [0.569] |
| Num. observations | 4498 | 4498 | 2358 | 2358 |
| Num. participants | 2249 | 2249 | 1179 | 1179 |
| Num. groups | 751 | 751 | 393 | 393 |
| Controls | X | X | X | Χ |

Notes: * p < 0.1, *** p < 0.05, *** p < 0.01. Standard errors are clustered at the group-of-3 level and are in parentheses. p-values are in brackets, and use randomization inference for the 3-person discussion coefficients. Unit of observation is the participant × choice level. Sample includes the 3-person discussion arm and the No discussion (private) arm. Columns (1) and (2) include both phases 1 and 2. Columns (3) and (4) include only phase 1, when the SDB and salience modules were included. Only choices that include a transgender worker are included. The outcome is whether the participant chose the transgender worker in the private outcome round. Columns (1) and (2). Participants were asked what they thought the purpose of the study was twice: once after the main outcome round (column 1), and again at the end of the session (column 2). I class people as having correctly guessed the study's purpose if they say it is to measure preferences for hiring transgender individuals. Column (3). SDB score is the social desirability score based on the Crowne & Marlowe (1960) index, described in Section G.3. Column (4). Participants were read two lists of words, described in Section G.4, and were asked to recall as many of the words as possible. Transgender word remembered indicates that the participant remembered more than 9 out of 17 of the other words in the two lists. Additional controls in all columns include: stratum fixed-effects; phase fixed-effects (for columns 1 and 2 only); dummies for rights videos; and controls selected by double LASSO (see Section G.9).

Table A37: No significant differences in effect of the rights videos for participants who correctly guess the purpose, have high SDB score, or remember the word "transgender".

| | Chos | e trans in private | outcome round | (=1) |
|---|------------------------------|---|---|---------------------------|
| | Phase | s 1 + 2 | Phase | 1 only |
| | (1) | (2) | (3) | (4) |
| Rights messaging video | 0.044** (0.020) [0.028] | 0.049** (0.020) [0.016] | -0.026 (0.056) [0.638] | -0.039 (0.059) [0.504] |
| Legal rights video | 0.081*** (0.019) [<0.001] | 0.079*** (0.020) [<0.001] | -0.012 (0.054) [0.829] | -0.058 (0.057) [0.309] |
| Correctly guessed purpose (after main outcome) | 0.049 (0.117) [0.678] | ,,,,,,,,,,,,,,,,,,,,,,,,,,,,,,,,,,,,,,, | ,,,,,,,,,,,,,,,,,,,,,,,,,,,,,,,,,,,,,,, | , ,, |
| Rights messaging video \times Correctly guessed purpose (after main outcome) | -0.021 (0.065) [0.742] | | | |
| Legal rights video × Correctly guessed purpose (after main outcome) | -0.072 (0.063) [0.255] | | | |
| Correctly guessed purpose (end of experiment) | | 0.031 (0.045) [0.500] | | |
| Rights messaging video \times Correctly guessed purpose (end of experiment) | | -0.047 (0.054) [0.386] | | |
| $Legal\ rights\ video\times Correctly\ guessed\ purpose\ (end\ of\ experiment)$ | | -0.040 (0.054) [0.462] | | |
| Above median SDB score | | (1111) | -0.062 (0.042) [0.145] | |
| Rights messaging video \times Above median SDB score | | | 0.071 (0.061) [0.244] | |
| Legal rights video \times Above median SDB score | | | 0.030 (0.061) [0.627] | |
| Transgender word remembered | | | (0.001) [0.023] | 0.002 (0.042) [0.962] |
| Above median proportion of non-trans words remembered | | | | 0.002 (0.024) [0.927] |
| Rights messaging video \times Transgender word remembered | | | | 0.091 (0.068) [0.184] |
| Legal rights video \times Transgender word remembered | | | | 0.091 (0.062) [0.142] |
| Num. observations | 6794 | 6794 | 2358 | 2358 |
| Num. participants | 3397 | 3397 | 1179 | 1179 |
| Num. groups | 1134 | 1134 | 393 | 393 |
| Controls | X | X | X | X |

Notes: * p < 0.1, ** p < 0.05, *** p < 0.01. * p < 0.1, ** p < 0.05, *** p < 0.01. * p < 0.05, *** p < 0.05, *** p < 0.01. Standard errors are clustered at the group-of-3 level and are in parentheses. p-values are in brackets, and use randomization inference for the 3-person discussion coefficients. Unit of observation is the participant \times choice level. Sample includes the 3-person discussion arm and the No discussion (private) arm. Columns (1) and (2) include both phases 1 and 2. Columns (3) and (4) include only phase 1, when the SDB and salience modules were included. Only choices that include a transgender worker are included. The outcome is whether the participant chose the transgender worker in the private outcome round. Columns (1) and (2). Participants were asked what they thought the purpose of the study was twice: once after the main outcome round (column 1), and again at the end of the session (column 2). I class people as having correctly guessed the study's purpose if they say it is to measure preferences for hiring transgender individuals. Column (3). SDB score is the social desirability score based on the Crowne & Marlowe (1960) index, described in Section G.3. Column (4). Participants were read two lists of words, described in Section G.4, and were asked to recall as many of the words as possible. Transgender word remembered indicates that the participant recalled the word "transgender". Above median proportion of non-trans word remembered indicates that the participant remembered more than 9 out of 17 of the other words in the two lists. Additional controls in all columns include: stratum fixed-effects; phase fixed-effects (for columns 1 and 2 only); dummies for rights videos; relative # of items offered; relative reliability score; a dummy for whether the reliability score is shown; and controls selected by double LASSO (see Section G.9).

Table A38: Discussion effect is robust to increasing the stakes by offering 3 deliveries from the same worker

| | Chose worker in outcome round (=1) | | Chose trans in outcome round (=1) (pairs with trans only) |
|--|------------------------------------|-----------------|---|
| | (1) | (2) | (3) |
| Worker is trans | -0.089** | | |
| | (0.042) [0.038] | | |
| 3-person discussion | 0.045 | 0.029 | 0.209*** |
| | (0.032) [0.163] | (0.029) [0.325] | (0.048) [<0.001] |
| 3 deliveries | 0.030 | 0.032 | -0.051 |
| | (0.033) [0.374] | (0.028) [0.254] | (0.048) [0.293] |
| Worker is trans \times 3-person discussion | 0.167*** | 0.179*** | |
| | (0.059) [0.005] | (0.059) [0.003] | |
| Worker is trans \times 3 deliveries | -0.102* | -0.085 | |
| | (0.060) [0.090] | (0.058) [0.147] | |
| 3-person discussion \times 3 deliveries | -0.019 | -0.005 | -0.056 |
| | (0.044) [0.667] | (0.040) [0.904] | (0.074) [0.450] |
| Worker is trans \times 3-person discussion \times 3 deliveries | -0.022 | -0.044 | |
| | (0.086) [0.794] | (0.085) [0.608] | |
| Num. observations | 3492 | 3492 | 1164 |
| Num. participants | 582 | 582 | 582 |
| Num. groups | 194 | 194 | 194 |
| Controls | | X | X |
| Controls interacted with worker is trans | | X | |

Notes: * p < 0.1, ** p < 0.05, *** p < 0.01. Standard errors are clustered at the group-of-3 level and are in parentheses. randomization inference p-values are in brackets. Unit of observation is the participant \times choice level. Sample includes only the subsample of 582 individuals in phase 1 who were randomized into either receiving 1 delivery (N=288) or 3 deliveries (N=294). Participants who were offered 3 deliveries were (truthfully) told that they would receive 3 deliveries from the same worker, giving items of the same value each time. Phase 1 only included the 3-person discussion arm and the No discussion (private) arm. Column (3) only includes choices that involved a transgender worker. In columns (1) and (2), the outcome is whether the alternative worker (rather than the male benchmark worker) in the private choices in the outcome round. In column (3), it is whether the transgender worker was selected. Worker is trans = 1 when the alternative worker is transgender, and is 0 when the alternative worker is male or female. The specification used is seen in equation 1. Controls include stratum fixed effects; dummies for the rights videos; whether the alternative worker was shown on the right; and the controls selected by double LASSO (see Section G.9). In column (2), controls are interacted with Worker is trans, so the coefficient on Worker is trans is not shown. Columns (2) and (3) also include controls for the relative # items offered by the alternative worker, the relative reliability score of the worker, and a dummy for whether the reliability score was shown.

B Ethical considerations

Understanding how to reduce discrimination towards the transgender community in India is of social importance. The study was designed to yield a revealed-preference measure of discrimination based on choices with real stakes. Having real choices rather than hypothetical choices was crucial for measuring discrimination in a way that was less vulnerable to concerns about social desirability bias and experimenter demand effects, and therefore for understanding methods for reducing such discrimination. However, it meant that the design had to trade off multiple ethical considerations - most notably trying to avoid explicitly deceiving respondents while also protecting transgender workers from harm.

There is an important concern that the protocol may be seen as deceptive for the participants because they were unlikely to receive a delivery from a transgender worker. This concern, nevertheless, had to be balanced against the risks that transgender workers would have faced if they had carried out deliveries. If transgender workers were to visit the homes of participants, they could have been vulnerable to stigma and abuse. The randomization was designed to avoid this as much as possible while also truthfully telling participants that they could receive a delivery from any of the workers they chose. For the few transgender workers who actually carried out a delivery, the worker was accompanied by a full team of 2-3 enumerators throughout the entire process. Interaction between the transgender worker and participant was reduced to a minimum, and the other enumerators were trained to avoid conflict and protect the worker. This design protected transgender workers as much as possible while also not deceiving respondents and allowing truthful revealed preference responses.

A second concern is that while the reliability score shown on some of the worker profiles was truthful, participants were not given enough context to interpret it correctly. Using the reliability score was important for examining whether discrimination against transgender workers in this context was *statistical*. If discrimination was reduced when the score was displayed, this would indicate that statistical discrimination contributed to total discrimination. This distinction has important policy implications: it may be easier to reduce statistical discrimination by informing about transgender workers' productivity, whereas reducing taste-based discrimination requires changing attitudes or leveraging social pressure.

The reliability score was a truthful report of how many deliveries a worker successfully carried out in a training exercise. However, participants were unaware that workers carried out multiple training exercises with different durations, and that these yielded different scores. Participants were told (e.g.) "8/10 means that out of 10 deliveries they had to make in a training exercise, 8 times they successfully delivered." Importantly, everything they were told was true, and they were not given any additional false detail about the nature of the exercise: for example, they were not told that the exercise was only done once. This mimics real-world situations, in which employers often have incomplete sources of information about job candidates.

Finally, the primary reason participants cared about reliability was to ensure that they would actually receive a delivery. In practice, we completed deliveries to 95.7% of the participants. Participants were therefore always in fact choosing a delivery worker who was extremely reliable, so any misleading inference from the reliability score did not cost them materially.

C Discussion design details

To encourage people to speak up in the discussions, the surveyor leading the discussion asked icebreaker questions before the treatment round started. In the *No discussion (public)* arm, participants sat together in a group and also took part in this icebreaker activity. *No discussion (private)* participants were asked the same icebreaker questions, but individually and in private.

To encourage discussion about a number of different characteristics in the treatment round, 2 out of the 4 choice-pairs in the treatment round included information about experience and language for both workers, and all choice-pairs included the reliability score for both workers.

The enumerator who led the discussion was told to prompt participants to speak using neutral questions that did not lead the participants to prefer one option or the other (for example, "What are the differences between A and B"). They were also explicitly told never to use the word transgender themselves, in order to avoid revealing the purpose of the experiment to the participants.

For the 2-person discussion, the enumerator leading the discussion also asked the listener if he or she heard the choice being made by the speakers, along with the reason given by the speakers. If the listener did not hear, the speakers were asked to repeat themselves.

The discussion script used by the enumerator leading the discussion is below (Section C.1).

C.1 Written discussion script for facilitator

1. Explain discussion

We will now have a group discussion. We value your opinion a lot. So for this discussion:

- We want to hear your opinion.
- Each person's experiences and opinions are important.
- If you don't agree, you will need to convince the other people in your group.

1b. Consent to audio recording

To make sure we fully understand your discussion, we would like to record the audio. The audio will be fully anonymized, no-one will know that it was you that was talking in the audio. Do you agree to us recording the audio?

2. Icebreaker

We want to first play a game. We will show you a picture of an item. You need to give clues to your group, and get them to guess the item. You can't say the name of the item.

For example, if I have the word "water", I could say "thirsty".

[Ask colleague to show first item to respondent 1].

[Repeat for all 3 respondents.]

2b. General discussion

- 1. If you could choose any film star to deliver groceries to your home, who would you choose? Why? Do you agree/disagree?
- What do you think of the working conditions for Swiggy & Zomato workers? Why? Do you agree/disagree? Can you give me an example?
- 3. How do you think companies should improve safety for delivery workers? Why? Do you agree/disagree? Can you give me an example?

3. Hiring discussion

- So far, different videos have been shown to different participants. This way, we can understand what people know about worker rights and consumer rights.
- We would like to hear your thoughts on our delivery options. We want you to discuss the advantages and disadvantages of each option.
- You should consider 3 things: (i) Person and their details (ii) Items, (iii) Conversation for 15minutes.
- You will then make a **collective choice** to decide which option you prefer.
- In the first round, you will do this for 4 pairs. If one of these pairs is selected by the scratch-card, you will all actually receive a delivery from that person.
- Since you are all in the same location, this makes it <u>easier for us to organize</u> the deliveries.
- Later, you will each do <u>6 more choices individually</u> and in private. Do you have any questions?
- [Ask assistant to give out choice sheets.]

For each pair (x4)

- **Introduction questions:** (do not mention "transgender")
 - What are the differences between A and B?
 - What are the advantages / disadvantages of A/B?
 - What do you think about the photos?
 - What do you think about the details?
 - What do you think about the items?
- **Prompts** (ask questions that cannot be answered with yes/no, do not mention "transgender")
 - "Why do you think that?"
 - "Why do you think that?"
 "What's your take on this?"
 - 3. "Can you talk about that more?"
 - "Help me understand what you mean"
 - "Can you give an example?"
 - "What else do you think about this?"
 - 7. Ask them to ask each other what they think "Don't tell me, tell it to your neighbours"

[2-person discussion only, to the listener]

- o Did you hear what other people chose?
- Did you ask what the reason was?
- [If they say no ask speakers to repeat their preferences and reasons to the listener.]

D Video scripts

Slide 1:



Hello. In this video, we are going to talk about what rights people have when you purchase groceries from someone.

Slide 2:



Translation of slide text: What are rights?

First, let's talk about what rights are. Rights are rules about what people are entitled to.

Slide 3:



Translation of slide text: Consumer rights

For example, when you make a purchase, you have the right to complain if the purchase is unfair. This is called your consumer right.

Slide 4 – Legal rights video only:



Translation of slide text: Transgender people

As another example, the Supreme Court of India, the most powerful legal institution in the country, gave the thirunangai people all the fundamental rights under the Constitution of India as others in India. The law therefore gives them the right to

housing, employment, and education without discrimination. All these rights that you have, they also have according to the law.

Slide 4 – Rights messaging video only:



Translation of slide text: Transgender people

As another example, transgender people should have the same fundamental rights as others in India. They should have the right to housing, employment, and education without discrimination. All these rights that you have, they should also have.

Slide 4 – Control video only:



Translation of slide text: Voting rights

As another example, some people have the right to vote. If you have the right to vote, you can elect your representatives. That means you can choose who should be in power and who should make decisions on your behalf.

Slide 5:



Finally, the delivery workers, such as those that work in Zomato or Swiggy, should have worker rights. For example, some delivery workers think that they should have the right to employment benefits such as ESI/PF/Insurance.

E Pre-analysis plan

The study was pre-registered in the AEA registry under the ID # AEARCTR-0010953. Two pre-analysis plans were uploaded: the first in March 2023, corresponding to the start of phase 1, and the second in May 2023, corresponding to the start of phase 2. In phase 1, I faced data quality issues and unexpectedly low survey productivity in the first 2 days of data collection. This, along with a tight budget, meant that I decided to cut the sample size and the survey length, resulting in design changes relative to the phase 1 pre-analysis plan. As noted in the main text, phase 2 of data collection was added to the design upon the receipt of additional funding in the course of the experiment, resulting in the updated pre-analysis plan. I outline all the deviations from the pre-analysis plan, along with their justifications, below.

E.1 Phase 1

- *Mixed-video arm*. In phase 1, I had planned to include 450 individuals in a "mixed-video" arm. Because of budget constraints and low productivity, I decided at the start of phase 1 to remove this treatment condition, reducing the planned sample size. Because of this, I also dropped the plan to analyze spillover effects between individuals in a group.
- *High-stakes condition*. In phase 1, I had planned to randomize half of every treatment group into the "high-stakes condition" (i.e., for them to receive 3 deliveries instead of 1). However, because this tripled the expenditures on grocery items, I decided to restrict the randomization to only a subsample of approximately 200 groups, half of whom were allocated to the high-stakes condition.
- Attitude questions. Participants' understanding of the measure of attitudes ("Disapproval of discrimination") that I had planned to use appeared to be poor, so I replaced it with a simpler self-reported attitude question.
- Other mechanism questions. In order to reduce the length of the survey, I also dropped some secondary mechanism measures, including: (i) an implicit association test; (ii) whether discrimination can lead to legal consequences; (iii) the perceived similarity index; (iv) some controls, including the number of children in a household, smartphone ownership, a measure of willingness to persuade in discussions, and a proxy for baseline progressive social attitudes.

E.2 Updates for phase 2

- The *No discussion (public)* and 2-person discussion arms were added.
- Additional mechanism outcomes. To allow for further analysis of the mechanisms behind the group discussion, I added measures of (i) relationships between group members, (ii) persuasiveness of group members, (iii) private grocery pick-up choices, and (iv) memory checks (i.e., how well do participants remember their own and others' choices).
- *Removed mechanism outcomes*. To avoid the survey becoming too long, I removed the measure of salience and the measure of social desirability score for phase 2.

E.3 Other changes

- *Delivery time*. I originally planned to carry out follow-up surveys and deliveries in parallel to the main surveys. However, it became clear that this was logistically infeasible, so I instead chose to carry out all deliveries at the end of each phase. This meant that the delivery time was 2–9 weeks, instead of the pre-specified 1 week.
- *Discussion recordings*. I planned to use discussion transcripts to encode a "Probability of endorsing" variable, separately for each individual. However, it became clear that it was not feasible for enumerators to accurately attribute each statement to a specific participant, so I do not include this for analysis.

E.4 Pre-specified analyses

Here I describe analyses that I specified in the pre-analysis plan, but which are not presented as main results in the text.

- *Video and discussion interactions*. The full interacted specification that includes all video arms and all the 3-person discussion arm variation was pre-specified, and is shown in Figure 5 and Table A11.
- *Pooled phase 2 results*. In the phase 2 pre-analysis plan, I described that I would pool some treatment arms (see Figure 1 in the pre-analysis plan). As prespecified, I pooled the 2-person discussion and 3-person discussion participants when analyzing the treatment round (Table 4). However, for reader clarity in the main text I did not pool any treatment arms when presenting the phase 2 outcome round results (Table 4). The corresponding pooled results are presented in Table E3.
- *Heterogeneity with respect to round 1 observations*. Table E1 shows the heterogeneous effects of *observers*'s choices with respect to the round 1 choices they observed. Table E2 shows the heterogeneous effects of *listener*'s choices with respect to the round 1 choices they listened to.
- Heterogeneity with respect to group composition. Table A3 shows heterogeneous effects of
 the discussion with respect to persuasiveness and group relations. I find no detectable
 heterogeneity.

Table E1: Effect of observing others' choices

| | Dep | Dep var: Chose transgender worker in private outcome round (=1) (Phase 2 only) | | | | |
|---|---------------------------------------|--|------------------------------|---|---|--|
| | Sample: No discussion (private) | Sample: Non-observers | Sample: Observers | Sample: No discussion (private) + Non-observers | Sample: No discussion (private) + Observers | Sample: Non-observers +Observers |
| | (1) | (2) | (3) | (4) | (5) | (6) |
| π_{-i} = P(others in group selected trans in treatment round) | -0.036 (0.052) [0.494] | 0.123 (0.086) [0.156] | 0.208*** (0.065) [0.002] | -0.035 (0.052) [0.503] | -0.040 (0.051) [0.431] | 0.116 (0.081) [0.156] |
| P(selected trans in treatment round) | 0.384*** (0.033) [<0.001] | 0.370*** (0.067) [<0.001] | 0.427*** (0.051) [<0.001] | 0.389*** (0.029) [<0.001] | 0.399*** (0.028) [<0.001] | 0.412*** (0.040) [<0.001] |
| Non-observer (No discussion, public) | | | | -0.057 (0.055) [0.307] | | |
| $\pi_{-i} 	imes 	ext{Non-observer}$ (No discussion, public) | | | | 0.159 (0.099) [0.108] | | |
| Observer (No discussion, public) | | | | | -0.098** (0.043) [0.024] | -0.033 (0.058) [0.562] |
| $\pi_{-i} 	imes 	ext{Observer}$ (No discussion, public) | | | | | 0.272*** (0.079) [<0.001] | 0.095 (0.102) [0.354] |
| Num. observations | 1512 | 398 | 798 | 1910 | 2310 | 1196 |
| Num. participants | 756 | 200 | 399 | 956 | 1155 | 599 |
| Num. groups | 253 | 200 | 200 | 453 | 453 | 200 |
| Controls | X | X | X | X | X | X |

Notes: * p < 0.1, *** p < 0.05, *** p < 0.01. Standard errors are clustered at the group-of-3 level and are in parentheses. p-values are in brackets. For coefficients involving randomized treatments, they are calculated using randomization inference. Unit of observation is the participant × choice level. The outcome in all columns is whether the participant chose a transgender worker in the private outcome round, restricting analysis to only choices involving a transgender worker. Sample only includes phase 2 of data collection. Column 1 only includes the *No discussion (private)* arm. Column 2 only includes the *Non-observers* from the *No discussion (public)* arm, who knew they were choosing publicly in the treatment round but did not observe others' choices before making outcome round choices. Column 3 only includes the *Observers* from the *No discussion (public)* arm, who were told others' choices before making their outcome round choices. Columns 4-6 include combinations of each of these treatment conditions. $P(others\ in\ group\ selected\ trans\ in\ treatment\ round)\ (\pi_{-i})$ is the proportion of times (out of a maximum of 4) that the other two participants in the group selected a transgender worker in the treatment round. $P(selected\ trans\ in\ treatment\ round)\ (\pi_{-i})$ is the proportion of times (out of a maximum of 2) that the participant herself selected a transgender worker in the treatment round. Controls include stratum fixed effects; dummies for the rights videos; whether the alternative worker was shown on the right; relative # items offered by the transgender worker; relative reliability score; and a dummy for whether the reliability score was shown.

 Table E2: Effect of listening to a discussion that selects transgender workers

| | | | Dependent va | Dependent var: Chose trans in private outcome round (Phase 2 only) | orivate outcome | ound (Phase 2 or | nly) | |
|--|-------------------|------------------------------------|------------------------------|--|---|--------------------------|---|-----------------------|
| | Sar No discus: | Sample: No discussion (private) | Sam No discussi + List | Sample: No discussion (private) + Listeners | Sample: Non-observers + Listeners | ple: servers eners | Sample: No discussion (private) + Non-observers + Listeners | on (private) sservers |
| | (1) | (2) | (3) | (4) | (5) | (9) | (7) | (8) |
| $\pi_{-i} = P(\text{others in group selected trans in treatment round})$ | -0.017 | -0.036 | 0.050 | 0.007 | 0.207** | 0.195** | 0.050 | 0.003 |
| | (0.058) [0.774] | (0.053) [0.492] | (0.057) [0.379] | (0.056) [0.905] | (0.089) [0.021] (0.089) [0.030] | [0:030] [0:030] | (0.057) [0.378] | (0.057) [0.954] |
| P(selected trans in treatment round) | | 0.383*** (0.034) [<0.001] | | | | | | |
| Listened to 2-person discussion | | | -0.114* | -0.112* | -0.060 | -0.045 | -0.114* | -0.127* |
| | | | (0.066) [0.084] | [0.066) [0.090] | (0.077) [0.440] | (0.079) [0.571] | (0.066) [0.084] | (0.065) [0.052] |
| $\pi_{-i} \times \text{Listened}$ to 2-person discussion | | | 0.360*** | 0.358*** | 0.203* | 0.181 | 0.360*** | 0.373*** |
| | | | (0.093) [<0.001] | (0.093) [<0.001] | (0.116) [0.080] (0.116) [0.119] | (0.116) [0.119] | (0.093) [<0.001] | (0.093) [<0.001] |
| Non-observer (No discussion, public) | | | | | | | -0.054 | -0.076 |
| | | | | | | | (0.060) $[0.365]$ | (0.060) [0.205] |
| $\pi_{-i} \times \text{Non-observer}$ (No discussion, public) | | | | | | | 0.157 | 0.186* |
| | | | | | | | (0.106) [0.139] | (0.105) [0.079] |
| Num. observations | 1512 | 1512 | 1878 | 1878 | 764 | 764 | 2276 | 2276 |
| Num. participants | 756 | 756 | 626 | 626 | 383 | 383 | 1139 | 1139 |
| Num. groups | 253 | 253 | 436 | 436 | 383 | 383 | 636 | 636 |
| LASSO controls | | | | × | | × | | × |
| Other controls | × | × | | × | | × | | × |
| p-value: π_{-i} x Listener = π_{-i} x Non-observer | | | | | | | 0.0791279245738711 | 0.105205212455434 |

private) arm. Columns 3-4 only includes the No discussion (private) arm and the Listeners who watched and listened to the 2-person discussion. Columns 5-6 include only the Listeners and the selected a transgender worker in the treatment round. In the case of listeners, this is out of a maximum of 2 (since the others in their group, the speakers, are make two joint choices for the choices Notes: *p < 0.1, **p < 0.05, ***p < 0.01. Standard errors are clustered at the group-of-3 level and are in parentheses. p-values are in brackets. For coefficients involving randomized treatments, they are calculated using randomization inference. Unit of observation is the participant \times choice level. The outcome in all columns is whether the participant chose a transgender worker in the private outcome round, restricting analysis to only choices involving a transgender worker. Sample only includes phase 2 of data collection. Columns 1-2 only include the No discussion Non-observers, who knew their choices in the treatment round would be public, but who weren't told the choices of others before making their outcome round choices. Columns 7-8 include the No-discussion (private) arm, the Non-observers, and the Listeners. P(others in group selected trans in treatment round) (π_{-i}) is the proportion of times that the other two participants in the group involving transgender workers). In the case of the no-discussion (private) and non-observers, it is out of a maximum of 4, since other participants can make different choices. Other controls include stratum fixed effects; dummies for the rights videos; whether the alternative worker was shown on the right; relative # items offered by the transgender worker; relative reliability score; and a dummy for whether the reliability score was shown. LASSO controls are those selected by double LASSO (see Section G.9).

Table E3: Effect of phase 2 treatments on private choices in outcome round (pooled)

| | Chose worker in private outcome round (=1) | | Chose trans in private outcome round (=1) (pairs with trans only) |
|---|--|------------------|---|
| | (1) | (2) | (3) |
| Worker is trans | -0.200*** | | |
| | (0.016) [<0.001] | | |
| Observer (No discussion, public) | 0.000 | -0.001 | 0.039 |
| | (0.015)[0.998] | (0.014) [0.961] | (0.024) [0.112] |
| Listener (2-person discussion) | 0.012 | 0.003 | 0.120*** |
| | (0.020) [0.535] | (0.019) [0.891] | (0.032) [<0.001] |
| Discussion (pooled) | 0.004 | 0.009 | 0.148*** |
| | (0.013) [0.730] | (0.012)[0.447] | (0.022) [<0.001] |
| Worker is trans \times Observer (No discussion, public) | 0.045* | 0.040 | |
| | (0.027) [0.096] | (0.026) [0.126] | |
| Worker is trans × Listener (2-person discussion) | 0.124*** | 0.125*** | |
| | (0.039) [0.001] | (0.038) [<0.001] | |
| Worker is trans × Discussion (pooled) | 0.154*** | 0.144*** | |
| | (0.025) [<0.001] | (0.024) [<0.001] | |
| Num. observations | 13 308 | 13 308 | 4436 |
| Num. participants | 2218 | 2218 | 2218 |
| Num. groups | 741 | 741 | 741 |
| Controls | | X | X |
| Controls interacted with worker is trans | | X | |
| p(Observer=Listener) | 0.060 | 0.036 | 0.022 |
| p(Observer=Discussion) | 0.000 | 0.000 | 0.000 |
| p(Listener=Discussion) | 0.430 | 0.623 | 0.399 |

Notes: In this specification, I pool the *No discussion (private)* and the *No discussion, public (non-observers)*. They are the omitted category. I also pool 2-person discussion (speakers) and 3-person discussion participants, calling them *Discussion (pooled)*. * p < 0.1, *** p < 0.05, **** p < 0.01. Standard errors are clustered at the group-of-3 level and are in parentheses. p-values are in brackets. Unit of observation is the participant × choice level. Sample includes all treatment arms in phase 2 of data collection. Column (3) only includes choices that involved a transgender worker. In columns (1) and (2), the outcome is whether the *alternative worker* (rather than the male *benchmark worker*) was selected in the private choices in the *outcome round*. In column (3), it is whether the transgender worker was selected. *Worker is trans* = 1 when the alternative worker is transgender, and is 0 when the alternative worker is male or female. The specification used is seen in equation 1. Controls include stratum fixed effects; dummies for the rights videos; whether the alternative worker was shown on the right; and the controls selected by double LASSO (see Section G.9). In column (2), controls are interacted with *Worker is trans*, so the coefficient on *Worker is trans* is not shown. Columns (2) and (3) also include controls for the relative # items offered by the alternative worker, the relative reliability score of the worker, and a dummy for whether the reliability score was shown. randomization inference *p*-values at the base of the table test for differences between treatment effects across treatment arms, i.e., for differences in the uninteracted terms in column (3).

F Model

F.1 Model set-up: During-discussion choices

During the discussion, participants face a binary choice of whether to select a transgender worker ($Y_i = 1$) or not ($Y_i = 0$). They have a private willingness to pay P_i for or against selecting a transgender worker, which is drawn from a uniform distribution with support [$\mu_P - R, \mu_P + R$], with R > 0. This private preference is a reduced-form way of capturing both personal attitudes towards transgender people as well as personal norms about what the "right" thing to do is in a hiring choice. Empirically, there is a large willingness to pay in to avoid transgender workers in the control group, so I assume that at baseline participants are on average anti-transgender, i.e., $\mu_P < 0$.

Participants can incur a cost c to send a persuasive message to their group members. This can be a pro-trans message ($S_i=1$), an anti-trans message ($S_i=-1$), or no message ($S_i=0$). After hearing a pro-trans message from someone else in their group, a participant's private preference will be increased by α , where α denotes the change in willingness to pay, i.e., the "persuasiveness" of the messages. Similarly, hearing an anti-trans message will lead to a *decrease* of post-discussion preference by α . So i's post-discussion preferences will be $\tilde{P}_i=P_i+\alpha(S_j+S_k)$, where S_j and S_k are the messages sent by the other two members of i's group. The timing of the game is as follows. First, participants observe their own private preference P_i , then all three participants in a group simultaneously choose *both* Y_i and S_i . Everyone observes the full set of actions $(Y_i, S_i)_{i=1,2,3}$ and then form expectations about the mean post-discussion preferences of others $\tilde{P}_{-i}:=(\tilde{P}_j+\tilde{P}_k)/2$, given the full set of actions taken and the persuasion that results from those actions.

A strategy σ_i : $[\mu_P - R, \mu_P + R] \rightarrow \{0,1\} \times \{-1,0,1\}$ is a mapping from private preference P_i to an action (Y_i, S_i) . Focusing on pure strategies, a participant with preference P_i will choose an action to maximize expected utility, taking as given the strategies of others σ_{-i} :

$$\max_{Y_{i},S_{i}} \mathbb{E}_{i}[U_{i}(Y_{i},S_{i}|P_{i},\sigma_{-i}))] = V(Y_{i}) + P_{i} \cdot \mathbb{1} \{Y_{i} = 1\} + \gamma_{0} \mathbb{E}_{-i}[\tilde{P}_{i}|Y_{i},S_{i},\sigma_{-i}] - \gamma_{1} \left(\mathbb{E}_{-i}[\tilde{P}_{i}|Y_{i},S_{i},\sigma_{-i}] - \mathbb{E}_{i}[\tilde{P}_{-i}|S_{i},\sigma_{-i}] \right)^{2} - c \cdot \mathbb{1} \{S_{i} \in \{-1,1\}\}$$
(2)

 $V(Y_i) \in \mathbb{R}$ is the value of the items offered by the option Y_i , and P_i is incurred as a cost or benefit only when selecting the transgender worker. When making choices that are visible to their group, participants have two types of social image concerns. First, they have a preference $\gamma_0 \in [0, \infty)$ to *virtue signal* that they are a "good person", i.e. that they have a high \tilde{P}_i . Second, they have a preference $\gamma_1 \in [0, \infty)$ to *conform* to their group, i.e., they do not wish to be

 $^{^{46}}$ I abstract away from two empirical features of the discussion. First, I do not model the collective decision-making process during the discussion, instead considering that participants choose a worker Y_i directly. Second, I do not model the dynamics of the discussion. I do not account for these features because (i) it makes the analysis tractable, and (ii) I do not have data on the dynamic process of the model that would allow me to validate the predictions of a dynamic model.

⁴⁷I assume that pro-trans messages are as persuasive as anti-trans messages. An alternative model with *asymmetric persuasion*, where pro-trans messages are inherently more persuasive than anti-trans messages, could generate similar conclusions to the model I outline.

perceived to have a \tilde{P}_i that deviates too far from their group's.⁴⁸ The expectations in the utility function use post-discussion preferences \tilde{P}_i , so they take into account a prediction of how much persuasion will occur in equilibrium (and therefore depend on α). I assume the full set of parameters $(\alpha, \mu_P, R, c, \gamma_0, \gamma_1)$ are the same for all i and are common knowledge, whereas P_i is only known to i.

F.2 Equilibria

I focus on symmetric Bayesian Nash equilibria in pure strategies. I restrict to equilibria in which all participants who choose the same Y_i also choose the same S_i (i.e., there is a one-to-one mapping between Y_i and S_i), which I call *homogeneous* equilibria. This effectively simplifies the action space so that equilibrium choices are characterized by a single threshold (as in Bénabou & Tirole, 2006). In other words, there is a threshold where the marginal agent has $P_i = P^*$, such that all agents with $P_i > P^*$ choose $Y_i = 1$, and all agents with $P_i \leq P^*$ choose $Y_i = 0$. P^* is always unique when P_i is drawn from a uniform distribution. Under assumptions about communication being sufficiently cheap, not too persuasive, and conformity pressures not being too large, there are three types of equilibria.

Proposition 1. Assume $c < c^* = \alpha \gamma_1 R - \alpha^2 \gamma_1$, $\alpha < R/2$, and $\gamma_1 < \frac{R}{2R^2 - \alpha R - \alpha^2}$. Then the following three equilibria (denoted $Q = \{SN, SS, NS\}$) exist:

- 1. If $\mu_P \in [\eta_{Y=0}^{SN}, \kappa_{Y=0,S\neq -1}^{SN}]$, i.e., when baseline preferences are anti-trans, a "Send-NoSend" (SN) equilibrium exists, in which only participants who choose $Y_i = 1$ send a message $S_i = 1$, and others do not send a message $(S_i = 0)$.
- 2. If $\mu_P \in [\kappa_{Y=0,S\neq 0}^{SS}, \kappa_{Y=1,S\neq 0}^{SS}]$, i.e., when baseline attitudes are mid-ranged, a "Send-Send" (SS) equilibrium exists, in which participants who choose $Y_i = 1$ send $S_i = 1$, and participants who choose $Y_i = 0$ send $S_i = -1$.
- 3. If $\mu_P \in [\kappa_{Y=1,S\neq 1}^{NS}, \eta_{Y=1}^{NS}]$, i.e., when baseline attitudes are pro-trans, a "NoSend-Send" (NS) equilibrium exists, in which only participants who choose $Y_i = 0$ send a message $S_i = -1$, and others do not send a message $(S_i = 0)$.

Proofs are in Appendix F.4. This proposition implies that there is a sweet spot range of baseline preferences $\mu_P \in [\eta_{Y=0}^{SN}, \kappa_{Y=0,S\neq -1}^{SN}]$ which permit an equilibrium in which *only* pro-trans people send persuasive messages in the discussion.⁴⁹ To gain intuition on the result, consider that the incentive to send a message is greatest when a participant's action Y_i takes them far away from the baseline norm. This is because the message allows them to change others' private preferences to be more like them, decreasing the cost of deviating from the group norm. Because of this, when baseline preferences are anti-trans, only those who choose transgender workers are willing to incur the cost to send a message. The incentive of those who *don't* choose a transgender worker is weak; they already conform to the group norm. This is

⁴⁸I assume convex costs of deviating from one's group. This means that the marginal benefit of persuading others will be *greater* when their action would imply that they are further away from the group norm. The virtue signaling and conformity motives can cancel out when persuasion is not possible (see Appendix ??), explaining the null result on the *No discussion* (*public*) treatment in the data.

⁴⁹Under the assumptions in Proposition 1, $\eta_{Y=0}^{SN} < \kappa_{Y=0,S\neq -1}^{SN} < \kappa_{Y=0,S\neq 0}^{SS} < \kappa_{Y=1,S\neq 0}^{SS} \gtrless \kappa_{Y=1,S\neq 1}^{NS} < \eta_{Y=1}^{NS}$. The strict inequalities imply there are some gaps in the parameter space where homogeneous equilibria do not exist. And since $\kappa_{Y=1,S\neq 0}^{SS} \gtrless \kappa_{Y=1,S\neq 1}^{NS}$, there are sometimes ranges where both NS and SS exist as equilibria.

why the "Send-NoSend" equilibrium exists when μ_P is low. When μ_P is too low, however, i.e., $\mu_P < \eta_{Y=0}^{SN}$, preferences are so anti-trans that everyone chooses $Y_i = 0$: no-one selects a transgender worker, and no-one sends a pro-trans message. This provides a logic for why, when baseline preferences are discriminatory (but not too discriminatory), we empirically observe *more* pro-trans than anti-trans communication.

F.3 Post-discussion choices

Here I examine how post-discussion choices are affected by the discussion. These choices are (i) private, and so not subject to social image concerns, and (ii) based on participants' post-discussion private preferences \tilde{P}_i , which have changed based on messages received during the discussion. Participants will therefore maximize:

$$\max_{\tilde{Y}_i} E[\tilde{U}_i(\tilde{Y}_i)] = V(\tilde{Y}_i) + \tilde{P}_i = V(\tilde{Y}_i) + P_i + \alpha(S_j + S_k)$$

where \tilde{Y}_i is i's new post-discussion choice of worker, and S_j and S_k are the messages sent by the others during the discussion.⁵⁰ If baseline preferences μ_P are in the sweet spot range, post-discussion choices can be less discriminatory because a group can be in a "Send-NoSend" equilibrium, in which only pro-trans people send pro-trans messages, so $S_j + S_k > 0$. Participants are on net *persuaded* to discriminate less after the discussion. By contrast, participants in the control group (who do not communicate with each other) will continue to have the same discriminatory preferences.⁵¹ The value of μ_P that generates the most pro-trans persuasion will be just below the upper limit of the region where SN exists (i.e., just below $\kappa_{Y=0,S\neq -1}^{SN}$), since this is the value of μ_P that maximizes the number of people sending pro-trans messages *without* inducing anti-trans participants to also start persuading.

In summary, under reasonable assumptions, there is a sweet spot range of average baseline preferences in which only pro-trans people send pro-trans messages, and anti-trans participants do not send a message. If people are sufficiently anti-trans, anti-trans participants will not want to send a persuasive message because the marginal benefit of doing so for them will be small: they already match the group norm, so have little incentive to persuade others to match their preferences. By contrast, the pro-trans people are far from the discriminatory group norm, and so have more incentive to try and persuade others to match their preferences. In this sweet spot range, only pro-trans persuasive messages are circulating in the discussion. This explains why people are on average significantly more pro-trans after the discussion has ended. The model equilibrium in the sweet spot also finds suggestive support in the data: only 9% of discussions include negative mentions of transgender workers (Figure A25), while the 49% of discussions in which there are positive mentions of transgender workers matches

⁵⁰I assume that the pre- and post-discussion choices are separable in the sense that participants do not need to take their post-discussion choices into account when considering what to choose in the discussion. This holds if I assume risk neutrality and since Y_i is independent from \tilde{Y}_i .

 $^{^{51}}$ I also show that a "NoSend-NoSend" equilibrium exists when the cost of communication c is sufficiently high (Appendix F.4). This provides one explanation for why participants have not *already* communicated about transgender workers in equilibrium before the experiment takes place. For example, if participants are rarely in situations in which one is required to talk about transgender persons, the opportunity cost of talking about them (instead of other subjects) may be high. Prompting discussion can therefore be conceived of as exogenously decreasing c.

well with the 53% of control groups with at least one privately pro-trans member who always selects transgender workers.

F.4 Proof of Proposition 1

I restrict the set of equilibria to equilibria in which everyone choosing $Y_i = 1$ chooses the same S_i and everyone choosing $Y_i = 0$ chooses the same S_i . This means that in a candidate equilibrium, participants only have two choices. To define those two choices, first let $S_i(Y_i; Q)$ be the message sent in a candidate equilibrium by the participants who choose Y_i , for a given candidate equilibrium $Q \in \{SS, SN, NS, NN\}$. Participants can therefore choose either $(Y_i = 1, S_i = S_i(1; Q))$ or $(Y_i = 1, S_i = S_i(0; Q))$.

The four candidate equilibria are defined by how participants' choices of S_i map onto their choices of Y_i : $S_i(1;SS) = S_i(0;SS) = 1$, $S_i(1;SN) = 1$, $S_i(0;NS) = 0$, $S_i(1;NS) = 0$, $S_i(0;NS) = 1$, $S_i(1;NN) = S_i(1;NN) = 0$.

As in Bénabou & Tirole (2006), since the action space in a candidate equilibrium has only two options, the candidate equilibrium is defined by a single threshold. The marginal agent defines the threshold, where the marginal agent has $P_i = P_Q^*$. All agents with $P_i > P_Q^*$ choose $Y_i = 1$ and $S_i(1,Q)$, and all agents with $P_i \leq P_Q^*$ choose $Y_i = 0$ and $S_i(0,Q)$.

Given the utility function in 2, participant i will choose $(1, S_i(1, Q))$ instead of $(0, S_i(0, Q))$ when: $\Delta U_i(P_i, Q) := \mathbb{E}_i[U_i(1, S_i(1, Q)|P_i, Q))] - \mathbb{E}_i[U_i(0, S_i(1, Q)|P_i, Q))] \ge 0$ where I replace σ_{-i} by Q, since σ_{-i} is fixed by the equilibrium type Q.

Writing out $\Delta U_i(P_i, Q)$ in full yields:

$$\Delta U_{i}(P_{i},Q) = \Delta V + P_{i} + \gamma_{0} \left[\mathbb{E}_{-i}[P_{i}|1,S_{i}(1;Q),Q] - \mathbb{E}_{-i}[P_{i}|0,S_{i}(1;Q),Q] \right]$$

$$- \gamma_{1} \left(\mathbb{E}_{-i}[P_{i}|1,S_{i}(1;Q),Q] - \mathbb{E}_{i}[P_{-i}|S_{i}(1;Q),Q] \right)^{2}$$

$$+ \gamma_{1} \left(\mathbb{E}_{-i}[P_{i}|0,S_{i}(0;Q),Q] - \mathbb{E}_{i}[P_{-i}|S_{i}(0;Q),Q] \right)^{2}$$

$$- c \cdot \left(|S_{i}(1;Q)| - |S_{i}(0;Q)| \right)$$
(3)

where $\Delta V := V(Y_i = 1) - V(Y_i = 0)$ is the difference between the value of items across the pair. In the following sections, I derive expressions for each of the expectations in terms of the parameters of the model.

F.4.1 Expected P_{-i}

Let π_1 be the proportion of people who choose $Y_i = 1$. Given a cutoff point P_Q^* , and using the uniform distribution of P_i , this will be equal to:

$$\pi_1(P_Q^*) = \begin{cases} \frac{\mu_P + R - P_Q^*}{2R} & \text{if } P_Q^* \in [\mu_P - R, \mu_P + R] \\ 1 & \text{if } P_Q^* < \mu_P - R \\ 0 & \text{if } P_Q^* > \mu_P + R \end{cases}$$

Now, I derive the expressions for $\mathbb{E}_i[P_{-i}|S_i(Y_i;Q),Q]$, i.e., for i's expectation of the value of other people's P_{-i} in each type of equilibrium, after accounting for any persuasion that occurs.

I use the fact that in each type of equilibrium, people's choice of Y_i will also determine their choice of S_i .

1. SS equilibrium:

$$\mathbb{E}_{i}[P_{-i}|S_{i},Q=SS] = \mu_{P} + \pi_{1}\alpha - (1-\pi_{1})\alpha + \alpha S_{i}$$

$$= \begin{cases} \mu_{P} + \frac{\alpha(\mu_{P} - P_{SS}^{*})}{R} + \alpha S_{i} & \text{if } P_{SS}^{*} \in [\mu_{P} - R, \mu_{P} + R] \\ \mu_{P} + \alpha + \alpha S_{i} & \text{if } P_{SS}^{*} < \mu_{P} - R \\ \mu_{P} - \alpha + \alpha S_{i} & \text{if } P_{SS}^{*} > \mu_{P} + R \end{cases}$$

2. SN equilibrium:

$$\mathbb{E}_{i}[P_{-i}|S_{i}, Q = SN] = \mu_{P} + \pi_{1}\alpha + \alpha S_{i}$$

$$= \begin{cases}
\mu_{P} + \frac{\alpha(\mu_{P} + R - P_{SN}^{*})}{2R} + \alpha S_{i} & \text{if } P_{SN}^{*} \in [\mu_{P} - R, \mu_{P} + R] \\
\mu_{P} + \alpha + \alpha S_{i} & \text{if } P_{SN}^{*} < \mu_{P} - R \\
\mu_{P} + \alpha S_{i} & \text{if } P_{SN}^{*} > \mu_{P} + R
\end{cases}$$

3. **NS equilibrium**:

$$\mathbb{E}_{i}[P_{-i}|S_{i},Q=NS] = \begin{cases} \mu_{P} + \frac{\alpha(P_{NS}^{*} - \mu_{P} + R)}{2R} + \alpha S_{i} & \text{if } P_{NS}^{*} \in [\mu_{P} - R, \mu_{P} + R] \\ \mu_{P} + \alpha S_{i} & \text{if } P_{NS}^{*} < \mu_{P} - R \\ \mu_{P} - \alpha + \alpha S_{i} & \text{if } P_{NS}^{*} > \mu_{P} + R \end{cases}$$

4. NN equilibrium:
$$\mathbb{E}_i[P_{-i}|S_i, Q=NN] = \mu_P + \alpha S_i$$

F.4.2 Expected P_i

Here, I derive the expressions for $\mathbb{E}_{-i}[P_i|Y_i,S_i(Y_i;Q),Q]$, i.e., i's expectation of what other's expectation of her type P_i will be if she takes action $(Y_i,S_i(Y_i;Q))$. I take into account expected persuasion that occurs in equilibrium. i is not persuaded to change her P_i by her own message S_i , but correctly anticipates the average amount of persuasion due to other people's messages. This means that relevant distribution of P_i to be used is centred at $\mathbb{E}_i[P_{-i}|S_i=0,Q]$ as defined above, since this expression accounts for persuasion coming from other group members, but not i herself. In equilibrium, all participants with $P_i > P_Q^*$ choose $Y_i = 1$. This means that the expected P_i having been observed to choose $Y_i = 1$ will be the average value of P_i for those above P_Q^* .

Focusing on interior solutions for P_Q^* first, and using the uniform distribution of P_i , the expectation of P_i if i chooses $Y_i = 1$ is therefore:

$$\mathbb{E}_{-i}[P_i|Y_i = 1, S_i(1; Q), Q] = \frac{P_Q^* + \mathbb{E}_i[P_{-i}|S_i = 0, Q] + R}{2} \quad \text{if } P_Q^* \in [\mu_P - R, \mu_P + R]$$

Similarly, the conditional expectation when choosing $Y_i = 0$ is:

$$\mathbb{E}_{-i}[P_i|Y_i = 0, S_i(0; Q), Q] = \frac{P_Q^* + \mathbb{E}_i[P_{-i}|S_i = 0, Q] - R}{2} \quad \text{if } P_Q^* \in [\mu_P - R, \mu_P + R]$$

Corner solutions: Corner solutions are where either *everyone* chooses $Y_i = 1$ (when $P_Q^* < \mu_P - R$), or *everyone* chooses $Y_i = 0$ (when $P_Q^* > \mu_P + R$). In such cases, I assume that off-equilibrium beliefs are as follows:

1. When everyone chooses $Y_i = 1$, assume that if i chooses $Y_i = 0$ then people believe i to have the *minimum* P_i possible, then:

$$\mathbb{E}_{-i}[P_i|Y_i = 1, S_i(1; Q), Q] = \mu_P + \alpha S_i(1; Q)$$

$$\mathbb{E}_{-i}[P_i|Y_i = 0, S_i(0; Q), Q] = \mu_P - R + \alpha S_i(1; Q)$$

2. When everyone chooses $Y_i = 0$, assume that if i chooses $Y_i = 1$ then people believe that i has the maximum P_i possible, then e.g.:

$$\mathbb{E}_{-i}[P_i|Y_i = 1, S_i(1; Q), Q] = \mu_P + R + \alpha S_i(0; Q)$$

$$\mathbb{E}_{-i}[P_i|Y_i = 0, S_i(0; Q), Q] = \mu_P - R + \alpha S_i(0; Q)$$

F.4.3 Equilibrium conditions

The equilibrium is defined by the marginal agent, for whom we have a fixed point equation, i.e., $\Delta U_i(P_Q^*;Q)=0$. Using the expressions from the previous two subsections, and plugging them into equation 3 yields the full equilibrium conditions for each type of equilibrium. These can be rearranged to derive the value of P_Q^* for each Q:

$$P_{SS}^{*} = \frac{2\alpha^{2}\gamma_{1}\mu_{P} + \alpha\gamma_{1}\mu_{P}R - \gamma_{0}R^{2} - \gamma_{1}\mu_{P}R^{2} - R\Delta V}{2\alpha^{2}\gamma_{1} + R + \alpha\gamma_{1}R - \gamma_{1}R^{2}}$$

$$P_{SN}^{*} = \frac{\alpha\gamma_{1}(\mu_{P} - 3R)R + \alpha^{2}\gamma_{1}(\mu_{P} + 3R) - 2R(-c + \gamma_{0}R + \gamma_{1}\mu_{P}R + \Delta V)}{\alpha^{2}\gamma_{1} + \alpha\gamma_{1}R - 2R(-1 + \gamma_{1}R)}$$

$$P_{NS}^{*} = \frac{c + \alpha^{2}\gamma_{1} + \gamma_{0}R + \gamma_{1}\mu_{P}R - \alpha\gamma_{1}(\mu_{P} + R) + \Delta V}{\gamma_{1}(R - \alpha) - 1}$$

$$P_{NN}^{*} = \frac{\gamma_{0}R + \gamma_{1}\mu_{P}R + \Delta V}{-1 + \gamma_{1}R}$$

$$(4)$$

F.4.4 Incentive compatibility constraints for sending behavior

The method of calculating P_Q^* ensures incentive compatibility for the choice of Y_i . But to ensure that behavior is an equilibrium, I need to examine the incentive compatibility constraints for each type of player and derive the conditions under which the players have an incentive to send in the way they do under equilibrium.

SS equilibrium For the SS equilibrium, all the following derivations require the assumptions that $\alpha < (R/2)$ and $\gamma_1 < R/(R^2 - \alpha R - 2\alpha^2)$.

- 1. Corner solutions: There is a corner solution where everyone chooses $Y_i=1$ if $P_{SS}^*<\mu_P-R$. An interior solution therefore requires that $\mu_P\leq\eta_{Y=1}^{SS}$ where: $\eta_{Y=1}^{SS}:=2\alpha^2\gamma_1+R-\gamma_0R+\alpha\gamma_1R-\gamma_1R^2-\Delta V$. There is a corner solution where everyone chooses $Y_i=0$ if $P_{SS}^*>\mu_P+R$. Under the same assumptions, an interior solution also requires that $\mu_P\geq\eta_{Y=0}^{SS}$, where: $\eta_{Y=0}^{SS}:=-2\alpha^2\gamma_1-(1+\gamma_0)R-\alpha\gamma_1R+\gamma_1R^2-\Delta V$.
- 2. Choosers $(Y_i = 1)$: For the people who choose $Y_i = 1$, sending $S_i = 1$ has to be weakly preferable to sending $S_i = 0$. So: $E_i[U_i(Y_i = 1, S_i = 1 | P_i, SS)] E_i[U_i(Y_i = 1, S_i = 0 | P_i, SS)] \ge 0$. Plugging in the values of P_{SS}^* from equation 4 and the expectations from Section F.4.1 yields the result that if $\alpha < (R/2)$ and $\gamma_1 < \frac{R}{R^2 \alpha R 2\alpha^2}$, then the equation will hold if $\mu_P \le \kappa_{Y=1}^{SS}$, where

$$\kappa_{Y=1,S\neq 0}^{SS} := -\left[\frac{-2\alpha^2\gamma_1 R + \alpha(\gamma_0 R - \gamma_1 R^2 + \Delta V) + R((-1+\gamma_0)R + \gamma_1 R^2 + \Delta V)}{\alpha + R}\right]$$

For the people who choose $Y_i = 1$, sending $S_i = 1$ also has to be weakly preferable to sending $S_i = -1$. Under the same assumptions that $\alpha < (R/2)$ and $\gamma_1 < \frac{R}{R^2 - \alpha R - 2\alpha^2}$, this generates the constraint that $\mu_P \le \tau_{Y=1}^{SS}$, where:

$$\kappa_{Y=1,S\neq-1}^{SS} := \frac{-2\alpha^4\gamma_1^2 + \alpha^3\gamma_1^2R + cR(-1+\gamma_1R) - \alpha^2\gamma_1(2c + R + \gamma_0R - 2\gamma_1R^2 + \Delta V) - \alpha\gamma_1R(c + (-1+\gamma_0)R + \gamma_1R^2 + \Delta V)}{\alpha\gamma_1(\alpha + R)}$$

For $\alpha < (R/2)$, and $\gamma_1 < \frac{R}{R^2 - \alpha R - 2\alpha^2}$, it is always true that $\kappa_{Y=1,S\neq 0}^{SS} < \kappa_{Y=1,S\neq -1}^{SS}$, so only the constraint based on $\kappa_{Y=1,S\neq 0}^{SS}$ is binding.

3. Non choosers $(Y_i = 0)$: For people who choose $Y_i = 0$, sending $S_i = -1$ has to be weakly preferable to sending $S_i = 0$. This yields a constraint $\mu_P \ge \kappa_{Y=0,S\neq 0}^{SS}$ where:

$$\kappa_{Y=0,S\neq 0}^{SS} := \frac{2\alpha^4\gamma_1^2 - \alpha^3\gamma_1^2R + cR(1-\gamma_1R) + \alpha\gamma_1R(c - (1+\gamma_0)R + \gamma_1R^2 - \Delta V) - \alpha^2\gamma_1(-2c + (1+\gamma_0)R + 2\gamma_1R^2 + \Delta V)}{\alpha\gamma_1(\alpha + R)}$$

In addition, $S_i = -1$ has to be weakly preferable to $S_i = 1$, which yields a constraint $\mu_P \ge \kappa_{\gamma=0,S\neq 1}^{SS}$, where

$$\kappa_{Y=0,S\neq 1}^{SS} := -\frac{2\alpha^2\gamma_1 R + R(R + \gamma_0 R - \gamma_1 R^2 + \Delta V) + \alpha(\gamma_0 R + \gamma_1 R^2 + \Delta V)}{\alpha + R}$$

For c>0, $\alpha>0$, R>0, $\alpha<(R/2)$, and $\gamma_1<\frac{R}{R^2-\alpha R-2\alpha^2}$, it is always true that $\kappa^{SS}_{Y=0,S\neq 0}>\kappa^{SS}_{Y=0,S\neq 1}$, so only the constraint based on $\kappa^{SS}_{Y=0,S\neq 0}$ is binding.

A SS equilibrium is feasible when there is some range of values μ_P that satisfies all the constraints outlined above. To get an interior solution, we require: $\mu_P \in [\eta_{Y=0}^{SS}, \eta_{Y=1}^{SS}]$ and: $\mu_P \in [\kappa_{Y=0,S\neq 0}^{SS}, \kappa_{Y=1,S\neq 0}^{SS}]$. If $c > -2\alpha^2\gamma_1$ (which always holds by assumption that c > 0), we find that $\kappa_{Y=1,S\neq 0}^{SS} < \eta_{Y=1}^{SS}$ and $\eta_{Y=0}^{SS} < \kappa_{Y=0,S\neq 0}^{SS}$. This implies that the corner condition constraints are not binding. The SS equilibrium is therefore feasible when: $\kappa_{Y=0,S\neq 0}^{SS} < \kappa_{Y=1,S\neq 0}^{SS}$. This holds when the cost of communicating is sufficiently low: $c < c^* := \alpha\gamma_1 R - \alpha^2\gamma_1$, i.e. as long as this condition holds, there will be some values of μ_P , i.e., $\mu_P \in [\kappa_{Y=0,S\neq 0}^{SS}, \kappa_{Y=1,S\neq 0}^{SS}]$, for which SS is an equilibrium.

SN equilibrium. The derivations for the *SN* equilibrium require assuming $\alpha < R$ and $\gamma_1 < 2R/(2R^2 - \alpha R - \alpha^2)$.

- 1. *Corner solutions*. To get an interior solution, we require $P_{SN}^* \in [\mu_P R, \mu_P + R]$, which simplifies to the constraint $\mu_P \in [\eta_{Y=0}^{SN}, \eta_{Y=1}^{SN}]$, where: $\eta_{Y=1}^{SN} := c + 2\alpha^2\gamma_1 + R \gamma_0R \alpha\gamma_1R \gamma_1R^2 \Delta V$ and $\eta_{Y=0}^{SN} := c + \alpha^2\gamma_1 R \gamma_0R 2\alpha\gamma_1R + \gamma_1R^2 \Delta V$
- 2. *Choosers* $(Y_i = 1)$: $S_i = 1$ has to be weakly preferable to $S_i = 0$, which holds when $\mu_P \le \kappa_{Y=1,S\neq 0}^{SN}$, where:

$$\kappa_{Y=1,S\neq0}^{SN}:=\frac{cR\left(-2+\alpha\gamma_{1}+2\gamma_{1}R\right)+\alpha\gamma_{1}\left(\alpha^{2}\gamma_{1}R-\alpha\left((3+\gamma_{0})R-\gamma_{1}R^{2}+\Delta V\right)-2R\left((-1+\gamma_{0})R+\gamma_{1}R^{2}+\Delta V\right)\right)}{\alpha\gamma_{1}(\alpha+2R)}$$

As above, the constraint imposed by preferring $S_i = 1$ to $S_i = -1$ is not binding.

3. *Non-choosers* $(Y_i = 0)$: $S_i = 0$ has to be weakly preferable to $S_i = -1$, which yields the constraint $\mu_P \le \kappa_{Y=0,S\neq -1}^{SN}$ where

$$\kappa_{Y=0,S\neq-1}^{SN} \ := \ \frac{2\alpha^4\gamma_1^2 + \alpha^3\gamma_1^2R - 2cR(-1+\gamma_1R) - \alpha^2\gamma_1(-2c + (-1+\gamma_0)R + 5\gamma_1R^2 + \Delta V) + \alpha\gamma_1R(3c - 2(R+\gamma_0R - \gamma_1R^2 + \Delta V))}{\alpha\gamma_1(\alpha + 2R)}$$

 $S_i = 0$ has to be weakly preferable to $S_i = 1$, which yields the constraint $\mu_P \ge \kappa_{Y=0,S\neq 1}^{SN}$, where:

$$\kappa^{SN}_{Y=0,S\neq 1} := \frac{cR(-2+\gamma_1+2\gamma_1R-\alpha\gamma_1(\alpha^2\gamma_1R+2R(R+\gamma_0R-\gamma_1R^2+\Delta V)+\alpha(3+\gamma_0)R+\gamma_1R^2+\Delta V))}{\alpha\gamma_1(\alpha+2R)}$$

Under the assumptions on α and γ_1 , and assuming $c < c^*$, we get: $\kappa_{Y=0,S\neq 1}^{SN} < \eta_{Y=0}^{SN}$, and $\kappa_{Y=0,S\neq -1}^{SN} < \kappa_{Y=0,S\neq -1}^{SN}$, and $\eta_{Y=0}^{SN} < \kappa_{Y=0,S\neq -1}^{SN}$, implying that the set of constraints can be reduced to: $\mu_P \in [\eta_{Y=0}^{SN}, \kappa_{Y=0,S\neq -1}^{SN}]$

NS equilibrium. The *NS* derivations require the assumptions that $\alpha < R$ and $\gamma_1 < 1/(R - \alpha)$.

- 1. Corner solutions: To get an interior solution, we require $P_{SN}^* \in [\mu_P R, \mu_P + R]$, which simplifies to the constraint $\mu_P \in [\eta_{Y=0}^{NS}, \eta_{Y=1}^{NS}]$, where: $\eta_{Y=1}^{NS} := -c \alpha^2 \gamma_1 + R \gamma_0 R + 2\alpha \gamma_1 R \gamma_1 R^2 \Delta V$ and $\eta_{Y=0}^{NS} := -c \alpha^2 \gamma_1 R \gamma_0 R + \gamma_1 R^2 \Delta V$.
- 2. *Choosers* $(Y_i = 1)$: $S_i = 0$ has to be weakly preferable to $S_i = 1$, which yields a constraint $\mu_P \ge \kappa_{Y=1,S\neq 1}^{NS}$ where:

$$\kappa^{NS}_{Y=1,S\neq 1} := \frac{-2\alpha^4\gamma_1^2 + 7\alpha^3\gamma_1^2R - 2cR(-1+\gamma_1R) - \alpha^2\gamma_1(2c + (-3+\gamma_0)R + 7\gamma_1R^2 + \Delta V) + \alpha\gamma_1R(5c + 2((-1+\gamma_0)R + \gamma_1R^2 + \Delta V))}{\alpha\gamma_1(\alpha - 2R)}$$

$$S_i = 0 \text{ must also be weakly preferable to } S_i = -1 \text{, which yields } \mu_P \leq \kappa_{Y=1,S\neq-1}^{NS} \text{ where: } \kappa_{Y=1,S\neq-1}^{NS} := \frac{cR(-2-\alpha\gamma_1+2\gamma_1R) + \alpha\gamma_1\left(\alpha^2\gamma_1R + 2R(-1+\gamma_0)R + \gamma_1R^2 + \Delta V - \alpha(R+\gamma_0R+3\gamma_1R^2+\Delta V)\right)}{\alpha\gamma_1(\alpha-2R)}$$

As long as $\alpha < R$ and $\gamma_1 < 1/(R - \alpha)$, it is true that $\kappa_{Y=1,S\neq 1}^{NS} \le \kappa_{Y=1,S\neq -1}^{NS}$, so there is a range of values for μ_P that makes the equilibrium feasible.

3. *Non choosers* $(Y_i = 0)$: $S_i = -1$ has to be weakly preferable to $S_i = 0$, yielding a constraint $\mu_P \ge \kappa_{Y=0,S\neq 0}^{NS}$, where

$$\kappa^{NS}_{Y=0,S\neq 0}:=-((1+\gamma_0+\alpha\gamma_1)R)+\gamma_1R^2-\frac{cR(2+\alpha\gamma_1-2\gamma_1R)}{\alpha\gamma_1(\alpha-2R)}-\Delta V$$

 $S_i = -1$ has to be weakly preferable to $S_i = 1$, but as before, this constraint is not binding.

Under the assumptions on α and γ_1 , along with $c < c^*$, we get: $\kappa^{NS}_{Y=0,S\neq 0} < \kappa^{NS}_{Y=1,S\neq 1}$, and $\eta^{NS}_{Y=1} < \kappa^{NS}_{Y=1,S\neq -1}$ so the constraints are: $\mu_P \in [\kappa^{NS}_{Y=1,S\neq 1}, \eta^{NS}_{Y=1}]$

NN equilibrium. These derivations require the assumption that $\alpha < R$ and $\gamma_1 < 1/R$.

- 1. Choosers: $Y_i=1$. The incentive compatibility constraints yield $c\geq c_1$ and $c\geq c_2$ where: $c_1:=-\frac{\alpha\gamma_1\left(\mu_P-R+\gamma_0R+\gamma_1R^2+\alpha(-1+\gamma_1R)+\Delta V\right)}{-1+\gamma_1R}$ $c_2:=-\frac{\alpha\gamma_1(-\mu_P+R-\gamma_0R-\gamma_1R^2+\alpha(-1+\gamma_1R)-\Delta V)}{-1+\gamma_1R}$
- 2. *Non-choosers*: $Y_i = 0$. The incentive compatibility constraints yield $c \ge c_3$ and $c \ge c_4$, where:

$$c_{3} := -\frac{\alpha \gamma_{1} \left(-\mu_{P} - R - \gamma_{0}R + \gamma_{1}R^{2} + \alpha(-1 + \gamma_{1}R) - \Delta V\right)}{-1 + \gamma_{1}R}$$

$$c_{4} := -\frac{\alpha \gamma_{1} \left(\mu_{P} + R + \gamma_{0}R - \gamma_{1}R^{2} + \alpha(-1 + \gamma_{1}R) + \Delta V\right)}{-1 + \gamma_{1}R}$$

This implies that if $c \ge \bar{c} := \max\{c_1, c_2, c_3, c_4\}$, then the *NN* equilibrium will be feasible.

G Data and measurement

G.1 Predicted choices (community)

Participants first made incentivized predictions of the choices of others in the study whom they did not know. They were shown 3 pairs of delivery options, and truthfully told that 20 other people in the study in the participants' area had been shown those same pairs. They had to predict how many of those 20 picked each option. If they made the closest guess on average across all 3 pairs, they were entered into a lottery to win 3000 Rs.' worth of additional items. 2 of the 3 pairs were male-to-male comparisons, and 1 pair compared a male and a transgender. A randomly selected half of the participants were always asked how many picked the option on the left, and half were asked how picked the option on the right. The phrasing used was: "In your opinion, how many people out of 20 chose the person on the [right/left]?" The transgender option always appeared on the side being asked about.

G.2 Predicted choices (own group)

Participants made incentivized predictions of the private hiring choices of the other two people in their group. For each of the other two group members, they were asked to predict which option they chose for two pairs of delivery options. For each other person, one choice-pair compared a male and a male, and another compared a male and a transgender. If they correctly guessed all 4 combinations (2 predictions for 2 group members each) they were entered into a second lottery to win a separate prize, also worth 3000 Rs. When participants were making their main hiring choices, they did not know that their neighbors would later be paid for predicting their answers. This rules out concerns that they tried to make their hiring choices more predictable in order to help out their neighbors.

G.3 Social desirability score

To measure the social desirability score of each participant in phase 1, I use an adapted version of the Crowne & Marlowe (1960) index that includes the following questions:

- 1. I sometimes feel annoyed at people when I don't get what I want.
- 2. No matter who I'm talking to, I'm always a good listener (reverse coded).
- 3. I sometimes try to take revenge instead of forgiving and forgetting.
- 4. I am always polite, even to people who are not nice. (reverse coded)
- 5. There have been times when I was jealous of other people's luck.
- 6. I am sometimes annoyed when people ask me for favors.
- 7. I have deliberately said something that hurt someone's feelings.

This subset of questions was selected based on an exploratory factor analysis of pilot data. I calculate an individual's social desirability score by summing the number of socially desirable answers they give (that is, disagreeing with questions 1, 3, 5, 6, and 7, or agreeing with questions 2 and 4). This social desirability score is used in the basic specification in Table A36.

G.4 Salience

I examine how salient the idea of transgender people is for each participant. I use a test of salience based on the one seen in John & Orkin (2022). Participants were read two lists

containing a mix of words mostly related to deliveries, everyday objects, and identity. The first list contained the words: *Delivery, Dal, Tamil, Bucket, Sambar, Man, Water, App,* and *Insurance*. The second list contained the words *Idly, Pot, Bike, Hindu, Hospital, Transgender, Butter, President,* and *Peas*. The lists were read out in the same order to every participant. After each list was read out once by the enumerator, participants were asked to repeat as many words as they could from the list. The enumerators were instructed to not repeat the options. To incentivize performance in the game, participants were truthfully told that if they recalled the most words of all the people in the study, they would be entered into a lottery with a prize worth Rs. 3000.

The measure of salience was whether they recalled the word "transgender", conditional on the total number of other words they recalled. In the *No discussion (private)* arm, people remembered the word "transgender" 75% of the time, and on average remembered other words 55% of the time. There is a significant correlation (p=0.04) between participants' recollection of the term "transgender" and their selection of a transgender individual in the outcome hiring round. This suggests that the salience measure is successfully capturing a signal that is relevant to hiring decisions.

G.5 List experiment

To measure negative attitudes towards transgender people, I use a double list experiment (Droitcour et al., 2004; Glynn, 2013). In this method, participants are shown two lists of statements (list A and list B), and are asked how many statements from each list they agree with. They are not asked *which* statements they agree with, so neither the surveyor nor the researcher can determine whether they agreed with a particularly sensitive statement in the list. List A and B each contain 5 non-sensitive statements. For each participant, either list A or list B is randomly selected to include one additional statement: "In general, if I see a transgender, I walk away." Enumerators read out each list and asked the participant how many statements they agreed with. Whether list A or list B was read first was also randomized. Using two lists has the advantage of enabling a validation check of the treatment effect estimates (Chuang et al., 2021). Instead of pooling the treatment effect estimates across both lists, as in the main specification, I can estimate the treatment effect of the 3-person discussion separately for list A and list B. When using each list separately, the treatment effect estimates are similar (0.130 and 0.054 respectively), and the difference between the estimates is not significant (p=0.93).

G.6 Group relations

We asked participants questions about their relationships to others in their group, in order to understand how these affected group dynamics. In phase 1 of data collection, we asked each participant two questions about each of the other two people in their group: (i) What is your relation with [NAME]? (ii) How well do you know [NAME]? (Options: Very well, Quite well, Not very well, Very little). I use question 1 to generate 4 dummy variables, indicating whether the other participant is (i) just a neighbor, (ii) a friend, (iii) a close family member, or (iv) another family member. In phase 2, I expanded this set to include the following additional questions: (iii) How long have you known [NAME]? (Options: Less than 6 months, 6 months to 1 year, 1-5 years, 5+ years); (iv) In general, how often do you talk to [NAME]? (Options: Never, A few times per year, A few times per month, A few times per week, Most days, Every day); (v) How

often do you ask [NAME] for advice? (Same options as iv); (vi) How often do you ask [NAME] for recommendations of items to buy? (Same options as iv); (vii) How frequently do you tell secrets to [NAME]? (Same options as iv). I create an index of the perceived strength of the relationship with another group participant. I use a factor analysis to generate loadings for the set of variables that includes the four dummy variables created by question 1, and the questions 2-7. I retain all measures that have a loading with an absolute value greater than 0.3. I create an index using a weighted sum of all measures where the weights are proportional to the estimated loadings. In cases where some data is missing (for example, phase 1 participants for whom we do not elicit questions 3-7), only the data that is present is used to calculate the weighted sum.

G.7 Private grocery pick up choices

Participants were told that they had been entered into a lucky draw to win a Rs. 5000 gift voucher which could be used to buy grocery items. The winner would have to organize getting the items by calling the worker they selected, telling the worker which items they wanted, and meeting the worker at our office to pick up the items.⁵² In this round, participants saw 4 pairs of options for who they could pick up the items from, and were told that if they won the lottery we would randomly select one of their choices to organize the pickup with. 2 of the 4 pairs included a transgender worker.

The enumerator giving the interview did not know what responses were given. We did not ask the respondent for their choice verbally, as in the main hiring rounds. Instead, we gave the tablet directly to the respondent, and they clicked their preferred answer. Upon clicking, the tablet would automatically skip to the next question and not reveal again the answer chosen before, making it impossible for the enumerator to know what was selected. We truthfully told respondents that enumerators wouldn't know what was selected, making the answers anonymous.⁵³ The anonymity of their answers was well understood by the participants: only 0.9% said that their neighbors would know which options they picked, and only 1.1% said that the surveyor would know.

G.8 Persuasiveness

In phase 2 of data collection, we elicited a set of questions designed to measure how persuasive an individual was likely to be in a group discussion. For each question, the participant was asked to rate out of 10 how they scored on a measure of a personality trait. 5 of the traits measured are associated with extraversion and leadership, while 2 were associated with introversion. The questions were: (i) Out of 10, how confident is [NAME]?; (ii) Out of 10, how quiet is [NAME]? (reverse coded); (iii) Out of 10, how like a leader is [NAME]?; (iv) Out of 10, how shy is [NAME]? (reverse coded); (v) Out of 10, how talkative is [NAME]?; (vi) Out of 10, how admirable is [NAME]?; (vii) Out of 10, how inspiring is [NAME]?. These questions

⁵²In order to ensure that participants anticipated some extended face-to-face contact with the worker, they were also told that they had to have a 15-minute conversation with the worker to give feedback on the process.

⁵³Although participants still presumably realized that their data could be used for research purposes, this elicitation nevertheless plausibly reduces the impact of social image concerns on their behavior because the salient social judge, the enumerator, would not know how they had answered.

were selected from a broader set of questions by selecting the subset of questions that loaded onto the first factor in an exploratory factor analysis of pilot data. I combine the questions into a persuasiveness index by correcting for acquiescence bias, using a factor analysis with one factor to generate factor loadings for each of the 7 measures, and retain all measures to create an index using a weighted sum of all measures, where the weights are proportional to the estimated loadings. Each participant is rated by both their neighbors. The correlation between the two ratings for each person is positive and significant (Pearson's correlation of 0.23, p < 0.001), even when controlling for rater fixed effects (Pearson's correlation of 0.16, p < 0.001). This suggests that the rating detects a meaningful characteristic of the participant.

G.9 LASSO controls

Following Belloni et al. (2014), I use double LASSO to select controls in the main results. The full set of possible controls that were selected from were:

(1) Female (=1); (2) Speaks English (=1); (3) Reads English (=1); (4) Hindu (=1); (5) Bachelor's degree (=1); (6) Married (=1); (7) Employed (=1); (8) Landlord (=1); (9) Num. children; (10) Employer (=1); (11) Household size; (12) Monthly household food expenditure per capita (Rs.); (13) Num. family members in group-of-3; (14) Num. neighbours in group-of-3; (15) Num. friends in group-of-3; (16) Taken part in market research survey (=1); (17) Has received free item as promotion (=1); (18) Someone in household ordered taxi with app (=1); (19) Someone in household ordered food with app (=1); (20) Someone in household ordered other items with app (=1); (21) Self-reported WTP for delivery; (22) Respondent would normally be household member who receives delivery (=1); (23) Relative number of items offered by worker; (24) Relative reliability score; (25) Reliability score is shown (=1); (26) Reliability score of the benchmark worker.

In addition, in interaction specifications where the main treatment was identified by the interaction *Worker is trans* × *Treatment*, I also include the controls interacted with *Worker is trans* as possible controls. I also calculate the mean of each control variable for the two other people in a participant's group-of-3, and include that mean as a possible control. When there are multiple treatment arms in one specification (e.g. for the phase 2 discussion-arm treatment arms), I include the union of the controls selected by a double LASSO using each of the treatment dummies. I indicate which controls were selected for Table 1 and 2 by the LASSO selection process in Table G1.

Table G1: LASSO controls used in Table 1 and Table 2

| | | Effect of 3-person discussion (Table 1) | | Effect of rights videos (Table 2) | |
|---|-----|---|-----|--------------------------------------|--|
| Variable | (2) | (3) | (2) | (3) | |
| Female (=1) | Х | | Х | Х | |
| Group-level control: Bachelor's degree (=1) | | | X | X | |
| Group-level control: Employed (=1) | | | X | | |
| Group-level control: Employer (=1) | X | X | | | |
| Group-level control: Has received free item as promotion (=1) | | | X | | |
| Group-level control: Landlord (=1) | X | | X | | |
| Group-level control: Married (=1) | | | X | | |
| Group-level control: Monthly household food expenditure per capita (Rs.) | | | X | | |
| Group-level control: Num. children | | | X | | |
| Group-level control: Relative number of items offered by worker | X | | | X | |
| Group-level control: Reliability score of the benchmark worker | | | X | | |
| Group-level control: Respondent would normally be household member who receives delivery (=1) | | | X | | |
| Group-level control: Self-reported WTP for delivery | X | | X | X | |
| Group-level control: Someone in household ordered food with app (=1) | X | | X | X | |
| Group-level control: Someone in household ordered other items with app (=1) | | | X | | |
| Group-level control: Taken part in market research survey (=1) | X | | | | |
| Married (=1) | X | | X | | |
| Relative number of items offered by worker | X | X | X | X | |
| Relative reliability score | X | | X | | |
| Worker is trans x Female (=1) | | | X | | |
| Worker is trans x Hindu (=1) | | | X | | |
| Worker is trans x Household size | X | | X | | |
| Worker is trans x Married (=1) | | | X | | |
| Worker is trans x Monthly household food expenditure per capita (Rs.) | X | | X | | |
| Worker is trans x Reads English (=1) | | | X | | |
| Worker is trans x Self-reported WTP for delivery | X | | | | |
| Worker is trans x Someone in household ordered other items with app (=1) | | | X | | |

Group-level control is the mean value of the variable for the other two people in a participant's group. (2) and (3) indicate the column numbers from Table 1 and Table 2 in the main text.